






TELECARD LIMITED



Our Vision

'To be the quality telecommunications service provider of choice using sound business practices while enhancing the quality of life of the community and providing a strong return for our stakeholders'




Our goal is to be the leading telecommunication service provider in the market and to make Telecard a name, which inspires pride and confidence. We will achieve our goal by:

- Making this company a customer driven organization providing quality telecommunication products and services which meet and exceed customer expectations.
- Valuing our employees and providing a satisfying, challenging and rewarding work environment.
- Maintaining mutually beneficial relations with our business partners.
- We instill pride of ownership and we are a financially rewarding investment for stakeholders.
- We are an exemplary corporate citizen which adds value to the community.





To leverage our strong position in Pakistan's telecommunication sector and to be the first choice of the people.



Relationships

within Reach

At Telecard, life revolves around a single goal, to bring people closer. We believe communication is the expression of life and we work endlessly to make it possible.

Telecard began its journey from a convenience-driven concept of the country's first ever payphone operation. Over the years, through a synergy of a dedicated team, cutting edge technologies and uncompromised values, it has become an important part of every other Pakistani individual. Our products and services are entirely about providing effective communication with better connectivity whether it is voice or data.

Today, Telecard is a name that has become synonymous with a complete communication solution provider. We believe in eradicating hurdles to convenient communication, every step of the way. We envision a fast-paced, growing and a much more integrated society. We aim to strengthen our ties and create a world where distance has no meaning.




Growth Drivers

Strategic Direction

Our focus is to maintain our credibility through performance and reinforcing trust through consistency and strong business acumen. Telecard Limited aims to sustain its leadership position in the industry and become a dominant player in the telecom sector.

"First to Market"

We drive ourselves to deliver exciting opportunities by vigorously pursuing timelines that ensures our position as the "first to market" operator in almost all sectors of the telecom industry. We are constantly driven to create value for our services through operational excellence, cost effectiveness, capital discipline and personal accountability.



Growth Drivers

Competitive Edge

We have built our infrastructure to maintain a competitive edge over our competitors. We function as a synergized force with talented and skilled individuals, our focus being on technology and innovation to meet customer expectations. The Telecard product offerings, along with the nationwide reach and differentiated solutions to suit the customer needs are the key ingredients to enable us to sustain this competitive edge.

Value Growth

For years, Telecard's Wireless Local Loop Service has been the highlight of the telecom industry. It has helped prosper thousands of lives across the nation through provision of shared community phones in far off places. It has instilled a confidence in us that has helped us produce more and better over the years, helping us keep our long range commitments in line with our objectives and has always contributed towards sustainable development at the grass roots level.



Growth Drivers

Our Strategy in Action

We believe in constantly adding value to our dynamic portfolio. Telecard has launched a nationwide Wireless Local Loop Service based upon CDMA2000 1x technology that provide a unique combination of voice and data/internet for the first time in Pakistan.

We have partnered with a diverse set of organizations throughout the world to facilitate our Long Distance and International Calling Service. These partners include major international and regional carriers of repute.

Futuristic Approach

As part of our strategy for sustained growth, we believe in increased investment on training and development, human resource management as well as market research to keep ourselves abreast of the latest technologies and its applications. We envision ourselves as the leading Telecom Service Provider of choice and be a necessary element of every individual, household, and enterprise.

Contents

Company Information

Board of Directors Mr. Sultan-ul-Arfeen (Chairman)

Mr. Aamir Niazi Mr. Shahid Firoz

Syed Nizam Ahmed Shah

Mr. Imran Malik Mr. Hissan-ul-Arfeen Mr. Peregrine Moncreiffe

Board Audit Committee Mr. Sultan-ul-Arfeen (Chairman)

Syed Nizam Ahmed Shah

Mr. Imran Malik

External Auditors Ernst & Young Ford Rhodes Sidat Hyder

Chartered Accountants

Chief Executive Officer Mr. Aamir Niazi

Legal Advisor Mohsin Tayebaly & Co.

Chief Financial Officer Mr. Farhan Mithani

Company Secretary Mr. Waseem Ahmad

Banks Standard Chartered Bank (Pakistan) Ltd.

Faysal Bank Ltd.

National Bank of Pakistan

Habib Bank Ltd.

Pak Oman Investment Company Ltd.

Orix Investment Bank Ltd.

Silk Bank Ltd.

Registrar and Share Transfer Office Gangjees Registrar Services (Pvt.) Ltd.

516, Clifton Centre Khayaban-e-Roomi, Kehkashan, Block 5, Clifton Karachi

Registered Office 3rd Floor, 75 East, Blue Area,

Fazal-ul-Haq Road, Islamabad

Pakistan

Corporate Office 7th Floor, World Trade Center,

10-Khayaban-e-Roomi, Clifton, Karachi Pakistan

Notice of Annual General Meeting

Notice is hereby given that the 16th Annual General Meeting of the Company will be held on Saturday 31 October 2009 at 1100 hours 3rd Floor 75 East Blue Area, Fazal-ul-Haq Road Islamabad to transact the following business.

Ordinary Business

- I. To confirm the minutes of last Extra Ordinary General Meeting held on 29 June 2009.
- 2. Receive, consider and adopt the Audited Accounts of the Company for the year ended 30 June 2009 together with the Directors' and Auditors' report thereon.
- 3. Appoint Auditors of the Company and fix their remuneration. Present Auditors M/s Ford Rhodes Sidat Hyder & Company Chartered Accountants are retiring and being eligible offers themselves for reappointment.
- 4. To transact any other business with the permission of the Chair.

Waseem Ahmad

Company Secretary Islamabad

October 09, 2009

Notes

- The members Register will remain closed from 25 October 2009 to 31 October 2009 (both days inclusive).
 Transfers received in order by Shares Registrar, Gangjees Registrar Services (Pvt.) Limited, 516 Clifton Center, Khayaban-e- Roomi Kehkashan, Block-5, Clifton, Karachi by the close of business on October 24, 2009 will be considered in time for attending the meeting.
- A member of the Company entitled to attend and vote may appoint a proxy to attend and vote instead of him
 / her. Proxies in-order must be received, during business hours, at the Registered Office of the Company not
 less than 48 hours before the time of holding Annual General Meeting.
- 3. Shareholders whose shares are deposited with Central Depository Company (CDC) are requested to bring their Computerized National Identity Card (CNIC) along with their CDC Account Number for verification. In case of corporate entity, the Board of Directors' resolution / power of attorney with specimen signatures of the nominee shall be produced (unless it has been provided earlier) at the time of the meeting.
- 4. For attending the meeting and appointing proxies CDC account holders will further have to follow the guidelines as laid down in Circular 01 dated 26 January, 2000 issued by the SECP.
- 5. Shareholders are requested to notify the Registrar as aforesaid of any change in their address.

The Directors of Telecard Limited are pleased to present the Annual Report and the audited financial statements of the Company for the year ended 30 June 2009.

Review of Current Operations

During the financial year under review, the country continued to face serious economic, political and security challenges. Pakistan's economy grew by only two percent in 2008-09 compared to the objective of 4.5 percent. This was a considerable setback after so many years of increasing growth rates close to seven percent per annum.

Almost all sectors performed poorly, contributing to these results. The telecommunications market sector was no exception - the Foreign Direct Investment (FDI) and revenue growth during the year under review was well below 2008.

Notwithstanding the above, the financial conditions of your Company have started to improve measurably, as evidenced by a marked improvement in sales revenues and margins for the full year. This is a direct result of management's successful planning and execution of strategic and operating initiatives.

Net revenues improved to Rs. 3.7 billion in 2009 compared to Rs. 1.9 billion in 2008, an enhancement of ninety five percent. Further, gross profit of Rs. 1.18 billion in 2009 was a marked improvement compared to a gross loss of Rs. 285 million in 2008. EBITDA improved to forty one percent compared to twenty percent last year.

Continuing with financial results, net profit after tax of eight percent in 2009 compared to a net loss of twenty six percent in the previous year was a significant milestone. Earnings per share of Re. 0.15 in 2009 compared favorably to loss per share of Rs. 1.69 in 2008.

Cash generated from operations was Rs. 1.4 billion in 2009, compared to negative cash flows of Rs. 206 million in 2008. Both, the current and gearing ratios improved considerably during the period under review.

Network operations strengthened its activities with additional number of base stations in metropolitan markets for enhancing coverage and service quality. Technology has focused on network optimization, operational cost and other quality of service priorities.

The strategy to be significantly present in the broadband market segment remains on-course. There is solid progress in the business area.

Corporate Strategy & Future Outlook

The consumer segment will continue experiencing competitive pressures and lower industry growth. However, your Company is confident that it can face these challenging times by leveraging its ability to reduce the total cost structure, enhance the quality of service through reduction in network downtime, and deploy resources in high revenue generation markets.

Further, implementation of a new marketing and distribution strategy is well on its way. This will improve brand identity and successfully deliver the unique value proposition to its customers.

The Payphone segment will experience consolidation. These initiatives will in-turn enhance the Company's ability to come close to the B2B customers, revitalizing this segment.

SCO CDMA will continue to build on the SCO community network, repositioning more Base Stations, to enhance quality of service in higher revenue generating markets.

The international business will continue to grow as the Company broadens its strategic partnership base. The last two years of consecutive profitable growth augurs well for its future prospects.

Term Finance Certificates

The Company remains on course while discharging its liability towards TFC holders. Two payments were made during 2008-09. This included disbursements on 27 November 2008 and 27 May 2009, amounting to Rs. 245 million and Rs. 394 million respectively. This has helped the Company in reducing its debt burden, enabling management to focus on operating and strategic imperatives.

Subsidiary Company

Supernet, a wholly owned subsidiary of Telecard Limited, continued to deliver solid performance during 2009. The overall results of the Company were not impacted adversely by the serious economic conditions. It maintained healthy revenues, resulting in sound operating profit and net income. The Company was managed well such that the administrative expenses were reduced, enabling it to maintain the Profit after Tax at the level of the previous year.

Supernet provided services to major corporations and telecom operators in the country, and successfully implemented yet another large GSM backhaul network for a leading GSM service provider. The Company also diversified in terms of its customers to other verticals, and has achieved success in supporting International donor agencies. Repeat orders from all its major customers were received during 2009. It also won a large tender for an E-learning project based on IP Broadband VSAT services for the Allama Iqbal Open University.

Supernet entered into a sales and distribution agreement with a WiMax based service provider to sell broadband services in the corporate sector. Based on this agreement, the Company launched its SuperBroadband® service in June 2009. This service will substantially increase the customer base of Supernet in Karachi. SuperDirect®, a third generation VSAT service, registered steady growth and is now supporting a large number of networks including UN organizations working in the far flung areas of the country.

Supernet also signed a major contract with a global Telecom Operator to provide nationwide connectivity to a multinational oil and gas company in Pakistan. It is in the process of deploying a state of the art MPLS nationwide network, which will be completed by the end of 2009.

The performance of the Company reinforces the investment and strategic vision of the organization. It is reasonable to expect solid business results in the coming years.

Transfer Pricing

The Company has fully complied with the best practices on transfer pricing as contained in the listing regulations of the Stock exchange.

Directors Declaration on Corporate and Financial Reporting Framework

The Directors confirm compliance with the corporate and financial framework of the Code of Corporate Governance for the following:

- i) The financial statements prepared by the management of Telecard Limited presents fairly its state of affairs, the result of its operations, cash flows and changes in equity.
- ii) Proper books of accounts of Telecard Limited have been maintained.
- iii) Appropriate accounting policies have been consistently applied in preparation of financial statements and accounting estimates are based on reasonable and prudent judgment.

- iv) International Accounting Standards, as applicable in Pakistan, have been followed in preparation of financial statements.
- v) The system of internal control is sound in design and has been effectively implemented and monitored.
- vi) There is no doubt at all upon Telecard's ability to continue as a going concern.
- vii) There has been no material departure from the best practices of Corporate Governance as detailed in the listing regulations.

Other Information

- i) Key operating and financial data for the last six years in summarized for is given on page 16.
- ii) There are no statutory payments on account of taxes, duties, levies and charges, which are outstanding and have not been disclosed in the Financial Statements.

During the year, four (4) Boards of Directors meetings were held and attended as follows:

Name of Directors	No. of Meetings Attended
Sultan-ul-Arfeen	4
Shahid Firoz	4
Javaid Firoz	3
Aamir Niazi	4
Syed Nizam Shah	2
Imran Malik	4
Dr. Lee G Lam	-
Peregrine Moncreiffe	-

Consolidated Financial Statements

Consolidated Financial Statements of the Company as on 30 June 2009 are annexed.

Auditors Observations

- 1. In respect of paragraph (a) of the auditors observation, your Company's management contends that the spectrum (Frequencies) acquired from PTA is fundamentally in sum of parts having a life of 20 consecutive years. Each year's license becoming operational only in its year of intended use. The Company has acquired specific borrowings for the acquisition of the spectrum. It contends that while the frequencies in question may become operational. However, the respective tranche of the license becomes operational only in the year of intended use. Therefore, the remaining cost of the spectrum qualifies for capitalization of borrowing cost.
- 2. The auditors have expressed a different view in respect of revaluation of one of the frequencies (Spectrum) held by the Company. However, the directors maintain that it is a prudent, conservative and ethically correct decision to revalue in the manner the Company has chosen to do so. The directors further maintain that not pronouncing the revised value, which materially reflects valid and subsisting offers received by the Company from considerable buyers, may amount to understating the value of the Company.

Moreover, the Company's decision not to accept offers from buyers at the revalued prices has been vindicated by two major factors. First, the value of the spectrum is indeed even higher. Second, the Company has chosen the option by not selling the Spectrum. Considerable economic benefits through prepayments of income streams accruing to the Company on an on-going basis.

3. In terms of classifying this amount as a Long Term Liability, the Company, alongwith the WLL industry, is negotiating with the Authority, so as to bring the settlement terms for this liability in line with the principles adopted for fees payable by Country Mobile Operators. Therefore, in view of this, it is reasonable to classify this liability as non-current.

Auditors

The present auditors, Ernst & Young Ford Rhodes Sidat Hyder, retire and being eligible, offer themselves for reappointment.

Dividends

Due to the cumulative loss, the directors have not recommended a dividend.

Pattern of Shareholding

The pattern of shareholding as on 30 June 2009 is annexed to this report.

Staff

We would like to put on record the appreciation for all staff whose dedication and commitment continue to be real assets for your Company. We sincerely thank them for their untiring efforts throughout the year, and value their association.

General

The Company appreciates and acknowledges MoIT, PTA, PTCL, other operators and suppliers for the collaboration extended by them in all areas. This acknowledgement includes the financial institutions, banks and leasing companies, who have consistently reposed confidence in your Company and its management.

On behalf of the Board

Sultan-ul-Arfeen Chairman October 09, 2009

Six Years Financial Summary

Financial Analysis

	June 2009 Rupees	June 2008 Rupees	June 2007 Rupees	June 2006 Rupees	June 2005 Rupees	June 2004 Rupees
REVENUE-Net	3,791,473	1,904,313	2,147,662	2,560,424	2,416,304	1,649,193
Direct Costs	(2,610,072)	(2,189,052)	(2,141,036)	(1,938,960)	(1,585,894)	(1,237,440)
Gross Profit / (Loss)	1,181,401	(284,739)	6,626	621,464	830,410	411,753
Distribution costs and administrative expenses	(622,782)	(599,979)	(565,822)	(510,378)	(446,658)	(211,172)
Gain arising from present value adjustment	- (2.2 1.2)	426,196	-	-	-	-
Other operating expenses	(39,748)	(63,443)	420.277	215.012	160.010	26.626
Other operating income	<u>69,992</u> (592,538)	88,687 (148,539)	<u>439,377</u> (126,445)	<u>215,013</u> (295,365)	(286,639)	<u>26,626</u> (184,546)
	·				, , ,	
Operating Profit / (Loss)	588,863	(433,278)	(119,819)	326,099	543,771	227,207
Financial charges	(494,135)	(460,618)	(412,482)	(419,388)	(111,673)	(46,482)
Net Profit / (Loss) before taxation	94,728	(893,896)	(532,301)	(93,289)	432,098	180,725
Taxation	(50,660)	387,736	140,357	38,958	187,758	56,376
Profit / (Loss) after taxation	44,068	(506,160)	(391,944)	(54,331)	244,340	124,349
Transfer from surplus on revaluation of						
intangible assets-net of tax	58,005					
Accumulated (Loss) / Profit b/f	(263,254)	242,906	634,850	689,181	444,841_	320,492
Accumulated (Loss) / Profit c/f	(161,181)	(263,254)	242,906	634,850	689,181	444,841
EPS / (Loss) per Share (Rupees)	0.15	(1.69)	(1.31)	(0.18)	1.13	1.27
Li o / (Loss) per siture (Nupees)		(1.03)	(1.51)	(0.10)	1.13	1.2/

Statement of Compliance with the Code of Corporate Governance

This statement is being presented to comply with the Code of Corporate Governance contained in the listing regulations of Karachi and Islamabad Stock Exchanges for the purpose of establishing a framework of good governance, whereby a listed company is managed in compliance with the best practices of corporate governance.

The Company has applied the principles contained in the Code in the following manner:

- 1. The Company encourages representation of independent non-executive directors on its Board. At present the board includes six independent non-executives directors including one foreign national.
- 2. The directors have confirmed that none of them is serving as a director in more than ten listed companies, including this Company.
- All the resident directors of the Company are registered as taxpayers and none of them has defaulted in payment
 of any loan to banking company, a DFI or an NBFI or, being a member of stock exchange, has been declared as
 defaulter by that stock exchange.
- 4. During the year, the election for the re-appointment of directors were held and consequently, following persons have been emerged as elected directors of the Company for a term of three years, commencing 29 June 2009:
- 1. Mr. Sultan-ul-Arfeen
- 2. Mr. Aamir Niazi
- 3. Mr. Shahid Firoz
- 4. Syed Nizam Ahmed Shah
- Mr. Imran Malik
- 6. Mr. Hissan-ul-Arfeen
- 7. Mr. Peregrine Moncreiffe
- 5. The Company has prepared a 'Statement of Ethics and Business Practices', which has been signed by the directors and employees of the Company.
- 6. The Board has developed a vision/mission statement, overall corporate strategy and significant policies of the Company. A complete record of particulars of significant policies along with the dates on which they were approved or amended has been maintained.
- 7. All the powers of the Board have been duly exercised and decisions on material transactions, including appointment and determination of remuneration and terms and conditions of employment of the CEO and other executive directors have been taken by the Board.
- 8. The meetings of the Board were presided over by the Chairman and the Board met at least once in every quarter. Written notices of the Board meetings, along with agenda and working papers, were circulated at least seven days before the meetings. The minutes of the meetings were appropriately recorded and circulated.

Statement of Compliance with the Code of Corporate Governance

- 9. The Board had previously arranged an orientation course for its members to apprise them of their duties and responsibilities.
- 10. The Board has approved appointment of Chief Financial Officer, Company Secretary and Head of Internal Audit, including their remuneration and terms and conditions of employment, as determined by the CEO.
- 11. The directors' report for the year has been prepared in compliance with requirements of the Code and fully describes the salient matters required to be disclosed.
- 12. The financial statements of the Company were duly endorsed by CEO and CFO before approval of the Board.
- 13. In pursuance of circular KSE/N-269 dated 19 January 2009 notified by the KSE all the arms length transactions were placed before the Audit committee and the Board for their approval in the meetings of the Board and Audit Committee held during the year.
- 14. The directors, CEO and executives do not hold an interest in the shares of the Company other than that disclosed in the pattern of shareholding.
- 15. The Company has complied with all the corporate and financial reporting requirements of the Code.
- 16. The Board has formed an audit committee. It comprises three Members, all three are non-executive directors.
- 17. The meetings of the audit committees were held at least once in quarter prior to approval of interim and final results of the Company and as required by the Code. The terms of reference of the committee have been formed and advised to the committee for compliance.
- 18. The Board has set-up an effective internal audit function.
- 19. The statutory auditors of the Company have confirmed that they have been given a satisfactory rating under the quality control review programme of the Institute of Chartered Accountants of Pakistan, that they or any of the partners of the firm, their spouses and minor children do not hold shares of the Company and that the firm and all its partners are in compliance with International Federation of Accountants (IFAC) guidelines on code of ethics as adopted by the Institute of Chartered Accountants of Pakistan.
- 20. The statutory auditors or the persons associated with them have not been appointed to provide other services except in accordance with the listing regulations and the auditors have confirmed that they have observed IFAC guidelines in this regard.
- 21. We confirm that all other material principles contained in the Code have been complied with.

Aamir NiaziChief Executive Officer

October 09, 2009

TELECARD ANNUAL REPORT 2009

REVIEW REPORT TO THE MEMBERS ON STATEMENT OF COMPLIANCE WITH BEST PRACTICES OF CODE OF CORPORATE GOVERNANCE

ERNST & YOUNG

Ernst & Young Ford Rhodes Sidat Hyder Chartered Accountants

Progressive Plaza, Beaumont Road P.O. Box 15541, Karachi 75530, Pakistan

Tel: +9221 3565 0007 Fax: +9221 3568 1965 www.ey.com

We have reviewed the Statement of Compliance with the best practices contained in the Code of Corporate Governance prepared by the Board of Directors of Telecard Limited to comply with the Listing Regulation No. 37 (Chapter XI) of Karachi Stock Exchange where the Company is listed.

The responsibility for compliance with the Code of Corporate Governance is that of the Board of Directors of the Company. Our responsibility is to review, to the extent where such compliance can be objectively verified, whether the Statement of Compliance reflects the status of the Company's compliance with the provisions of the Code of Corporate Governance and report if it does not. A review is limited primarily to inquiries of the Company personnel and review of various documents prepared by the Company to comply with the Code.

As part of our audit of financial statements we are required to obtain an understanding of the accounting and internal control systems sufficient to plan the audit and develop an effective audit approach. We have not carried out any special review of the internal control system to enable us to express an opinion as to whether the Board's statement on internal control covers all controls and the effectiveness of such internal controls.

Further, Sub- Regulation (xiii) of Listing Regulations 37 notified by The Karachi Stock Exchange (Guarantee) Limited vide circular KSE/N-269 dated January 19, 2009 requires the company to place before the board of directors for their consideration and approval related party transactions distinguishing between transactions carried out on terms equivalent to those that prevail in arm's length transactions and transactions which are not executed at arm's length price recording proper justification for using such alternate pricing mechanism. Further, all such transactions are also required to be separately placed before the audit committee. We are only required and have ensured compliance of requirement to the extent of approval of related party transactions by the board of directors and placement of such transactions before the audit committee. We have not carried out any procedures to determine whether the related party transactions were undertaken at arm's price or not.

Based on our review, nothing has come to our attention which causes us to believe that the Statement of Compliance does not appropriately reflect the Company's compliance, in all material respects, with the best practices contained in the Code of Corporate Governance for the year ended 30 June 2009.

Chartered Accountants

Audit Engagement Partner's Name: Pervez Muslim

Date: October 09, 2009

Place: Karachi

Auditor's Report to the Members



■ Ernst & Young Ford Rhodes Sidat Hyder Chartered Accountants

Progressive Plaza, Beaumont Road P.O. Box 15541, Karachi 75530, Pakistan Tel: +9221 3565 0007

Fax: +9221 3568 1965 www.ey.com

We have audited the annexed balance sheet of **Telecard Limited (the Company)** as at **30 June 2009** and the related profit and loss account, cash flow statement and statement of changes in equity together with the notes forming part thereof, for the year then ended and we state that, we have obtained all the information and explanations which, to the best of our knowledge and belief, were necessary for the purposes of our audit.

It is the responsibility of the Company's management to establish and maintain a system of internal control, and prepare and present the above said statements in conformity with the approved accounting standards and the requirements of the Companies Ordinance, 1984. Our responsibility is to express an opinion on these statements based on our audit.

We conducted our audit in accordance with the auditing standards as applicable in Pakistan. These standards require that we plan and perform the audit to obtain reasonable assurance about whether the above said statements are free of any material misstatement. An audit includes examining, on a test basis, evidence supporting the amounts and disclosures in the above said statements. An audit also includes assessing the accounting policies and significant estimates made by management, as well as, evaluating the overall presentation of the above said statements. We believe that our audit provides a reasonable basis for our opinion and, after due verification, we report that:

- (a) as disclosed in note 6 to the accompanying financial statements, intangible assets include a sum of Rs.86.585 million on account of borrowing costs capitalized by the Company during the year. In accordance with International Accounting Standard (IAS) 23 "Borrowing Costs", only those borrowing costs which are directly attributable to the acquisition, construction or production of a qualifying asset are eligible for capitalization. However, the said sum relates to those frequencies which have become operational in previous years and, as such, do not qualify for capitalization under the said IAS.
 - Has such borrowings costs not been capitalised as aforesaid, profit before taxation for the current year and intangible assets would have been lower by Rs.81.173 (net of amortisation of Rs.5.412) million each;
- (b) as disclosed in note 6.2 to the accompanying financial statements, the Company revalued one of the frequencies of Wireless Local Loop licenses (intangible asset) on 30 June 2008. However, the said value has not been determined with reference to an "active market", as defined in IAS-38 "Intangible assets" and, as the said IAS require, under such circumstances, the asset in question should have been carried at its cost less any accumulated amortization and impairment losses.
 - Had the Company not revalued the above referred frequency, carrying value of intangible assets, surplus on revaluation of intangible assets, and deferred tax would have been lower by Rs.1,338.565 million, Rs.870.067 million and Rs.468.498 million, respectively.
- (c) as disclosed in note 28.1, amount due to Pakistan Telecommunication Authority (PTA) of Rs.1,585.500 million at the end of the current year, in respect of licence and related frequencies acquired by the Company, is due by March 2010, after a moratorium of four years granted by the PTA to the Wireless Local Loop Operators in April 2006. The said sum is shown in the accompanying financial statements as a non-current liability for the reasons disclosed by the management in the above referred note, as opposed to reflecting the same as a current liability in accordance with the aforesaid letter of the PTA.
 - Had the Company disclosed the above liability under current liabilities, the same would have increased by Rs.1,585.500 million whereas non-current liabilities would have decreased by the same sum, with no effect on net profit for the year;
- (d) in our opinion, proper books of account have been kept by the Company as required by the Companies Ordinance, 1984:
- (e) in our opinion:
 - (i) the balance sheet and profit and loss account together with the notes thereon have been drawn up in conformity with the Companies Ordinance, 1984, and are in agreement with the books of account and are further in accordance with accounting policies consistently applied;

TELECARD ANNUAL REPORT 2009

Auditor's Report to the Members



Ernst & Young Ford Rhodes Sidat Hyder Chartered Accountants

Progressive Plaza, Beaumont Road P.O. Box 15541, Karachi 75530, Pakistan Tel: +9221 3565 0007

Fax: +9221 3568 1965 www.ey.com

(ii) the expenditure incurred during the year was for the purpose of the Company's business; and

- (iii) the business conducted, investments made and the expenditure incurred during the year were in accordance with the objects of the Company;
- (f) except for the effects on the financial statements of the matters referred to in paragraphs (a) to (c) above, in our opinion and to the best of our information and according to the explanations given to us the balance sheet, profit and loss account, cash flow statement and statement of changes in equity together with the notes forming part thereof conform with approved accounting standards as applicable in Pakistan, and, give the information required by the Companies Ordinance, 1984, in the manner so required and respectively give a true and fair view of the state of the Company's affairs as at 30 June 2009 and of the profit, its cash flows and changes in equity for the year then ended;
- (g) in our opinion, Zakat deductible at source under the Zakat and Ushr Ordinance, 1980 (XVIII of 1980), was deducted by the Company and deposited in the Central Zakat Fund established under Section 7 of that Ordinance; and

without qualifying our opinion, we draw attention to the:

- i) contents of notes 14.2(a) and 14.3 to the accompanying financial statements in respect of the lawsuit filed by the Company during the year ended 30 June 2000 in the High Court of Sindh (the Court) with regard to the recovery of Karachi Relief Rebate, Interconnect discount and other related amounts from Pakistan Telecommunication Company Limited (PTCL). On an application filed by the Company, the Court passed an interim order in favour of the Company and appointed a firm of Chartered Accountants to determine the actual amount due from the PTCL in this regard. The said firm submitted its report to the Court during the year ended 30 June 2002, containing various amounts determined under various alternatives, for the period commencing January 1997 to August 2001. Accordingly, pending a final decision by the Court in this matter, no provision for any amount that may not be recoverable has been made in the accompanying financial statements;
- ii) contents of note 14.2(b) to the accompanying financial statements with regard to a lawsuit filed by the PTCL against the Company during the year ended 30 June 2002. Pending a decision of the Court in this respect, the Company has not made any provision for the amount claimed by the PTCL in the accompanying financial statements:
- iii) contents of note 14.4 to the accompanying financial statements in respect of the PTA's claim for Access Promotion Contribution for Universal Service Fund of Rs.769.506 million, out of which the Company paid a sum of Rs.181.636 million to the PTA during the current year under protest. The Islamabad High Court, however, decided the case in favour of the PTA during the current year. As a result, the Company has filed an appeal in the Supreme Court of Pakistan, and, hence, pending a final decision in this matter, no adjustment has been made to the above referred sum of Rs.181.636 million shown by the Company under other receivables (note 14.4) nor any provision has been made for the remaining sum of Rs. 587.870 in the accompany financial statements;
- iv) contingencies disclosed in notes 33.1 to 33.7 to the accompanying financial statements, the ultimate outcome of which cannot presently be determined and, hence, pending the resolution thereof, no provision has been made for the same in the accompanying financial statements; and
- v) contents of note 13.1 to the accompanying financial statements in respect of additional mark-up claimed by the Company from a commercial bank which has been accrued by the Company in the accompanying financial statements.

Chartered Accountants

Audit Engagement Partner's Name: Pervez Muslim

Date: October 09, 2009

Place: Karachi

Balance Sheet

As At June 30, 2009

	Note	June 30, 2009 (Rupees	June 30, 2008 in '000)
ASSETS		(Hapoos	000,
NON-CURRENT ASSETS Fixed assets Property, plant and equipment	5	3,179,332	3,824,829
Intangible assets	6	4,378,840 7,558,172	4,584,169 8,408,998
Long-term investment Long-term loans Long-term deposits	7 8 9	340,537 192 50,664	340,537 213 59,015
CURRENT ASSETS	,	7,949,565	8,808,763
Stock-in-trade Trade debts Loans and advances Deposits and prepayment Accrued mark-up Other receivables Taxation – net Short-term investment Cash and bank balances	10 11 12 13 14 15 16	8,857 337,119 40,481 43,630 100,182 976,180 184,828 68,740 9,587	10,220 327,456 121,894 46,051 73,642 731,134 170,358 69,185 35,436
		1,769,604	1,585,376
TOTAL ASSETS		9,719,169	10,394,139
EQUITY AND LIABILITIES			
SHARE CAPITAL AND RESERVES Share capital Authorised 400,000,000 (2008: 400,000,000) Ordinary shares			
of Rs.10 each		4,000,000	4,000,000
Issued, subscribed and paid-up	18	3,000,000	3,000,000
Accumulated loss		<u>(161,181)</u> 2,838,819	<u>(263,254)</u> 2,736,746
SURPLUS ON REVALUATION OF INTANGIBLE ASSETS – net of tax	19	870,067	928,072
NON-CURRENT LIABILITIES Long-term loans Redeemable capital	20 21	499,500 600,000	786,243 1,128,960
Liabilities against assets subject to finance leases Advance from a Contractor Long-term deposits Deferred liabilities Due to employees Deferred taxation Due to Pakistan Telecommunication Authority	22 23 24 25 26 27 28	1,868 276,874 66,137 23,283 35,649 223,106 1,428,378	23,139 618,503 78,003 22,008 49,309 172,446 1,286,827
CURRENT LIABILITIES Trade and other payables	29	3,154,795 1,310,521	4,165,438
Accrued interest / mark-up Short-term borrowings Short-term running finances Current maturities of long-term liabilities	30 31 32	106,290 - 392,691 1,045,986	136,646 64,289 274,228 891,718
CONTINGENCIES AND COMMITMENTS	33	2,855,488	2,563,883
TOTAL EQUITY AND LIABILITIES		9,719,169	10,394,139
The annexed notes from 1 to 49 form an integral part of these financial statement of the financial sta	tements.	j,, /	
Chief Executive		Director	

Profit and Loss AccountFor The Year Ended June 30, 2009

	Note	June 30, 2009 (Rupees i	June 30, 2008 in '000)
REVENUE – net	34	3,791,473	1,904,313
Direct costs	35	(2,610,072)	(2,189,052)
GROSS PROFIT / (LOSS)		1,181,401	(284,739)
Distribution costs and administrative expenses Gain arising from present value adjustment Other operating expenses Other operating income	36 37 38	(622,782) (39,748) 69,992 (592,538)	(599,979) 426,196 (63,443) 88,687 (148,539)
OPERATING PROFIT / (LOSS)		588,863	(433,278)
Finance costs	39	(494,135)	(460,618)
PROFIT / (LOSS) BEFORE TAXATION		94,728	(893,896)
Taxation	40	(50,660)	387,736
NET PROFIT / (LOSS) FOR THE YEAR		44,068	(506,160)
EARNINGS / (LOSS) PER SHARE - Basic and diluted (Rupees)	41	0.15	(1.69)

The annexed notes from 1 to 49 form an integral part of these financial statements.

Director

Cash Flow Statement

For The Year Ended June 30, 2009

	Note	June 30, 2009 (Rupees i	June 30, 2008 in '000)
CASH FLOWS FROM OPERATING ACTIVITIES		·	
Cash generated from / (used in) operations Income tax paid Finance costs paid Retirement benefits paid Long-term loans Long-term deposits - net	42	1,480,997 (14,470) (382,940) (28,375) 21 (3,515)	(206,702) (49,121) (244,114) (1,894) 166 (1,568)
Net cash inflow from / (used in) operating activities		1,051,718	(503,233)
CASH FLOWS FROM INVESTING ACTIVITIES			
Capital expenditure Sale proceeds of fixed assets		(114,962) 2,961	(332,792) 10,648
Net cash used in investing activities		(112,001)	(322,144)
CASH FLOWS FROM FINANCING ACTIVITIES			
Advance from a Contractor (Repayment of) / proceeds from long-term finances - net Proceeds from / (repayment of) short-term running finances - net Repayment of obligations under finance lease		(276,870) (681,583) 54,174 (61,732)	830,608 117,974 (56,271) (92,504)
Net cash (used in)/inflow from financing activities		(966,011)	799,807
NET DECREASE IN CASH AND CASH EQUIVALENTS DURING THE YEAR		(26,294)	(25,570)
CASH AND CASH EQUIVALENTS AT THE BEGINNING OF THE YEAR		104,621	130,191
CASH AND CASH EQUIVALENTS AT THE END OF THE YEAR	43	78,327	104,621

The annexed notes from 1 to 49 form an integral part of these financial statements.

Director

Statement of Changes in Equity For The Year Ended June 30, 2009

	Issued, subscribed and paid-up	Accumulated loss (Rupees in '000)	Total
Balance as at June 30, 2007	3,000,000	242,906	3,242,906
Net loss for the year	-	(506,160)	(506,160)
Balance as at June 30, 2008	3,000,000	(263,254)	2,736,746
Transfer from surplus on revaluation of intangible assets - net of tax (note 19.1)	-	58,005	58,005
Net profit for the year	-	44,068	44,068
Balance as at June 30, 2009	3,000,000	(161,181)	2,838,819

The annexed notes from 1 to 49 form an integral part of these financial statements.

For The Year Ended June 30, 2009

1. THE COMPANY AND ITS OPERATIONS

Telecard Limited (the Company) was incorporated in Pakistan on October 29, 1992 as a public limited company. The shares of the Company are listed on the Karachi and Islamabad Stock Exchanges. The Company itself and through its subsidiary is licensed to provide fully integrated telecommunication services, including basic wireless telephony, long distance and international services and payphones.

The registered office of the Company is located at World Trade Centre, 75, East Blue Area, Fazal-ul-Haq Road, Islamabad. The principal place of business of the Company is located at World Trade Centre, 10, Khayaban-e-Roomi, Clifton, Karachi.

2. STATEMENT OF COMPLIANCE

These financial statements have been prepared in accordance with approved accounting standards as applicable in Pakistan. Approved accounting standards comprise of such International Financial Reporting Standards (IFRS) issued by the International Accounting Standards Board (IASB) as are notified under the Companies Ordinance, 1984, provisions of and directives issued under the Companies Ordinance, 1984. In case requirements differ, the provisions or directives of the Companies Ordinance, 1984 shall prevail.

These are separate financial statements of the Company in which investment in a Subsidiary Company is reported on the basis of direct equity interest and is not consolidated. In addition to the separate financial statements, the Company also prepares consolidated financial statements.

3. BASIS OF PREPARATION

Standard or Interpretation

These financial statements have been prepared under the historical cost convention except for a financial liability in respect of spectrum fee which has been carried at fair value (note 28), certain employees' benefits which have been carried at present value (note 25) and one of the frequencies of Wireless Local Loop (WLL) licenses (intangible asset) carried at the revalued amount (note 6).

4. SUMMARY OF SIGNIFICANT ACCOUNTING POLICIES

4.1 Standards, interpretations and amendments to published approved accounting standards that are not yet effective

The following revised standards and interpretations with respect to approved accounting standards as applicable in Pakistan would be effective from the dates mentioned below against the respective standards or interpretations:

Effective date

	(accounting periods beginning on or after)
IAS 1 - Presentation of Financial Statements (Revised)	January 01, 2009
IAS 23 - Borrowings Costs (Revised)	January 01, 2009
IAS 27 - Consolidated and Separate Financial Statements (Amended)	July 01, 2009
IAS 32 - Financial Instruments: Presentation -	
Amendments regarding Puttable Financial Instruments	January 01, 2009
IAS 39 - Financial Instruments: Recognition and measurement -	•
Amendments regarding Eligible Hedge Items	July 01, 2009
IFRS 2 - Share Based Payment –	•
Amendments regarding Vesting Conditions and Cancellations	January 01, 2009
IFRS 3 - Business Combinations (Revised)	July 01, 2009
IFRS 7 - Improving disclosures about Financial Instruments (Amended)	January 01, 2009
IFRS 8 - Operating Segments	January 01, 2009
IFRIC 15 - Agreements for the Construction of Real Estate	January 01, 2009
IFRIC 16 - Hedges of a Net Investment in a Foreign Operation	October 01, 2008
IFRIC 17 - Distributions of Non-cash Assets to owners	July 01, 2009
IFRIC 18 - Transfers of Assets from Customers	July 01, 2009
	* '

For The Year Ended June 30, 2009

The Company expects that the adoption of the above standards and interpretations will not have any material impact on the Company's financial statements in the period of initial application other than to the extent of certain changes and/or enhancements in the presentation and disclosures in the financial statements resulting form the application of International Accounting Standard (IAS) 1. The revised IAS 1 was issued in September 2007 and becomes effective for financial years beginning on or after January 01, 2009. The standard separates owner and non-owner changes in equity. The statement of changes in equity will include only details of transactions with owners, with non-owner changes in equity presented as a single line. In addition, the standard introduces the statement of comprehensive income: it presents all items of recognised income and expense, either in one single statement, or in two linked statements. The Company is still evaluating whether it will have one or two statements.

In addition to the above, amendments to various accounting standards have also been issued by IASB as a result of its annual improvement project. Such amendments are generally effective for accounting periods beginning on or after January 01, 2009. The Company expects that the adoption of the above standards and interpretations will not have any material impact on the Company's financial statements in the period of initial application.

4.2 Adoption of new accounting standards

During the year, the Company has adopted following new and amended IFRS and IFRIC interpretations:

- IFRS 7 Financial Instruments: Disclosures
- IFRIC 12 Service concession arrangements
- IFRIC 13 Customer loyalty programs; and
- IFRIC 14 IAS 19 The limit on defined benefit asset, minimum funding requirement and their interactions

Adoption of these standards and interpretations does not have any material effect on the financial statements of the Company except for certain additional disclosures in respect of IFRS 7 included in the relevant notes to the financial statements.

4.3 Significant accounting estimates and judgments

The preparation of financial statements in conformity with approved accounting standards requires the use of certain critical accounting estimates. It also requires management to exercise its judgments in the process of applying the Company's accounting policies. Estimates and judgments are continually evaluated and are based on historic experience and other factors, including expectations of future events that are believed to be reasonable under the circumstances. Revisions in accounting estimates are recognized in the period in which the estimate is revised and in any future periods affected.

In the process of applying the Company's accounting policies, management has made the following estimates and judgments which are significant to the financial statements:

For The Year Ended June 30, 2009

	Note
Determining the residual values and useful lives of fixed assets	4.4, 5 & 6
Impairment of	
· fixed assets	4.4, 5 & 6
· Trade debts	4.7 & 10
Recognition of tax and deferred tax	4.14, 27 & 40
Accounting for staff retirement benefits	4.13 & 25

4.4 Fixed assets

4.4.1 Property, plant and equipment

Owned

These are stated at cost less accumulated depreciation and impairment, if any, except for freehold land, which is stated at cost.

Note

Depreciation is calculated on a straight-line method over the estimated useful life of the asset. The rates used are stated in note 5.1 to the financial statements. Depreciation on additions is charged for the full month in the month of addition and no depreciation is charged in the month of deletion.

Maintenance and normal repairs are charged to profit and loss account as and when incurred. Major renewals and improvements are capitalised and the assets so replaced, if any, are retired.

Gain and loss on disposal of assets is taken to the profit and loss account except for gain on sale and leaseback transactions, which is deferred and amortised over the lease term of the asset.

Leased

Assets held under finance leases are initially recorded at the lower of the present value of minimum lease payments under the lease agreements and the fair value of the leased assets. The related obligations under the leases less financial charges allocated to future periods are shown as a liability.

The financial charges are allocated to accounting periods in a manner so as to provide a constant periodic rate of interest on the outstanding liability.

Depreciation is charged at the same rates as charged on the Company's owned assets.

Capital work-in-progress

Capital work-in-progress is stated at cost less impairment in value, if any. It consists of expenditure incurred and advances made in respect of fixed assets in the course of their erection, installation and acquisition.

For The Year Ended June 30, 2009

4.4.2 Intangible assets

The costs of license to provide telecommunication services are classified as intangible assets. These are stated at cost / revalued amount less accumulated amortisation and impairment, if any. These are amortised over the period of license commencing from the date when the license is available for intended use i.e. the date when it is in the condition necessary for it to be capable of operating in the manner intended by the management.

The cost of intangible asset comprises its purchase price and any directly attributable expenditure incurred in preparing the asset for its intended use including the borrowing cost.

4.4.3 Surplus on revaluation of intangible assets

The surplus arising on revaluation of intangible is credited to the "surplus on revaluation of intangible assets" shown below equity in the balance sheet in accordance with the requirements of section 235 of the Companies Ordinance, 1984. The said section was amended through the Companies (Amendment) Ordinance, 2002 and accordingly the Company has adopted the following accounting treatment of amortisation on revalued assets, keeping in view the Securities and Exchange Commission of Pakistan's SRO 45(1)/2003 dated January 13, 2003:

- amortisation on assets which are revalued is determined with reference to the value assigned to such assets on revaluation and amortisation charge for the year is taken to the profit and loss account; and
- an amount equal to incremental amortisation for the year net of deferred taxation is transferred from "surplus on revaluation of intangible assets" to accumulated profit through statement of changes in equity to record realization of surplus to the extent of the incremental amortisation charge for the year.

4.4.4 Impairment

The carrying values of the Company's assets are reviewed for impairment at each reporting date when events or changes in circumstances indicate that the carrying value may not be recoverable. If any such indication exists, and where the carrying values exceed the estimated recoverable amount, the assets are written down to their recoverable amount.

4.5 Investment in a Subsidiary Company

Investment in a Subsidiary Company is stated at cost less impairment in value, if any. An assessment is made at each balance sheet date to determine whether there is any indication that an investment may be impaired. If such indication exists, the estimated recoverable amount of the investment is determined and any impairment loss is recognised for the difference between the recoverable amount and the carrying value.

4.6 Stock in trade

Stock in trade comprises of internet and computer memory cards. These are valued at lower of cost and net realizable value. Cost is determined on first-in-first out basis except for stock in transit which is stated at invoice price plus other charges paid thereon up to the balance sheet date.

For The Year Ended June 30, 2009

Net realisable value is the estimated selling price in the ordinary course of business less estimated costs necessary to make the sale.

4.7 Trade debts and other receivables

These are recognised and carried at original invoice amount less an allowance for any uncollectible amounts. An estimate for doubtful debts is made when collection of the amount is no longer probable. Bad debts are written-off when identified.

4.8 Cash and cash equivalents

Cash and cash equivalents comprise cash at bank, cash in hand and short-term investments, if any.

4.9 Trade and other payables

Liabilities for trade and other amounts payable are carried at cost, which approximates its fair value.

4.10 Provisions

Provisions are recognised when the Company has a present obligation (legal or constructive) as a result of a past event, it is probable that an outflow of resources embodying economic benefits will be required to settle the obligation and a reliable estimate can be made of the amount of obligation.

4.11 Financial instruments

Financial assets and financial liabilities are recognised at the time when the Company becomes a party to the contractual provisions of the instrument. Financial assets are derecognised at the time when the Company loses control of the contractual rights that comprise the financial assets. Financial liabilities are derecognised at the time when they are extinguished i.e., when the obligation specified in the contract is discharged, cancelled, or expired. Any gains or losses on derecognition of financial assets and financial liabilities are taken to profit and loss account currently.

4.12 Offsetting financial assets and financial liabilities

A financial asset and a financial liability is offset and the net amount is reported in the balance sheet, if the Company has a legally enforceable right to set-off the recognised amounts and intends either to settle on a net basis or to realise the asset and settle the liability simultaneously.

4.13 Employees' benefits

Gratuity Fund

The Company operates an unfunded gratuity scheme for its employees under "Workmen Category". Provision is made annually, to cover obligations under the plan, by way of a charge to profit and loss account, calculated in accordance with the actuarial valuation using "projected Unit Credit Method". Actuarial gains or losses are recognised over the expected average remaining working lives of the employees participating in the plan.

For The Year Ended June 30, 2009

Provident Fund

The Company operates a recognised provident fund scheme for its employees. Equal monthly contributions are made, both by the Company and the employees, to the fund at the rate of 8.33% of basic salary.

Compensated absences

The company accounts for these benefits in the period in which the absences are earned. A provision is made for the estimated liability for annual leave as a result of services rendered by employees up to the balance sheet date.

4.14 Taxation

Current

Provision for current taxation is based on taxable income at the current rates of taxation after taking into account tax credits and tax rebates available, if any.

Deferred

Deferred tax is recognised, using the liability method, on all major temporary differences at the balance sheet date between the tax base of assets and liabilities and their carrying amounts for financial reporting purposes. Deferred tax assets are recognised only to the extent that it is probable that future taxable profit will be available against which the assets can be utilised.

Deferred income tax assets and liabilities are measured at the tax rates that are expected to apply to the period when the asset is realised or the liability is settled, based on tax rates (and tax laws) that have been enacted or substantively enacted at the balance sheet date.

The carrying amount of deferred income tax assets is reviewed at each balance sheet date and reduced to the extent that it is no longer probable that sufficient taxable profit will be available to allow all or part of the deferred income tax asset to be utilised.

4.15 Foreign currency translation

Transactions in foreign currencies are recorded in the presentation / functional currency, which is Pak Rupees, at the rate ruling at the date of the transaction. Monetary assets and liabilities denominated in foreign currencies are translated at the rate of exchange ruling at the balance sheet date. Non-monetary assets and liabilities are measured using exchange rates that existed when the values were determined. All differences are taken to the profit and loss account.

4.16 Finance costs

Finance costs incurred to finance the acquisition of various licenses from Pakistan Telecommunication Authority (PTA) and the construction and installation of network assets are capitalised up to the time such assets get ready for intended use. All other finance costs are recognised as expense in the period in which they are incurred.

For The Year Ended June 30, 2009

4.17 Revenue

Revenue from wireless payphone cards is recognised as the related units/credits are consumed by customers. The unutilised units/credits are carried in the balance sheet as unearned income.

Revenue from wireline payphone cards and from revenue sharing arrangements is recognised upon sale of cards to customers (i.e. not on card utilisation basis) due to limitations of the Company's information system to track the utilisation of cards by the customers. However, as the revenue from above is not significant in relation to the total revenue of the Company, the management believes that the overall impact of following the above accounting policy on the financial statements would not be material.

Revenue from post paid packages is recognised on accrual basis.

Revenue from connection fee is recognised on sale of connection.

Revenue from incoming calls from local network as well as Long Distance International (LDI) network is recognised at the time the call is terminated over the Company's network.

Revenue from broadband services is recognised upon the rendering of such services.

Return on bank balances is accrued using effective interest method.

4.18 Interconnect charges and liability

Interconnect charges on all units / credits consumed in respect of wireless payphones are booked as liability on the basis of corresponding bills from interconnect partners except for the cases where management believes, based on its information system and records, that interconnect charges are over billed by the interconnect partners, in that case the liability is recorded on the basis of the Company's information system and records.

Pakistan Telecommunication Company Limited (PTCL) interconnect charges in respect of wireline payphones at fixed rates on all cards sold is booked as liability whether or not corresponding bills are received. The balance over the bills received is treated as provision available to meet liability on untendered cards.

4.19 Related party transactions

Transactions with related parties are entered into at arm's length.

4.20 Dividend and other appropriation of reserves

These are recognised in the period in which such dividend and appropriations are approved by the

5. PROPERTY, PLANT AND EQUIPMENT	Note	June 30, 2009 (Rupees	June 30, 2008 in '000)
Operating fixed assets Capital work-in-progress	5.1 5.2	2,643,856 535,476 3,179,332	3,204,457 620,372 3,824,829

Notes to the Financial Statements For The Year Ended June 30, 2009

5.1	OPERATING FIXED ASSETS											WRITTEN
				Ö	COST			ACCI	ACCUMULATED DEPRECIATION	PRECIATION	7	VALUE
		Note	As at July 01, 2008	Additions/ Transfers*	(Disposals)	As at June 30, 2009	Rate/ period	As at July 01, 2008	For the (On year disposal) / (Adjustment)** (transfers)*	(On disposal) / ** (transfers)*	As at June 30,	As at , June 30, 2009
lune	June 30, 200 <u>9</u>			(Rs. in '000)	(000,	! !			(Rs. i	(Rs. in '000)		
O	Owned											
	Freehold land		3,020	1	•	3,020	•	ı	•	•	ı	3,020
	Leasehold land	5.1.1	3,900	ı	ı	3,900	13 yrs	3,900	•	•	3,900	1
	Building on freehold land		625	ı	ı	625	20 yrs	218	31	•	249	376
	Apparatus, plant and equipment	5.1.2, 5.1.3 & 5.2	5,165,113	105,924 176,315*	(626)	5,446,393	5-33%	5-33% 2,227,104	654,843 (22,626)**	(40) 67,112*	2,926,393	2,520,000
	Sign boards		30,875	ı	•	30,875	25%	29,119	1,835	•	29,600	1,275
	Furniture, fixtures and office equipment 5.1.3	nent 5.1.3	41,587	2,991	(162)	44,416	10%	23,035	3,318	(77)	23,566	20,850
	Computers and related accessories	5.1.3	45,853	4,322	(166)	600'05	33%	42,795	(2,7 10) 6,082 (F,04E)**	(151)	42,781	7,228
	Vehicles	5.1.3	20,865	35	(5,454)	23,832	20%	15,174	3,008 3,008 (620)**	(3,420) 5,683*	19,825	4,007
			5,311,838	113,272 184,701*	(6,741)	5,603,070	l 1	2,341,345	669,117 (33,255)**	(3,688)	3,046,314	2,556,756
ت	Leased											
	Apparatus, plant and equipment	5.1.2	348,168	. (176,315)*	1	171,853	10-33%	117,107	17,184 18,555**	. (67,112)*	85,734	86,119
	Vehicles		12,807	*(8.386)*	•	4,421	20%	9,904	328 (1.109)**	. (5.683)*	3,440	981
			360,975	. (184,701)*		176,274	' 	127,011	17,512 17,446**	. (72,795)*	89,174	87,100
			5,672,813	113,272	(6,741)	5,779,344		2,468,356	686,629 (15,809)**	(3,688)	3,135,488	2,643,856

During the current year, the Company carried out an exercise to reconcile the subsidiary record of its fixed assets with the general ledger. As a result of this exercise, depreciation for the current year has been adjusted by Rs. 15.809 million, representing excess depreciation charged in prior years.

Notes to the Financial Statements For The Year Ended June 30, 2009

5.1 OPERATING FIXED ASSETS		COST	T			AC	ACCUMULATED DEPRECIATION	EPRECIATIO	z	WRITTEN DOWN VALUE
	As at July 01, 2007	Additions/ (transfers)*	(Disposal)	As at June 30, 2008	Rate/ period	As at July 01, 2007	For the year	(On disposal) / (transfers)*	As at / June 30	As at 0, June 30, 2008
lune 30, 2008		(Rs. in '000) -	(000,				(Rs.	(Rs. in '000)		
Owned										
Freehold land	3,020	•	1	3,020	ı	•	•	1	1	3,020
Leasehold land	3,900	•	1	3,900	13 yrs	3,750	150	1	3,900	1
Building on freehold land	625	•	•	625	20 yrs	187	31	ı	218	407
Apparatus, plant and equipment	4,609,067	385,395 170,651*		5,165,113	5-33%	5-33% 1,549,474	599,183	78,447*	2,227,104	2,938,009
Sign boards	30,875	•	•	30,875	25%	26,527	2,592	ı	29,119	1,756
Furniture, fixtures and office equipment	38,471	3,116	1	41,587	10%	18,982	4,053	1	23,035	18,552
Computers and related accessories	39,884	2,969	1	45,853	33%	36,413	6,382	1	42,795	3,058
Vehicles	11,250	179	(20,013)	20,865	20%	7,503	1,384	(11,984)	15,174	5,691
-	4,737,092	394,659 200,100*	(20,013)	5,311,838	l 1	1,642,836	613,775	(11,984) 96,718	2,341,345	2,970,493
Leased										
Apparatus, plant and equipment	518,819	. (170,651)*		348,168	10-33%	150,034	45,520	. (78,447)*	117,107	231,061
Vehicles	42,213	43 (29,449)*	ı	12,807	20%	22,966	5,209	. (18,271)*	9,904	2,903
	561,032	43 (200,100)*		360,975		173,000	50,729	. (96,718)*	127,011	233,964
	5,298,124	394,702	(20,013)	5,672,813	ı	1,815,836	664,504	(11,984)	2,468,356	3,204,457

For The Year Ended June 30, 2009

5.1.1 This represents cost incurred by the Company in acquiring leasehold land from the Karachi Municipal Corporation for a period of thirteen years for constructing a Time Tower thereon. The underlying lease agreement is in the name of Arfeen International (Private) Limited, a related party.

5.1.2 These include:

- **5.1.2.1** Line Protection Units, costing Rs.22.206 (2008: Rs.22.206) million, having a net book value of Rs.2.066 (2008: Rs.3.319) million, installed by the Company at the PTCL Exchanges throughout the country for the protection of wireline connections.
- **5.1.2.2** Payphone units, costing Rs.1,921.499 (2008: Rs.1,872.581) million, having a net book value of Rs.481.480 (2008: Rs.758.529) million, which are in the possession of the customers of the Company in the ordinary course of business.
- **5.1.2.3** Outdoor payphone units, having an aggregate cost of Rs.248.983 (2008: Rs.248.983) million, with a net book value of Rs.19.539 (2008: Rs.24.524) million, installed by the Company at various locations throughout the country in the ordinary course of business.

5.1.3 The following fixed assets were disposed off during the year:

Description	Cost	Accumulated Depreciation	Written down value	Insurance claims / sale proceeds	Gain/Loss on disposal	Mode of sale	Particulars of buyers
			(Rs. in '000))			
WLL equipment	959	40	919	700	(219)	Insurance claim	EFU Insurance - Karachi
Furniture and fixtures	162	77	85	120	35	Insurance claim	EFU Insurance - Karachi
Computers	166	151	15	38	23	Negotiation	Envicrete Limited, a related party - Karachi
Vehicles							
Honda Civic	1,523	734	789	703	(86)	Negotiation	Taimur Khattak, Ex-employee - Karachi
Honda Civic	1,283	919	364	355	(9)	Negotiation	Arfeen International (Private) Limited, a
							related party - Karachi
Honda City	842	519	323	179	(144)	Negotiation	Arfeen International (Private) Limited, a
							related party - Karachi
Suzuki Cultus	569	418	151	403	252	Negotiation	Arfeen International (Private) Limited, a
							related party - Karachi
Suzuki Cultus	668	479	189	218	29	Negotiation	Arfeen International (Private) Limited, a
							related party - Karachi
Suzuki Cultus	569	351	218	245	27	Negotiation	Arfeen International (Private) Limited, a
							related party - Karachi
	5,454	3,420	2,034	2,103	69		
June 30, 2009	6,741	3,688	3,053	2,961	(92)		
lun - 20, 2000	20.012	11.004	0.020	10.640	2.610		
June 30, 2008	20,013	11,984	8,029	10,648	2,619		

5.1.4 The cost of fully depreciated assets as at June 30, 2009 is Rs.620.883 (2008: Rs.526.474) million.

	June 30,	June 30,
Note	2009	2008
	(Rupees i	in '000)

5.1.5 Depreciation for the year has been allocated as follows:

Direct costs	35	667,800	644,510
Distribution costs and administrative expenses	36	3,020	19,994
		670,820	664,504

For The Year Ended June 30, 2009

		Owned equipment (note 5.2.1)	Direct <u>overheads</u> Ru	Advances to <u>suppliers</u> pees in '000	Leased _equipment	Total
5.2	Capital work-in-progress					
	As at July 01, 2008	523,557	9,820	16,495	70,500	620,372
	Additions during the year	-	-	13,586	-	13,586
	Transfer to apparatus, plant and equipment	(83,892)	(9,820)	(4,770)	-	(98,482)
	Transfer from advances to owned					
	equipment	9,136	-	(9,136)	-	-
	Transfer from leased to owned					
	network projects	30,500	-	-	(30,500)	-
	June 30, 2009	479,301		16,175	40,000	535,476
	June 30, 2008	523,557	9,820	16,495	70,500	620,372

^{5.2.1} Included herein is an aggregate sum of Rs.21.015 (2008: Rs.69.904) million, representing wireless payphone units that would be activated upon issuance of connections to customers.

6. INTANGIBLE ASSETS

INTANGIBLE ASSE	15	CO	ST / REVALUA	TION	_	ACCUMULATE	d amortis.	ATION	WRITTEN DOWN VALUE
	Note	As at July 01, 2008	Addition during the year	As at June 30, 2009	Period yrs	As at July 01, 	For the year	As at June 30, 2009	As at June 30, 2009
June 30, 2009			-Rupees in '00	00			Rupees in	'000	
WLL Licenses	6.1 & 6.2	5,042,755	86,585*	5,129,340	16-20	483,488	290,366	773,854	4,355,486
LDI License	6.3	29,029	-	29,029	16-20	4,127	1,548	5,675	23,354
		5,071,784	86,585*	5,158,369	=	487,615	291,914	779,529	4,378,840

^{*}This represents borrowing cost capitalized by the Company during the current year. As of June 30, 2009, aggregate borrowing costs capitalised by the Company amounted to Rs.373.852 (2008: Rs.287.267) million.

									WRITTEN
		COST / REV	ALUATION			ACCUMULAT	ED AMORT	ISATION	DOWN VALUE
	As at July 01,	Revaluation during the	Addition during	As at June 30,	Period	As at July 01,	For the	As at June 30,	As at June 30,
	2007	year	the year	2008	yrs	2007	year	2008	2008
	Rupees in '000					Rupees in '000			
<u>June 30, 2008</u>									
WLL Licenses	3,517,851	1,427,803	97,101*	5,042,755	16-20	324,984	158,504	483,488	4,559,267
LDI License	29,029	-	-	29,029	16-20	2,580	1,547	4,127	24,902
	3,546,880	1,427,803	97,101*	5,071,784		327,564	160,051	487,615	4,584,169

^{*} This includes a sum of Rs.82.126 million, representing borrowing costs capitalized by the Company during the year.

For The Year Ended June 30, 2009

- 6.1 This represents cost of non-exclusive licenses granted by the PTA to the Company for providing certain telecommunication services in the specified regions of the country and for establishing, maintaining and operating a telecommunication system, in accordance with the terms and conditions of the licenses. The licenses are effective for a period of 20 years, commencing August 04, 2004.
- 6.2 On June 30, 2008, the Company revalued one of the frequencies of WLL licenses to Rs.1,530 million, equivalent to US\$22.500 million, maintaining that the said value represented the fair value of licenses of the above referred frequency. The value of such frequency was based on a valid subsisting offer based on the then market value of the frequency.

The said revaluation resulted in a surplus on revaluation of Rs.1,428 million, representing the difference between the fair value and the carrying value of the above frequency of Rs.102 million in the books of the Company.

Had there been no revaluation, the written down value of intangible assets would have been Rs.3,040.275 (2008: Rs.3,156.366) million.

6.3 This represents cost of non-exclusive license granted by the PTA to the Company for providing the LDI telecommunication services in the country for a period of 20 years, commencing July 27, 2004.

Note June 30, June 30, 2008 ------ (Rupees in '000) ------

7. LONG TERM INVESTMENT

In a Subsidiary Company

Unquoted – at cost Supernet Limited 33,504,000 (2008: 33,504,000) Ordinary shares of Rs.10 each [Breakup value: Rs.447.064 million (2008: Rs.368.532 million)], based on the audited financial statements of the Company for the year ended June 30, 2009 (June 30, 2008).

340,537 340,537

8. LONG TERM LOANS

Secured,	considered	good
Execu		Ü

Employees

Recoverable within one year shown under

coverable within one year shown under current assets Executives Employees

8.1, 8.2 & 8.3 8.1	80 122	242 88
	202	330
11	(10) (10)	(42) (75) (117)
	192	213

8.1 These are interest free personal loans given to the executives and employees of the Company, in accordance with the terms of their employment. The loans are recoverable in monthly installments over a maximum period of eighteen months and are secured against employees' gratuity balances.

Long-term loans have not been discounted to their present value as the financial impact thereof is not considered material by the management.

For The Year Ended June 30, 2009

			Note	June 30, 2009 (Rupees in	June 30, 2008 1 '000)
8.2 R	econciliation of the carrying amount of lo Opening balance Disbursements Repayments	ans to execut	ives -	242 - (162) 80	677 200 (635) 242
8.3 T (2	he maximum aggregate amount due from the 2008: Rs.0.664) million.	executives at t	he end of any	month during the	year was Rs.0.802
9. LONG	-TERM DEPOSITS				
Si	ecurity deposits Line deposits – PTCL Rented premises Leasing companies Refundable within one year shown under cu	urrent assets	12	43,560 6,089 21,432 (20,417) 1,015	40,872 5,326 40,153 (27,336) 12,817
			=	50,664	59,015
10. TRAD	E DEBTS				
U	Insecured				
	Considered good				
	Pakcom Limited - a related party Others			337,119 337,119	28,269 299,187 327,456
	onsidered doubtful rovision for debts considered doubtful		10.1	105,782 (105,782)	85,433 (85,433)
			-	337,119	327,456
10.1	Provision for debts considered doubtful:				
	Opening balance Charge for the year		36	85,433 20,349 105,782	75,433 10,000 85,433
10.2	As at June 30, 2009, the ageing analysis of u	unimpaired tra	de debts is as	follows:	
		Total	Neither pa due nor impaired (Rur	> 30 days	t not impaired 2 – 3 years
	June 30, 2009	337,119	278,292		1,767

327,456

216,634

110,809

13

June 30, 2008

For The Year Ended June 30, 2009

Note

June 30, June 30, 2009 2008 ----- (Rupees in '000) ------

11. LOAN	S AND ADVANCES			
Loa	ans – unsecured			
	Considered good			
	Current portion of long-term loans Executives Employees	8	- 10 10	42 75 117
	Subsidiary Company	11.1	29,756	109,300
Ad	vances – unsecured		29,766	109,417
11.1 11.2	Considered good Executives Employees Suppliers Considered doubtful Suppliers Provision for advances considered doubtful This carries mark-up at the rate of six months KIBOR annum. The maximum aggregate amount due from the executes 1.759 (2008: Rs.1.759) million.			
11.3	Provision for advances considered doubtful:			
12. DFPO	Opening balance Charge for the year SITS AND PREPAYMENT	36	3,000 2,645 5,645	3,000
	posits			
	Current portion of long-term lease deposits WLL deposit paid to PTCL Others epayment	9	20,417 3,787 475 24,679	27,336 3,787 444 31,567
	Rent		18,951 43,630	14,484 46,051

For The Year Ended June 30, 2009

	Note	June 30, 2009 (Rupees	June 30, 2008 in '000)
13. ACCRUED MARK-UP			
Due from a bank	13.1	48,587	48,587
Mark-up on loan to a Subsidiary Company Mark-up on current accounts with related parties		38,722 12,873	25,055
man up on carrein accounts man related parties	-	100,182	73,642

13.1 This represents amount due from a commercial bank in respect of funds raised through Term Finance Certificates, held by the said bank since April 20, 2005 whereas mark-up paid to the Company, commenced August 01, 2005. A claim in respect of the above was lodged by the Company with the bank during the year ended June 30, 2005, which is pending settlement therewith. The management is currently making necessary efforts to recover the aforesaid mark-up and is, therefore, confident about the recovery of the same.

Further, during the year ended June 30, 2008, an additional claim of Rs.194.494 million has been lodged by the Company with the said bank as compensation for delay in the receipt of the above referred amount. However, the management has not accrued the same in these financial statements as a matter of prudence.

14. OTHER RECEIVABLES

Considered good

	Related parties	14.1	77,122	44,662
	Others: Pakistan Telecommunication Company Limited Karachi Relief Rebate Interconnect discount	14.2 14.3	651,541 28,701 680,242	651,541 28,701 680,242
Co	Pakistan Telecommunication Authority Augere Pakistan (Private) Limited Claim against a bank Insurance claims	14.4 14.5 14.6	181,636 27,417 998 8,765 899,058	998 5,232 686,472
		147	10.261	10.261
	Due from PTCL Due from Zonal employees Others	14.7	10,361 16,176 4,177 30,714	10,361 21,530 4,068 35,959
	Provision for other receivables considered doubtful	14.8	(30,714)	(35,959)
14.1	Related parties		976,180	731,134
	Pakcom Limited		77,033	44,662
	Envicrete Limited Grand Leisure Corporation (Private) Limited		38 51	<u>-</u>
	•		77,122	44,662

14.1.1 The above amounts due from related parties represent current account balances which are recoverable on demand. These carry mark-up rates of KIBOR + 3.75% per annum.

For The Year Ended June 30, 2009

14.2 (a) In the interest of public safety, the Government of Pakistan (GoP) is empowered to close transmission of all messages / services, subject to certain conditions. Section 54 of the Pakistan Telecommunication (Reorganization) Act 1996, states that the GoP can do so "provided that the GoP may compensate any licensee whose facilities or services are affected by any action under that section". Under these powers, the GoP shut down the service of the Company from July 1995 to January 1997. The Company served a notice to the GoP for compensation and as a quid pro quo and in consideration of the Company having agreed to withdraw its claim, the GoP offered the Karachi Relief Rebate Package. This arrangement was duly approved by the Cabinet and announced, on behalf of GoP, by the PTA.

As per the award of the GoP, the PTCL started paying the Karachi Relief Rebate up to June 30, 1998 and thereafter, unilaterally, the PTCL decided to discontinue payments against the said package.

During the year ended June 30, 2008, the Company filed a law suit against the PTCL in the High Court of Sindh (the Court) for the recovery of Rs.71.276 million accrued up to October 1999 and consequential losses thereon, aggregating to Rs.2,261.924 million. The Court, during the year ended June 30, 2002, on an application filed by the Company, passed an interim order in favor of the Company and appointed a firm of Chartered Accountants for the determination of the actual amount receivable (final sum) from the PTCL. The said firm calculated the relief rebate and interconnect discount in accordance with the direction of the Court, containing various amounts determined under various alternatives, for the period commencing January 1997 to August 2001.

The Company contends that the relief rebate allowed to it through the PTA's letter, dated January 20, 1997, is of a continuing nature as no cessation date is mentioned in that letter. The Company further contends that the relief package was approved by the GoP after negotiations between the GoP and the Company.

As the Court already passed an interim order in August 2001 in favor of the Company and in light of the above, the management of the Company is confident that the recovery of the amount accrued to date would be as prayed by the Company.

The total amount due to be recovered on account of relief rebate amounts to Rs.698.690 million up to June 30, 2006. On a prudent basis, the Company accrued relief package up to June 30, 2005, aggregating to Rs.651.541 million, after which the practice of accruing the said relief was discontinued. In the view of the legal advisor of the Company, the Company has a strong case and the likelihood of the Company loosing the case is remote. Hence, the management is confident about the realization of the said amount together with the amount receivable from the PTCL in respect of wireline and multi-metering of Rs.48.598 million and Rs.18.287 million, respectively, as disclosed in note 29.1 to the financial statements and considers the recovery of these sums to be virtually certain. Accordingly, it has not made any provision against the above referred sums, pending a final decision by the Court in this matter.

(b) During the year ended June 30, 2002, the PTCL filed a law suit against the Company for the recovery of Rs.334.313 million, alleging and disputing the relief rebate claimed / adjusted by the Company. In the opinion of the legal advisor of the Company, if it is decided by the Court that the Company is not entitled to the Karachi Relief Rebate and the decision in this case is against the Company, then the Company would have to pay only the above amount on account of Karachi Relief Rebate. If, however, it was concluded by the Court that the relief rebate is applicable, then, no amount would be liable to be paid by the Company to the PTCL but in fact the Company would be entitled to recover certain amounts as claimed in the law suit, discussed in (a) above. As per the above-referred legal advisor, there is likelihood that the Plaintiff will not succeed in its claim in this suit. Accordingly, pending the decision of the Court in this respect, the Company has not made any provision for the aforesaid claim in these financial statements.

The Court, in its order dated June 25, 2003, ordered the Company not to create third party interest on its fixed assets as well as undertakings except in the ordinary course of business till the disposal of this case.

For The Year Ended June 30, 2009

- 14.3 This represents the amount of interconnect discount which is subject to the determination of the final sum, as stated in note 14.2 (a) above. The Company is confident that it will recover the entire amount of interconnect discount from the PTCL and, hence, no provision has been made thereagainst in these financial statements.
- In March 2007, the PTA issued show cause notices to eight telecom companies, including the Company, in 14.4 respect of Access Promotion Contribution (APC) for Universal Service Fund (USF) under the AP Rules, 2004 and AP Regulations, 2005. In case of the Company, the amount demanded was Rs.29.473 million. The Company responded to the show cause notice and appeared before the Authority through its Counselor, contending that the AP Rules, 2004 and the AP Regulations, 2005 were ultra vires and were of no legal effect whatsoever. During the year ended June 30, 2008, the PTA issued a final determination, upholding the said show cause notice and demanded the amount therein. A stay order against the PTA determination was obtained by the Company through the Islamabad High Court and repatriation was filed against the PTA and others. During the current year, the Islamabad High Court decided the case in favour of the PTA. The Company as a result thereof has filed an appeal in the Supreme Court of Pakistan, which is in the initial stages of hearing. Further, the PTA billed a sum of Rs.740.033 million in respect of services utilised by the Company during the current year against which the Company paid a sum of Rs.181.636 million under protest. Pending a final decision in this matter, the Company has recorded the said sum as due from the PTA under other receivables and has not adjusted the same nor any provision has been made for the remaining sum of Rs.587.870 million in these financial statements as management is confident that it will succeed in recovering the above referred sum.
- 14.5 This represents current account balance with the Contractor, discussed in note 23.
- This represents amount due from a bank in respect of the PTCL bills paid by the Company to the bank but were not passed over to the PTCL by the bank. The Company has filed a lawsuit in the Court for the recovery of Rs.0.998 million (2008: Rs.0.998 million) and damages, aggregating to Rs.8.245 million, against the bank. Accordingly, pending a final decision by the Court in this regard, no provision has been made for the above referred sum in these financial statements.
- 14.7 This represents amount over billed by the PTCL in respect of optical fibre lines based on the rates applicable during the relevant billing periods. A claim in respect of the above is pending settlement. However, pending the settlement, as a matter of prudence, the management has made full provision against the above claim.

14.8	Provision for other receivables considered doubtful	Note	June 30, 2009 (Rupees	June 30, 2008 in '000)
	Opening balance (Provision written back) / charge for the year	38	35,959 (5,245) 30,714	34,609 1,350 35,959
15.TAXA7	TION – net			
	vance income tax ovision for taxation – current		184,828	179,880 (9,522) 170,358
16.SHOR	T-TERM INVESTMENT			
Не	eld to maturity Term deposit receipt	16.1	68,740	69,185

This represents a term deposit receipt, having a face value of Rs.68.000 (2008: Rs. 68.000) million, and interest accrued thereon of Rs.0.740 (2008: 1.185) million, placed with a commercial bank for a period of 3 months. The rate of return thereon is 3 months KIBOR (2008:10.26%) per annum. The said term deposit receipt is under lien against credit facilities utilized by the Subsidiary Company.

Notes to the Financial Statements For The Year Ended June 30, 2009

			Note		June 30, 2008 s in '000)
17. CASH	AND BANK BALANCE	S		•	,
Ca	ash in hand			2,309	3,330
Ca	ash at banks:				
	In current accounts				
	Local currency Foreign currency			1,914 172	8,914 19,711
	,			2,086	28,625
	In savings accounts Local currency		17.1	5,192	3,481
				9,587	35,436
17.1	These carry mark-up at D, SUBSCRIBED AND		between 2.05% and 5% (2008	: 2.05% and 2.15%) բ	oer annum.
	une 30, June 30				
ינ	2009 2008 Number of Shares	<i>)</i> ,			
300	0,000,000 300,000,0		dinary shares of Rs.10 each fully paid in cash	3,000,000	3,000,000
18.1	As at the end of the cur Rs.89,296,490, were he	rent year, 8,929 Id by the relate	9,649 (2008: 8,929,649) Ordin ed parties of the Company.	ary shares of Rs.10 ea	ach, amounting to
	LUS ON REVALUATION	N OF INTANC	GIBLE		
	rplus on revaluation of V lated deferred tax liabilit		27	1,338,565 (468,498)	1,427,803 (499,731)
19.1	Reconciliation of the ca		of surplus	870,067	928,072
	Balance at the beginning Revaluation during the ye			1,427,803	1,427,803
	Transfer to unappropriated incremental amortisate		t of	(89,238)	-
	Gross surplus			1,338,565	1,427,803
	Related deferred tax lial Balance at the beginn	ing of the year		(499,731)	-
	Revaluation during th Incremental amortisat		ing the year	31,233	(499,731)
		Č		(468,498)	(499,731)
				870,067	928,072

For The Year Ended June 30, 2009

20. LONG-TERM LOANS	Note	June 30, 2009 (Rupee:	June 30, 2008 s in '000)
Secured			
From banks and financial institutions Local currency loan – I Local currency loan – II Local currency loan – III Unsecured	20.1 20.2 20.3	35,000 225,000 400,000 660,000	49,000 275,000 400,000 724,000
From related parties Arfeen International (Private) Limited Total Telecom Limited	20.4	35,500 - 695,500	41,500 91,743 857,243
Current maturity of local currency loans shown under current liabilities	32	(196,000) 499,500	(71,000) 786,243

- 20.1 This represents a local currency loan obtained by the Company from an investment company for a period of six years, including one year grace period. It is repayable in ten equal half yearly installments, commencing December 01, 2006. The loan carries mark up rate of six months KIBOR + 3.75% (2008: six months KIBOR + 3.75%) per annum, payable half yearly and is secured against first pari passu charge over the present and future movable assets of the Company to the extent of Rs.94.000 (2008: Rs.94.000) million.
- 20.2 This represents a local currency loan obtained by the Company from a commercial bank for a period of five years, inclusive of eighteen months grace period. It is repayable in eight equal semi annual installments, commencing July 24, 2008. The loan carries mark-up rate of six months KIBOR + 3.5% (2008: six months KIBOR + 3.5%) per annum. It is secured against pari passu charge over the present and future fixed assets of the Company to the extent of Rs.467.000 (2008: Rs.467.000) million.
- 20.3 This represents a local currency loan obtained by the Company from a commercial bank for a period of five years, inclusive of eighteen months grace period. It is repayable in eight equal semi annual installments, commencing November 23, 2009. The loan carries mark-up of six month KIBOR + 2.1% (2008: six months KIBOR + 2.1%) per annum. It is secured against ranking charge over all present and future fixed assets, excluding land and building, aggregating to Rs.534.000 (2008: Rs.534.000) million.
- 20.4 This loan carries markup at the rate of 15% (2008: 15%) per annum, and is repayable on demand.

21. REDEEMABLE CAPITAL

Secured

Term Finance Certificates	21.1	1,128,960	1,648,800
Current maturity shown under current liabilities	32	(528,960)	(519,840)
•		600,000	1,128,960

21.1 This represents listed Term Finance Certificates issued by the Company to various financial institutions, trusts and general public for the purposes of acquiring radio spectrum frequencies from the PTA and expanding / upgrading new WLL network.

These are redeemable in ten unequal semi-annual installments, commencing November 2005 with a semi-annual payment of mark-up at a rate of six months KIBOR + 3.75% (2008: six months KIBOR + 3.75%) per month. These are secured against a first Pari Passu charge over the fixed assets of the Company, aggregating to Rs. 800 (2008: Rs. 1,600) million and specific charge over the intangible assets (excluding 3.5Ghz frequency spectrum) procured from the PTA.

For The Year Ended June 30, 2009

22.LIABILITIES AGAINST ASSETS SUBJECT TO FINANCE LEASES

The Company has entered into finance lease agreements with various leasing companies, modarbas and commercial banks in respect of payphones and ancillary equipment, WLL equipment and vehicles. Taxes, repairs, replacements and insurance cost are borne by the lessee. The effective rates used as the discounting factor range between 13% and 21.14% (2008: 11% and 18.48%) per annum. The Company may exercise the option to acquire the assets at the end of the lease term by adjusting security deposit, placed with the lessors, against the residual value. The lease rentals are payable in equal monthly installments.

The amount of future minimum lease payments together with their present value and the periods during which they fall due are as follows:

Note Minimum Present value of minimum Lease payments Lease paym			June	e 30, 2009	June	30, 2008
Particulars Note Lease payments Vear ending June 30, 2009 Vear ending June 30, 2010 Vear ending June 30, 2011 Vear ending June 30, 2008 Vear ending				Present value		Present value
Year ending June 30, 2009 Year ending June 30, 2009 Year ending June 30, 2010 Year ending June 30, 2011 Total minimum lease payments 34,581 Total minimum lease payments 33,744 Total minimum lease payments 105,016 Total minimum lease paymen			Minimum			of minimum
Year ending June 30, 2009 - - 81,120 72,337 Year ending June 30, 2010 32,682 31,876 22,027 21,296 Year ending June 30, 2011 1,899 1,868 1,869 1,843 Total minimum lease payments 34,581 33,744 105,016 95,476 Financial charges allocated to future periods (837) - (9,540) - Present value of minimum lease payments 33,744 33,744 95,476 95,476 Current maturity shown under current liabilities 32 (31,876) (31,876) (72,337) (72,337) 1,868 1,868 23,139 23,139 23,139 23. ADVANCE FROM A CONTRACTOR Note June 30, 2009 2008 Unsecured Advance from a Contractor Adjustable within one year shown under current liabilities 23.1 & 23.2 553,738 830,608 32 (276,864) (212,105)	Particulars	Note				
Year ending June 30, 2010 32,682 31,876 22,027 21,296 Year ending June 30, 2011 1,899 1,868 1,869 1,843 Total minimum lease payments 34,581 33,744 105,016 95,476 Financial charges allocated to future periods (837) - (9,540) - Present value of minimum lease payments 33,744 33,744 95,476 95,476 Current maturity shown under current liabilities 32 (31,876) (31,876) (72,337) (72,337) 1,868 1,868 1,868 23,139 23,139 23,139 23. ADVANCE FROM A CONTRACTOR Note June 30, 2008 2008 2008 2008 2008 2008 2008 20				(Rs. ir	י (000)	
Year ending June 30, 2011 1,899 1,868 1,869 1,843 Total minimum lease payments 34,581 33,744 105,016 95,476 Financial charges allocated to future periods (837) - (9,540) - Present value of minimum lease payments 33,744 33,744 95,476 95,476 Current maturity shown under current liabilities 32 (31,876) (31,876) (72,337) (72,337) 1,868 1,868 1,868 23,139 23,139 23. ADVANCE FROM A CONTRACTOR Note June 30, 2008 2008 2008 2008 2008 2008 2008 20	Year ending June 30, 2009		-	-	81,120	72,337
Total minimum lease payments 34,581 33,744 105,016 95,476 Financial charges allocated to future periods (837) Present value of minimum lease payments 33,744 33,744 95,476 95,476 95,476 Current maturity shown under current liabilities 32 (31,876) 1,868 1,868 23,139 23,139 23,139 23,139 23.1 & 23.2 553,738 830,608 Adjustable within one year shown under current liabilities 32 (276,864) (212,105)	Year ending June 30, 2010		32,682	31,876	22,027	21,296
Financial charges allocated to future periods Present value of minimum lease payments 33,744 33,744 95,476 95,476 Current maturity shown under current liabilities 32 (31,876) 1,868 1,868 (31,876) 1,868 23,139 23,139 23,139 23,139 23,139 23.1 & 23.2 553,738 830,608 Adjustable within one year shown under current liabilities 32 (837) - (9,540) - (9,540) - (95,40) - (72,337) (72,337) (72,337) (72,337) 23,139	Year ending June 30, 2011		1,899	1,868	1,869	1,843
Present value of minimum lease payments 33,744 33,744 95,476 95,476 Current maturity shown under current liabilities 32 (31,876) (31,876) (72,337)	Total minimum lease payments		34,581	33,744	105,016	95,476
Current maturity shown under current liabilities 32 (31,876) (31,876) (72,337) (72,3	Financial charges allocated to future periods		(837)	-	(9,540)	-
Sample S	Present value of minimum lease payments		33,744	33,744	95,476	95,476
Sample S	Current maturity shown under current					
Note June 30, June 30, 2009 2008 23. ADVANCE FROM A CONTRACTOR Unsecured Advance from a Contractor 23.1 & 23.2 553,738 830,608 Adjustable within one year shown under current liabilities 32 (276,864) (212,105)	liabilities	32	(31,876)	(31,876)	(72,337)	(72,337)
Note 2009 2008 (Rupees in '000) 23. ADVANCE FROM A CONTRACTOR Unsecured Advance from a Contractor 23.1 & 23.2 553,738 830,608 Adjustable within one year shown under current liabilities 32 (276,864) (212,105)			1,868	1,868_	23,139	23,139
Unsecured Advance from a Contractor Adjustable within one year shown under current liabilities 23.1 & 23.2				Note	2009	2008
Advance from a Contractor 23.1 & 23.2 553,738 830,608 Adjustable within one year shown under current liabilities 32 (276,864) (212,105)	23. ADVANCE FROM A CONTRACTOR					
Adjustable within one year shown under current liabilities 32 (276,864) (212,105)	Unsecured					
276,874 618,503	Adjustable within one year shown und	er current	liabilities	32	<u>(276,864) </u>	(212,105)
					276,874	618,503

23.1 This represents an advance received from a Contractor during the year ended June 30, 2008, equivalent to US\$12.500 million, in respect of broadband wireless internet services the Company agreed to provide to the said Contractor during the period commencing July 01, 2008 to June 30, 2011. As a result, a sum of Rs.276.870 million has been recognised as income during the current year on account of the above referred services the Company rendered to the Contractor up to the end of the current year.

23.2 Reconciliation of carrying amount of advance from a Contractor

Balance at the beginning of the year
Received during the year
Taken into income during the year

	830,608	-
	-	830,608
34	(276,870)	
	553,738	830,608

For The Year Ended June 30, 2009

24. LONG-TERM DEPOSITS	Note	June 30, 2009 (Rupees	June 30, 2008 in '000)
Security deposits Distributors Indoor Call Point holders Others		12,435 34,892 18,810 66,137	18,746 38,761 20,496 78,003
25. DEFERRED LIABILITIES			
Staff gratuity Deferred income on sale and lease back arrangements	25.1	23,283	21,345 663 22,008
25.1 Reconciliation of the carrying amount of staff gratuity:			
Balance at the beginning of the year Charge for the year Transferred to due to employees Payments during the year	26.1	21,345 12,503 - (10,565) 23,283	49,651 39,333 (65,745) (1,894) 21,345

The last actuarial valuation was carried out as of June 30, 2008. The management considers that the provision made for gratuity in respect of current year would not be materially different from the amount that would have been determined by the Actuary.

26. DUE TO EMPLOYEES

Amount due to employees in respect of bonus	26.1	47,935	65,745
Current portion shown under current liabilities	32	(12,286)	(16,436)
		35,649	49,309

26.1 This represents the outstanding balance of gratuity payable to the employees under "Non-Workmen Category" as a result of the introduction of a loyalty drawing program by the Company during the year ended June 30, 2008. According to the program, the Company froze the balance on account of gratuity existed up to March 31, 2008 to such employees and transferred the balance from staff gratuity to due to employees amounting to Rs.65.745 million. The balance is payable to employees in 48 equal monthly installments. If for any reason, the employment ceases at any time prior to 48 months, the amount of un-drawn installments shall stand forfeited.

27.DEFERRED TAXATION

Deferred tax credits arising on: Accelerated tax depreciation Amortisation of intangible assets Leases Surplus on revaluation of intangible assets	19	451,105 242,201 32,674 468,498 1,194,478	537,122 156,312 73,147 499,731 1,266,312
Deferred tax debits arising from: Retirement benefits Provisions Tax losses brought forward		(24,926) (80,224) (866,222) (971,372) 223,106	(7,471) (43,537) (1,042,858) (1,093,866) 172,446

For The Year Ended June 30, 2009

	Note	June 30, 2009 (Rupees	June 30, 2008 s in '000)
28. DUE TO PAKISTAN TELECOMMUNICATION AUTHORITY			
Balance at the beginning of the year Present value adjustment	28.1 28.2	1,286,827	1,585,500 (426,196) 1,159,304
Imputed interest charged to profit and loss account	28.2 & 39	141,551 1,428,378	127,523 1,286,827

- 28.1 This represents the balance of spectrum fees, due to PTA in respect of the license and related frequencies acquired by the Company, as referred to in note 6. The PTA later granted a moratorium of 4 years to the WLL industry including the Company for the payment of balance of the spectrum fees. Accordingly, total amount of Rs.1,585,500 million is not payable before March 2010, carrying no interest. However, along with the industry the Company is currently negotiating the payment terms with the PTA such as to bring the same in line with the principles adopted for fees payable by Cellular Mobile Operators. The Company accompanied by other telecommunication companies is of the considered judgement that the said amount will on a worse case basis become payable in 10 yearly instalments, commencing in March 2010. Therefore, in view of this it is reasonable to classify this liability as non-current.
- 28.2 The spectrum fee has been discounted to present value of future cash flows, using an effective interest rate of 11% per annum.

29. TRADE AND OTHER PAYABLES

Trade			
Pakistan Telecommunication Company Limited - net	29.1	128,186	148,424
ZTE Corporation Limited		41,482	73,296
Alcatel Lucent Pakistan Limited		487,800	409,200
Others		103,554	81,791
		761,022	712,711
Other payables			
Related parties	29.2	46,033	91,775
Pakistan Telecommunication Authority		121,728	120,436
Advance from customers		99,061	78,238
Unearned income from wireless payphone cards		111,571	51,331
Accrued liabilities		38,101	44,570
Unclaimed dividend		6,216	6,216
Sales tax – net		27,489	11,290
Income tax deducted at source		88,070	79,824
Workers' Welfare Fund		10,319	-
Others		911	611
		549,499	484,291
		1,310,521	1,197,002
29.1 This is stated net of the following:			
Wireless Payphone Service (WPS)	29.1.1	413,248	552,986
WPS - under protest	29.1.1	(100,000)	(100,000)
LL & LDI charges		(160,202)	(259,814)
Wire line	14.2(a)	(48,598)	(48,325)
Multi-metering	14.2(a)	(18,287)	(18,287)
Others		42,025	21,864
		128,186	148,424

For The Year Ended June 30, 2009

29.1.1 During the year ended June 30, 2007, the PTCL submitted an application in the Court of Senior Civil Judge, Islamabad, for arbitration in respect of resolution of disputes relating to WPS, claiming a sum of Rs.968.000 million on account of air time charges, line rent and access charges and Rs.276.000 million in respect of leased line charges from the Company. Further, during the current year, the PTCL raised a bill for Rs.74.753 million for current year charges. Hence, total amount claimed by the PTCL as at June 30, 2009 amounted to Rs.1,318.753 (2008: Rs.1,244.000) million. However, the management, while acknowledging the liability to the extent of Rs.583.248 (2008: Rs.552.986) million does not accept liability for the remaining sum of Rs.735.505 (2008: Rs.692.000) million and has not recorded the same in these financial statements. In this respect, the Company, during the year ended June 30, 2007, paid a sum of Rs.100.000 million to the PTCL under protest to ensure uninterrupted WPS.

During the year ended June 30, 2008, a notice was served by the PTCL to the Company, stating that unless the above referred sum was paid, the PTCL would suspend the WPS service to the Company. The Company approached the Court in this matter, praying the declaration of the above referred notice as unlawful, and seeking at the same time, a permanent injunction, restraining the PTCL from suspending the said service. The Court issued an Order, dated February 26, 2008 and instructed the Company to pay Rs.17.000 million per month to the PTCL irrespective of the amount invoiced by the PTCL, with the said amount subject to final determination upon completion of the arbitration process. Based on said Order, the Company has paid a sum of Rs.170.000 million to PTCL for the period commencing July 2008 to February 2009. Thereafter, the Company has stopped paying the said amount to the PTCL, contending that average billing of PTCL for the current year is only Rs.2.520 million.

		June 30, 2009	June 30, 2008
		(Rupees	in '000)
29.2	Related parties		
	World Trade Center (Private) Limited	17,332	62,623
	Envicon (Private) Limited	52	52
	Arfeen International (Private) Limited	8,072	11,577
	Total Telecom Limited	12,844	11,678
	Supernet Limited	5,159	5,845
	Chaman Investment (Private) Limited	2,574	-
		46,033	91,775

29.2.1 These represent interest free current account balances with related parties, payable on demand.

30. ACCRUED / INTEREST MARK-UP

On secured:		
Long-term loans	44,221	26,203
Redeemable capital	18,994	28,012
Finance lease arrangements	_	4,026
Short-term borrowings	-	97
Short-term running finances	9,824	7,256
C	73,039	65,594
On unsecured:		
Long-term loans	33,251	71,052
	106,290	136,646
31. SHORT-TERM RUNNING FINANCES		
From banks – secured	392,691	274,228

The Company has arranged short-term facilities, aggregating to Rs.400.000 (2008: Rs.275) million. These carry mark-up ranging between three months KIBOR plus 2.25% to six months KIBOR plus 2.75% (2008: three months KIBOR plus 1.5% to six months KIBOR plus 2.75%) per annum, payable quarterly. The purchase prices are repayable on various dates, latest by November 30, 2009. These facilities are secured against first pari passu hypothecation charge over current assets of the Company to the extent of Rs.394.000 (2008: Rs.370.923) million.

For The Year Ended June 30, 2009

32. CURRENT MATURITIES OF LONG-TERM LIABILITIES	Note	June 30, 2009 (Rupees	June 30, 2008 s in '000)
Long-term loans Redeemable capital (TFCs) Liabilities against assets subject to finance lease Advance from a contractor	20 21 22 23	196,000 528,960 31,876	71,000 519,840 72,337
Due to employees	26	276,864 12,286 1,045,986	212,105 16,436 891,718

33. CONTINGENCIES AND COMMITMENTS

Contingencies

- 33.1 The Company has filed an appeal under section 7(1) of the Pakistan Telecommunication (Re-organisation) Act, 1996 before the Islamabad High Court against the decision / determination of the PTA dated, November 18, 2008, whereby it directed the Company to pay Rs.137.651 million by December 15, 2008 in respect of annual regulatory dues for various years, commencing June 30, 2006. The above sum includes annual license fee, research & development fund contribution, annual radio spectrum frequency fee and radio base station charges along with late payment charges. The Islamabad High Court, vide its Order dated, March 19, 2009, suspended the aforesaid impugned Order of the PTA subject to the payment of Rs.36.000 million by the Company (which is the Company's admitted liability owed to the PTA excluding late payment charges). Pending a final decision in this matter, no provision has been made by the Company for Rs.101.651 million in these financial statements.
- 33.2 The PTA issued a show cause notice to the Company, alleging that the Company has violated the AP Rules, 2004 and AP Regulations, 2005 in respect of reporting requirements and certain discrepancies in the data provided to the PTA under the said rules / regulations. The Company has taken strong exceptions to the allegations being unfounded and made in undue haste without affording the Company an opportunity to explain its position which could have avoided the need for issuance of a show cause notice to start with. In particular, the Company has stated that complete data was provided to the PTA and the PTA had no occasion to allege violation of the requirements of the rules / regulations. This was stated without prejudice to the Company's stance before the Supreme Court of Pakistan regarding the various of the AP Rules, 2004 and AP Regulations, 2005 under which the aforementioned show cause notice has been issued to the Company. As the amount cannot be ascertained no provision has been made by the Company for any liability that may arise as a result of this matter in these financial statements.
- 33.3 Wi-tribe Limited and Burraq Telecom Limited filed a suit in the Court of Senior Civil Judge, Islamabad, against the Company and Broadband Services (Private) Limited under Section 20 of the Arbitration Act, 1940, whereby the said companies highlighted certain disputes with the Company and requested that these disputes be referred to an Arbitrator for resolving the same, mainly arising from a Joint Venture Agreement executed between the said companies and the Company. The suit was later transferred to and disposed of by the Islamabad High Court, and the matter has been referred to the Arbitration Tribunal of the International Chamber of Commerce, Singapore. In the meantime, the Company has undertaken not to transfer directly or indirectly, the ownership, title and interest in the re-issued licenses and / or the spectrum, which is held either under the re-issued licenses or the original licenses as the case may be, to any third party for a period of six months from the date of the termination of the agreement. All the evidence has been recorded, written arguments have been filed and oral arguments by both sides have been heard by the Arbitrator. However, pending a final decision in this matter, no provision for any liability that may arise from the above has been made by the Company in these financial statements.
- 33.4 The Company filed a law suit against the Karachi Building Control Authority (KBCA) before the Court, for preventing their antennas from dismantling against notice issued by KBCA, dated February 26, 2006. The KBCA has instructed all cellular phone companies to regularize their antenna which involves obtaining an NOC from the KBCA, and a Stability Certificate within 15 days from the date of that notice, failing which the defendant has threatened to dimantle the antennas and / or take legal action. The Court has granted interim injunction and matter is pending for hearing of application. It is not possible at this juncture to assess and estimate the financial impact of the case in question. Hence, no provision for any liability that may arise as a result of this matter has been recorded by the Company in these financial statements.

For The Year Ended June 30, 2009

- A suit has been filed by a shareholder of the Company for the recovery of Rs.4.922 million along with mark up at the rate of 2% per annum above prevailing bank rate. It is claimed in the suit that the plaintiff suffered a loss while trading in the Company's shares in the capital market and requested for compensation. The Company is confident that the outcome of the case will be in its favour and, hence, no liability in this respect will arise. Accordingly, no provision has been made for the same in these financial statements.
- 33.6 The income tax assessments of the Company have been finalised up to and including the tax year 2008.

In respect of the assessment years 1999 - 2000 to 2002 – 2003, the Company was assessed partly under the presumptive tax regime and partly under the normal tax regime. Further, for assessment years 2001 – 2002 and 2002 – 2003, apart from taxation on historic basis, the tax authorities disallowed tax credit as well as the reinvestment allowance claimed by the Company on purchase of fixed assets. Tax demand in respect of these cases amounts to Rs.59.812 million. The Company has filed appeals against these cases with the Court, which are currently pending.

The income tax return filed by the Company for the tax year 2003 was subjected to tax audit. An Order has been passed by the Taxation Officer under section 122(1) of the Income Tax Ordinance, 2001, whereby income has been assessed at Rs.56.923 million against the reported tax loss of Rs.5,945 million. The Company has filed an appeal against the same before the ITAT which has decided the case against the Company, after admitting an adjustment of tax refundable, amounting to Rs.4.529 million, against tax demand of Rs.19.358 million thus creating a final tax demand of Rs.14.789 million. The Company has filed an appeal in the Court, which has not been heard to-date.

The income tax return filed by the Company for the year 2006 was subjected to tax audit. An Order has been passed by the Taxation Officer under Section 122 of the Income Tax Ordinance, 2001, whereby income has been assessed at Rs.2,686.760 against the reported tax loss of Rs.1,033.598 million resulting in a tax demand of Rs.940 million. The Company has filed an appeal against the same before the CIT(A), which is still pending.

The aggregate financial impact of the above matters on the tax provision made by the Company in the financial statements works out to be Rs.1,014.601 (2008: Rs.79.170) million. However, the management, based on the opinion of its tax advisors, is confident about the favourable outcome of the above matters and, hence, no additional provision has been considered necessary in these financial statements.

- 33.7 PTCL claim amounting to Rs.1,184.000 (2008: Rs.1,267.000) million in respect of monthly billing has not been acknowledged as debt by the Company. The Company maintains that the said amount is overbilled by the PTCL. Hence, no provision has been made against the same in these financial statements.
- 33.8 Contingencies in respect of matters relating to the PTCL have been disclosed in notes 14.2, 14.3, 14.7 and 29.1 to the financial statements. Pending resolutions of these matters no provision has been made against the amounts disclosed in these notes.
- 33.9 Contingency in respect of the PTA claim for APC for USF is disclosed in note 14.4 to the financial statements against which no provision has been made in these financial statements.
- 33.10 Contingency relating to accrued mark-up is disclosed in note 13.1 to the financial statements against which no provision has been made for the reason disclosed in the said note.

 | lune 30. | lune 30. |

2009

2008

Commi	tments	(Rupe	es in '000)
33.11	Counter guarantees given to banks	214,500	174,875
33.12	Commitments in respect of capital expenditure		136,000
33.13	Post dated cheques issued to the PTA	175,006	-

Notes to the Financial Statements For The Year Ended June 30, 2009

	Note	June 30, 2009 (Rupees	June 30, 2008 s in '000)
34. REVENUE – net		(
Turnover Trade discounts		3,578,250 (63,647) 3,514,603	1,986,163 (81,850) 1,904,313
Services rendered to the Contractor	23.2	276,870 3,791,473	1,904,313
35. DIRECT COSTS			
Interconnect charges – net Optical fiber network charges Internet bandwidth charges Network sites rent Network sites utilities and maintenance Insurance Annual license fee APC for USF Cost of cards sold Depreciation Amortisation Provision against other receivables considered doubtful Others	35.1 5.1.5 6	1,245,441 8,997 25,563 224,118 98,392 10,221 33,970 - 3,656 667,800 291,914 - 2,610,072	1,006,139 25,152 8,071 176,896 55,987 15,568 18,995 70,531 4,464 644,510 160,051 1,350 1,338 2,189,052
35.1 Cost of cards sold			
Opening stock Purchases Closing stock 36. DISTRIBUTION COSTS AND ADMINISTRATIVE EXPENSES		10,220 2,293 12,513 (8,857) 3,656	13,130 1,554 14,684 (10,220) 4,464
Salaries and other benefits Postage, telephone and telex Vehicles running and maintenance Travelling and entertainment Office security and maintenance Stationery Rent Utilities Insurance Legal and professional charges Auditors' remuneration Sales promotion and marketing Fee and subscription Depreciation Bad debts written off Provision for debts considered doubtful Provision for advances considered doubtful Loss on sale of fixed assets Others	36.2 5.1.5 10.1 11.3	250,602 4,198 25,867 15,317 9,598 6,781 55,847 28,767 2,570 30,383 3,451 150,360 2,948 3,020 9,608 20,349 2,645 92 379 622,782	293,861 3,227 26,305 13,222 5,787 7,642 54,137 21,532 8,666 9,450 3,115 118,052 4,144 19,994 - 10,000 - 845 599,979

For The Year Ended June 30, 2009

36.1 Include Rs.12.503 (2008: Rs.39.333) million in respect of gratuity expense for the year and Rs.3.371 (2008: Rs.0.651) million in respect of the Company's contribution towards provident fund.

		Note	June 30, 2009 (Rupees	June 30, 2008 in '000)
36.2	Auditors' remuneration		(наросо	555,
	Fee for the audit of annual financial statements Fee for the audit of consolidated financial statements Fee for the review of half yearly financial statements		1,750 350	1,250 250
	and other certifications Tax services Out-of-pocket expenses	-	1,010 26 315	1,060 240 315
37. OTHE	R OPERATING EXPENSES	=	3,451	3,115
Exc	change loss - net orkers' Welfare Fund	-	29,429 10,319	63,443
20 OTHE	D ODED ATINIC INICOME	-	39,748	63,443
	R OPERATING INCOME	11.1	12 666	14,717
Ma Ret	urk-up on loan to the Subsidiary Company ork-up on current accounts with related parties oturn on bank deposits and term deposit receipt in on sale of fixed assets	11.1	13,666 12,873 9,622	14,248
Site	e sharing income nortisation of deferred income on sale and lease		26,767 663	2,619 27,278 663
	back arrangements ovision against other receivables considered doubtful written back	14.8	5,245	-
Lia	vices provided to a related party bilities no longer payable-written back hers	-	1,156	14,400 14,641 121
39. FINAN	ICE COSTS	=	69,992	88,687
Int	erest / mark-up on: Long-term loans Redeemable capital Finance lease arrangements Short-term borrowings		122,596 173,169 5,769 2,856	114,816 164,237 16,096 3,340
	Short-term running finances Imputed interest on spectrum fee Bank charges	28	43,766 141,551 4,428 494,135	25,580 127,523 9,026 460,618
40. TAXA	TION			
	rrent ferred	-	(50,660) (50,660)	(9,522) 397,258 387,736

In view of tax losses and withdrawal of Section 113 of the Income Tax Ordinance, 2001 vide the Finance Act, 2008, no provision for current taxation has been made in these financial statements. Accordingly, the relationship between income tax expense and accounting profit is not required.

Notes to the Financial Statements For The Year Ended June 30, 2009

	Note	June 30, 2009 (Rupee	June 30, 2008 s in '000)
41. EARNINGS / (LOSS) PER SHARE – basic and diluted			
Profit / (loss) after tax for the year		44,068_	(506,160)
		Number	of shares
Weighted average number of shares		300,000,000	300,000,000
			pees)
Basic earnings / (loss) per share		0.15	(1.69)
There is no dilutive effect on the basic earnings / (loss) of the Company.			
more to the undustre effect on the state earnings / (1685) or the company).		June 30, 2009	June 30, 2008
42. CASH GENERATED FROM / (UTILISED IN) OPERATIONS		(Rupee	s in '000)
Profit / (loss) before taxation		94,728	(893,896)
Adjustments for non-cash charges and other items:			
Depreciation		670,820	664,504
Amortisation		291,914	160,051
Provision for gratuity		12,503	39,333
Finance costs		494,135	460,618
Gain arising from present value adjustment		-	(426,196)
Mark-up on loan from a subsidiary company		(13,666)	-
Mark-up on current accounts with related parties Provision for debts considered doubtful		(12,873)	10,000
Provision against other receivables considered doubtful		20,349	10,000
written back		(5,245)	1,350
Provision for advances considered doubtful		2,645	-
Bad debts written off directly		9,608	_
Loss / (gain) on sale of fixed assets		92	(2,619)
Amortisation of deferred income on sale and lease			
back arrangements		(663)	(663)
		1,469,619	906,378
Profit before working capital changes		1,564,347	12,482
(Increase) / decrease in current assets			
Stock-in-trade		1,363	2,910
Trade debts		(39,620)	(131,816)
Loans and advances		78,768	63,198
Deposits and prepayment Other receivables		2,421 (239,801)	2,840 99,341
Other receivables		(196,869)	36,473
Decrease / (increase) in trade and other payables		113,519	(255,657)
Cash generated from / (utilised in) operations		1,480,997	(206,702)
43. CASH AND CASH EQUIVALENTS			
Short-term investment	16	68,740	69,185
Cash and bank balances	17	9,587	35,436
		78,327	104,621

For The Year Ended June 30, 2009

44. REMUNERATION OF THE CHIEF EXECUTIVE, DIRECTOR AND EXECUTIVES

		2009		2	2008	
	Chief			Chief		
	Executive	Director	Executives	Executive	Director	Executives
		(Rs. in'00)	(Rs. in'000) -	
Managerial remuneration	5,806	3,871	44,916	5,806	3,833	50,134
Other perquisites and benefits:						
House rent	2,613	1,742	19,116	2,613	1,725	19,063
Medical	' -	29	664	_	17	488
Retirement benefits	_	322	2,404	_	83	373
Utilities	581	387	4,248	581	17	5,013
	3,194	2,480	26,432	3,194	1,842	24,937
	9,000	6,351	71,348	9,000	5,675	75,071
Number of persons	1	1_	43_	1_	1_	44

44.1 The Chief Executive Officer, a Director and some Executives of the Company are also provided with the free use of the Company maintained car and other benefits in accordance with their terms of service.

45.FINANCIAL RISK MANAGEMENT OBJECTIVES AND POLICIES

The Company's activities expose it to a variety of financial risks i.e. market risk, credit risk and liquidity risk. The risk is managed through monitoring and controlling activities which are primarily set up to be performed based on limits established by the management. The Board of Directors supervises the overall risk management approach within the Company.

45.1 Market risk

Market risk is the risk that fair value of future cash flows will fluctuate because of changes in market variables such as interest rates, foreign exchange rates and equity prices.

45.1.1 Interest rate risk

Interest rate risk is the risk that the fair value or future cash flows of the financial instruments will fluctuate because of changes in the market interest rates. As of June 30, 2009, the Company is exposed to such risk mainly in respect of long-term and short-term borrowings and short-term investments and loan.

Management of the Company estimates that 1% increase in the market interest rate, with all other factors remaining constant, would decrease the Company's profit by Rs.29.820 million and a 1% decrease would result in an increase in the Company's profit by the same amount. However, in practice, the actual results may differ from the sensitively analysis.

45.1.2 Foreign currency risk

Foreign currency risk is the risk that the fair value or future cash flows of a financial instrument will fluctuate because of the changes in foreign exchange rates. As of June 30, 2009, the Company is mainly exposed to such risk in respect of foreign receivables of Rs.192.658 (2008: Rs.19.346) million and foreign payables of Rs.539.118 (2008: Rs.488.483) million.

For The Year Ended June 30, 2009

45.1.3 Equity risk

Equity price risk is the risk of volatility in share prices resulting from their dependence on market sentiments, speculative activities, supply and demand for shares and liquidity in the market. As of June 30, 2009 the Company is not exposed to equity price risk.

45.2 Credit risk

Credit risk is the risk that counterparty will cause a financial loss for the Company by failing to discharge its obligations. The table below analyses the Company's maximum exposure to credit risk.

	June 30, 2009	June 30, 2008
	(Rupees	in '000)
Loans and advances	40,673	122,107
Deposits and prepayment	94,294	105,066
Trade debts	337,119	327,456
Accrued mark-up	100,182	73,642
Other receivables	794,544	731,134
Short-term investment	68,740	69,185
Bank balances	7,278_	32,106
	1,442,830	1,460,696

Concentration of credit risk exists when changes in economic or industry factors affect the group of counterparties whose aggregate credit exposure is significant in relation to the Company's total credit exposure. The Company's portfolio of financial assets is broadly diversified and transactions are entered into with diverse credit worthy counterparties thereby mitigating any significant concentration of credit risk.

The credit quality of financial assets that are neither past nor impaired can be assessed by reference to external credit ratings or to historical information about counterparty default rates as follows:

Trade debts Customers with no defaults in the past one year	337,119	327,456
Short-term investment A-3	68,740	69,185
Bank balances A1+	1,432	32,106
A1	5,762	32,100
A3	<u>84</u> 	32,106

45.3 Liquidity risk

Liquidity risk is the risk that the Company will not be able to meet its financial obligations as they fall due. The Company follows effective cash management and planning policy to ensure the availability of funds through committed credit facilities. At the balance sheet date, the Company has unavailed credit facility of Rs.7.257 (2008: Rs.0.772) million. The table below summarizes the maturity profile of the Company's financial liabilities based on contractual undiscounted payments:

For The Year Ended June 30, 2009

	Less				
	than 3	3 to 12			
	months	months	years upees in '000	5 years	Total
		(R	upees in '000))	
Long town loans	44 500	155 500	405 500		605 500
Long-term loans	44,500		495,500		695,500
Redeemable capital Liabilities against assets	-	320,900	600,000	_	1,128,960
subject to finance leases	5.844	26.032	1,868	_	33,744
Long-term deposits	-	,	66,137	_	66,137
Due to PTA	_	_	1,585,000	_	1,585,000
Trade and other payables		1,310,521	-		1,310,521
Accrued mark-up	106,290	-	-		106,290
Short-term running finances	-	392,691	-	-	392,691
					
June 30, 2009	156,634	2,413,704	2,/48,505		5,318,843
	Less				
		3 to 12	1 to 5		
	than 3 months	months	years	5 years	Total
	than 3 months	months	1 to 5 years upees in '000	5 years	Total
	than 3 months	months (R	years upees in '000))	
Long-term loans	than 3 months	months (R 64,000	years upees in '000 786,243		857,243
Redeemable capital	than 3 months	months (R 64,000	years upees in '000		
Redeemable capital Liabilities against assets	7,000	months (R 64,000 519,840	years upees in '000 786,243 1,128,960)) - -	857,243 1,648,800
Redeemable capital Liabilities against assets subject to finance leases	7,000	months (R 64,000 519,840 58,213	years upees in '000 786,243 1,128,960 23,139)) - -	857,243 1,648,800 95,476
Redeemable capital Liabilities against assets subject to finance leases Long-term deposits	7,000	months (R 64,000 519,840 58,213	years upees in '000 786,243 1,128,960 23,139 78,003	- - - - -	857,243 1,648,800 95,476 78,003
Redeemable capital Liabilities against assets subject to finance leases Long-term deposits Due to PTA	7,000 - 14,124	months (R 64,000 519,840 58,213 -	years upees in '000 786,243 1,128,960 23,139	- - - - -	857,243 1,648,800 95,476 78,003 1,585,000
Redeemable capital Liabilities against assets subject to finance leases Long-term deposits Due to PTA Trade and other payables	7,000 - 14,124	months (R 64,000 519,840 58,213	years upees in '000 786,243 1,128,960 23,139 78,003	- - - - -	857,243 1,648,800 95,476 78,003 1,585,000 1,197,002
Redeemable capital Liabilities against assets subject to finance leases Long-term deposits Due to PTA Trade and other payables Accrued mark-up	7,000 - 14,124	months (R 64,000 519,840 58,213 - - 1,197,002	years upees in '000 786,243 1,128,960 23,139 78,003 1,585,000	- - - - -	857,243 1,648,800 95,476 78,003 1,585,000 1,197,002 136,646
Redeemable capital Liabilities against assets subject to finance leases Long-term deposits Due to PTA Trade and other payables Accrued mark-up Short-term borrowings	7,000 - 14,124	months(R 64,000 519,840 58,213 - 1,197,002 - 64,289	years upees in '000 786,243 1,128,960 23,139 78,003 1,585,000	- - - - -	857,243 1,648,800 95,476 78,003 1,585,000 1,197,002 136,646 64,289
Redeemable capital Liabilities against assets subject to finance leases Long-term deposits Due to PTA Trade and other payables Accrued mark-up	7,000 - 14,124	months (R 64,000 519,840 58,213 - - 1,197,002	years upees in '000 786,243 1,128,960 23,139 78,003 1,585,000	- - - - -	857,243 1,648,800 95,476 78,003 1,585,000 1,197,002 136,646

Effective interest / mark-up rates for the financial liabilities are mentioned in the respective notes to the financial statements.

45.4 Fair value of financial instruments

Fair value is the amount for which an asset could be exchanged, or a liability settled, between knowledgeable willing parties in an arms length transaction.

The carrying values of all financial assets and liabilities reflected in the financial statements approximate their fair values.

For The Year Ended June 30, 2009

45.5 Capital management

The Company's objective when managing capital is to safeguard the Company's ability to remain as a going concern and continue to provide returns for shareholders.

The Company monitors capital using a gearing ratio, which is debt divided by total capital plus debt as follows:

	June 30, 2009	June 30, 2008
	(Rupees	s in '000)
Long-term loans Redeemable capital Obligation under finance leases Due to PTA Debt	695,500 1,128,960 33,744 1,585,000 3,443,204	857,243 1,648,800 95,476 1,585,000 4,186,519
Issued, subscribed and paid-up capital Accumulated loss Total capital	3,000,000 (161,181) 2,838,819	3,000,000 (263,254) 2,736,746
Capital and debt	6,282,023	6,923,265
Gearing ratio	54.81%	60.47%

46. TRANSACTIONS WITH RELATED PARTIES

The related parties include a Subsidiary Company, entities having directors in common with the Company, major shareholders of the Company, directors and other key management personnel and retirement benefit plans. Transactions with related parties, other than those disclosed elsewhere in the financial statements are as under: **Subsidiary Company**

Supernet Limited Services rendered Services received Repayment of short term loan Markup charged during the year	10,463 9,776 79,543 13,666	22,857 9,300 60,700 14,717
Entities having directors in common with the Company		
Pakcom Limited Services rendered Services received Mark-up charged during the year	62,756 94,412 12,873	21,062 28,288
Arfeen International (Private) Limited Sale of fixed assets Payments made on behalf of the Company Payments made by the Company Repayment of long-term loan Markup charged during the year	1,400 5,809 2,290 6,000 3,778	1,265 34 - 6,225
Total Telecom Limited Payments made by the Company Payments made on behalf of the Company (Repayment) / receipt of long-term loan Markup charged during the year	18 1,184 (91,743) 2,510	536,143 56,166

For The Year Ended June 30, 2009

	June 30, 2009 (Rupees i	June 30, 2008 n '000)
Chaman Investment (Private) Limited Services received	2,574	-
World Trade Center (Private) Limited Services received	60,366	-
Envicrete Limited Sale of fixed assets	38	-
Grand Leisure Corporation (Private) Limited Services rendered	51	-
Provident Fund Contribution during the year	3,371	651

46.1 Balance outstanding with related parties have been disclosed in the respective notes to the financial statements.

47. CORRESPONDING FIGURES

The following major corresponding figures have been reclassified for the purposes of better presentation:

From	То	Rs. in '000
Other receivables	Trade and other payables	9,836
Trade debts	Long-term deposits	2,102
Other receivables	Accrued mark-up Trade and other payables	38,722 5,159
Accrued mark-up	Trade and other payables	20,916
Direct costs	Trade and other payables	27,278

48. DATE OF AUTHORISATION FOR ISSUE

These financial statements were authorised for issue on October 09, 2009 by the Board of Directors of the Company.

49. GENERAL

Figures have been rounded off to the nearest thousand rupees.



ANNUAL REPORT 2009



Consolidated Financial Statements

TELECARD ANNUAL REPORT 2009

Auditor's Report to the Members



Ernst & Young Ford Rhodes Sidat Hyder

Chartered Accountants Progressive Plaza, Beaumont Road P.O. Box 15541, Karachi 75530, Pakistan

Tel: +9221 3565 0007 Fax: +9221 3568 1965 www.ey.com

We have audited the annexed consolidated financial statements comprising consolidated Balance Sheet of **Telecard Limited** (the Company) and its Subsidiary Company (together referred to as Group) as at 30 June 2009 and the related consolidated profit and loss account, consolidated cash flow statement and consolidated statement of changes in equity together with the notes forming part thereof, for the year then ended. We have also expressed separate opinions on the financial statements of the Company and its Subsidiary Company. These consolidated financial statements are the responsibility of the Group's management. Our responsibility is to express an opinion on these consolidated financial statements based on our audit.

Our audit was conducted in accordance with the International Standards on Auditing and accordingly included such tests of accounting records and such other auditing procedures as we considered necessary in the circumstances.

- (a) as disclosed in note 7 to the accompanying consolidated financial statements, intangible assets include a sum of Rs.86.585 million on account of borrowing costs capitalized during the year. In accordance with International Accounting Standard (IAS) 23 "Borrowing Costs", only those borrowing costs which are directly attributable to the acquisition, construction or production of a qualifying asset are eligible for capitalization. However, the said sum relates to those frequencies which have become operational in previous years and, as such, do not qualify for capitalization under the said IAS.
 - Has such borrowings costs not been capitalised as aforesaid, profit before taxation for the current year and intangible assets would have been lower by Rs.81.173 (net of amortisation of Rs.5.412) million each;
- (b) as disclosed in note 7.2 to the accompanying consolidated financial statements, the Group revalued one of the frequencies of Wireless Local Loop licenses (intangible asset) on 30 June 2008. However, the said value has not been determined with reference to an "active market", as defined in IAS-38 "Intangible assets" and, as the said IAS require, under such circumstances, the asset in question should have been carried at its cost less any accumulated amortization and impairment losses.
 - Had the Group not revalued the above referred frequency, carrying value of intangible assets, surplus on revaluation of intangible assets, and deferred tax would have been lower by Rs.1,338.565 million, Rs.870.067 million and Rs.468.498 million, respectively.
- (c) as disclosed in note 29.1, amount due to Pakistan Telecommunication Authority (PTA) of Rs.1,585.500 million at the end of the current year, in respect of licence and related frequencies acquired by the Group, is due by March 2010, after a moratorium of four years granted by the PTA to the Wireless Local Loop Operators in April 2006. The said sum is shown in the accompanying consolidated financial statements as a non-current liability for the reasons disclosed by the management in the above referred note, as opposed to reflecting the same as a current liability in accordance with the aforesaid letter of the PTA.

Had the Group disclosed the above liability under current liabilities, the same would have increased by Rs.1,585.500 million whereas non-current liabilities would have decreased by the same sum, with no effect on net profit for the year;

Except for the effects of the matters discussed in the paragraphs (a) to (c) above, in our opinion, the consolidated financial statements present fairly the financial position of Telecard Limited and its Subsidiary Company as at 30 June 2009 and the results of their operations for the year then ended.

without qualifying our opinion, we draw attention to the:

i) contents of notes 15.2(a) and 15.3 to the accompanying consolidated financial statements in respect of the lawsuit filed by the Group during the year ended 30 June 2000 in the High Court of Sindh (the Court) with regard to the recovery of Karachi Relief Rebate, Interconnect discount and other related amounts from Pakistan Telecommunication Company Limited (PTCL). On an application filed by the Group, the Court passed an interim order in favour of the Group and appointed a firm of Chartered Accountants to determine the actual amount due from the PTCL in this regard. The said firm submitted its report to the Court during the year ended 30 June 2002, containing various amounts determined under various alternatives, for the period commencing January 1997 to August 2001. Accordingly, pending a final decision by the Court in this matter, no provision for any amount that may not be recoverable has been made in the accompanying consolidated financial statements;

TELECARD ANNUAL REPORT 2009

Auditor's Report to the Members



Ernst & Young Ford Rhodes Sidat Hyder Chartered Accountants

Progressive Plaza, Beaumont Road P.O. Box 15541, Karachi 75530, Pakistan

Tel: +9221 3565 0007 Fax: +9221 3568 1965 www.ey.com

ii) contents of note 15.2(b) to the accompanying consolidated financial statements with regard to a lawsuit filed by the PTCL against the Group during the year ended 30 June 2002. Pending a decision of the Court in this respect, the Group has not made any provision for the amount claimed by the PTCL in the accompanying consolidated financial statements;

- iii) contents of note 15.4 to the accompanying consolidated financial statements in respect of the PTA's claim for Access Promotion Contribution for Universal Service Fund of Rs.769.506 million, out of which the Group paid a sum of Rs.181.636 million to the PTA during the current year under protest. The Islamabad High Court, however, decided the case in favour of the PTA during the current year. As a result, the Group has filed an appeal in the Supreme Court of Pakistan, and, hence, pending a final decision in this matter, no adjustment has been made to the above referred sum of Rs.181.636 million shown by the Group under other receivables (note 15.4) nor any provision has been made for the remaining sum of Rs.587.870 in the accompanying consolidated financial statements;
- iv) contingencies disclosed in notes 34.1 to 34.7 to the accompanying consolidated financial statements, the ultimate outcome of which cannot presently be determined and, hence, pending the resolution thereof, no provision has been made for the same in the accompanying consolidated financial statements; and
- v) contents of note 14.1 to the accompanying consolidated financial statements in respect of additional mark-up claimed by the Group from a commercial bank which has been accrued by the Group in the accompanying consolidated financial statements.

Chartered Accountants

Audit Engagement Partner's Name: Pervez Muslim

Date: October 09, 2009

Place: Karachi

Consolidated Balance Sheet

As At June 30, 2009

	Note	June 30, 2009 (Rupees	June 30, 2008 in '000)
ASSETS		(,
NON-CURRENT ASSETS Fixed assets Property, plant and equipment	6	3,316,309	4,025,648
Intangible assets	7	4,449,069 7,765,378	4,654,275 8,679,923
Long term loans and advances Long-term deposits	8 9	7,135 <u>58,555</u> 7,831,068	7,880 67,509 8,755,312
CURRENT ASSETS Communications stores Stock-in-trade Trade debts Loans and advances Deposits and prepayment Accrued mark-up Other receivables Taxation – net Short term investment Cash and bank balances	10 11 12 13 14 15 16 17	110,705 8,857 694,282 30,941 51,576 61,891 981,794 229,234 75,555 10,310 2,255,145	71,441 10,220 770,853 26,672 62,572 48,587 732,032 205,627 69,185 39,102 2,036,291
TOTAL ASSETS		10,086,213	10,791,603
EQUITY AND LIABILITIES			
SHARE CAPITAL AND RESERVES Share capital Authorised 400,000,000 (2008: 400,000,000) Ordinary shares of Rs.10 each Issued, subscribed and paid-up	19	<u>4,000,000</u> 3,000,000	4,000,000
Accumulated loss		(16,639)	(209,981)
Accumulated loss		2,983,361	2,790,019
SURPLUS ON REVALUATION OF INTANGIBLE ASSET - net of tax	20	870,067	928,072
NON-CURRENT LIABILITIES Long term loan Redeemable capital Liabilities against assets subject to finance leases Advance from a Contractor Long term deposits Deferred liabilities Due to employees Deferred taxation Due to Pakistan Telecommunication Authority (PTA)	21 22 23 24 25 26 27 28 29	499,500 600,000 1,868 276,874 66,137 27,280 39,361 164,306 1,428,378	854,243 1,128,960 23,139 618,503 78,003 26,345 55,323 141,555 1,286,827
CURRENT LIABILITIES Trade and other payables Accrued interest / mark-up Short term borrowings Short term running finances	30 31 32	1,428,378 3,103,704 1,497,234 109,516 - 407,783	1,448,316 162,042 64,289 292,436
Current maturities of long term liabilities	33	1,114,548 3,129,081	893,531 2,860,614
CONTINGENCIES AND COMMITMENTS	34	-,,	, ,
TOTAL EQUITY AND LIABILITIES		10,086,213	10,791,603

The annexed notes from 1 to 50 form an integral part of these consolidated financial statements.

Chief Executive

63

Consolidated Profit and Loss Account For The Year Ended June 30, 2009

	Note	June 30, 2009 (Rupees	June 30, 2008 in '000)
REVENUE – net	35	4,406,184	2,759,005
Direct costs	36	(3,045,528)	(2,738,414)
GROSS PROFIT		1,360,656	20,591
Distribution costs and administrative expenses Gain arising from present value adjustment Other operating expenses Other operating income	37 38 39	(723,232) (40,625) 71,194 (692,663)	(687,430) 426,196 (65,470) 74,747 (251,957)
OPERATING PROFIT / (LOSS)		667,993	(231,366)
Finance costs	40	(508,351)	(478,281)
PROFIT / (LOSS) BEFORE TAXATION		159,642	(709,647)
Taxation	41	(24,305)	310,748
NET PROFIT / LOSS FOR THE YEAR		135,337	(398,399)
EARNINGS / (LOSS) PER SHARE - Basic and diluted (Rupees)	42	0.45	(1.33)

The annexed notes from 1 to 50 form an integral part of these consolidated financial statements.

Consolidated Cash Flow Statement

For The Year Ended June 30, 2009

Note		June 30, 2008 es in '000)
	(кирс	C3 III 000)
CASH FLOWS FROM OPERATING ACTIVITIES		
Cash generated from / (used in) operations	1, 578,349	(264,940)
Income tax paid	(23,449)	(50,162)
Finance costs paid	(419,326)	(457,577)
Retirement benefits paid	(50,291)	(4,265)
Loans to employees – net	(27)	(254)
Long-term advances and deposits	5,301	4,212
Net cash inflow from / (used in) operating activities	1,090,557	(772,986)
CASH FLOWS FROM INVESTING ACTIVITIES		
Capital expenditure	(153,054)	(282,523)
Sale proceeds of fixed assets	3,887	10,648
Net cash used in investing activities	(149,167)	(271,875)
CASH FLOWS FROM FINANCING ACTIVITIES		
Advance from a Contractor	(276,870)	830,608
(Repayment of) / proceeds from long-term finances - net	(683,083)	117,974
Proceeds from short-term finances - net	51,058	47,208
Repayment of obligations under finance lease	(61,732)	(98,442)
Net cash (used in)/inflow from financing activities	(970,627)	897,348
NET DECREASE IN CASH AND CASH EQUIVALENTS		
DURING THE YEAR	(29,237)	(147,513)
CASH AND CASH EQUIVALENTS AT THE BEGINNING		
OF THE YEAR	108,287	255,800
CASH AND CASH EQUIVALENTS AT THE END OF THE YEAR	79,050	108,287

The annexed notes from 1 to 50 form an integral part of these consolidated financial statements.

Consolidated Statement of Changes in Equity For The Year Ended June 30, 2009

	Share capital	Revenue reserve (Accumulated	
	Issued, subscribed and paid-up	loss) / Unappropriated profit (Rs. in '000)	Total
		(13. 111 000)	
Balance as at June 30, 2007	3,000,000	188,418	3,188,418
Net loss for the year	-	(398,399)	(398,399)
Balance as at June 30, 2008	3,000,000	(209,981)	2,790,019
Transfer from surplus of revaluation of fixed assets -net of tax	-	58,005	58,005
Net profit for the year	-	135,337	135,337
Balance as at June 30, 2009	3,000,000	(16,639)	2,983,361

The annexed notes from 1 to 50 form an integral part of these consolidated financial statements.

Chief Executive

For The Year Ended June 30, 2009

1. THE GROUP AND ITS OPERATIONS

The Group comprises of:

- Telecard Limited Holding Company
- Supernet Limited Subsidiary Company

Telecard Limited (the Company) was incorporated in Pakistan on October 29, 1992 as a public limited company. The shares of the Company are listed on the Karachi and Islamabad Stock Exchanges. The Company is licensed to provide fully integrated telecommunication services, including basic wireless telephony, long distance and international services and payphones. The Company holds 100% equity of Supernet Limited.

Supernet Limited is engaged in providing satellite and microwave communication services e.g. internet, radio links, Single Channel Per Carrier (SCPC), Time Division Multiple Access (TDMA), etc. and sale and installation of related equipment and accessories.

The registered office of the Group is located at World Trade Centre, 75, East Blue Area, Fazal-ul-Haq Road, Islamabad.

2. STATEMENT OF COMPLIANCE

These consolidated financial statements have been prepared in accordance with approved accounting standards as applicable in Pakistan. Approved accounting standards comprise of such International Financial Reporting Standards (IFRS) issued by the International Accounting Standards Board (IASB) as are notified under the Companies Ordinance, 1984, provisions of and directives issued under the Companies Ordinance, 1984. In case requirements differ, the provisions or directives of the Companies Ordinance, 1984 shall prevail.

3. BASIS OF PREPARATION

These consolidated financial statements have been prepared under the historical cost convention except for a financial liability in respect of spectrum fee which has been carried at fair value (note 29), certain employees' benefits which have been carried at present value (note 26) and one of the frequencies of Wireless Local Loop (WLL) licenses (intangible asset) carried at the revalued amount (note 7).

4. BASIS OF CONSOLIDATION

These consolidated financial statements comprise the financial statements of the Company and its Subsidiary Company, Supernet Limited prepared using uniform accounting policies. The assets, liabilities, income and expenses of the Subsidiary Company have been consolidated on a line by line basis. Inter-group transactions and balances have been eliminated for the purpose of consolidated.

5. SUMMARY OF SIGNIFICANT ACCOUNTING POLICIES

5.1 Standards, interpretations and amendments to published approved accounting standards that are not yet effective

The following revised standards and interpretations with respect to approved accounting standards as applicable in Pakistan would be effective from the dates mentioned below against the respective standards or interpretations:

For The Year Ended June 30, 2009

Standard or Interpretation	Effective date (accounting periods beginning on or after)
IAS 1 - Presentation of Financial Statements (Revised)	January 01, 2009
IAS 23 - Borrowings Costs (Revised)	January 01, 2009
IAS 27 - Consolidated and Separate Financial Statements (Amended)	July 01, 2009
IAS 32 - Financial Instruments: Presentation -	
Amendments regarding Puttable Financial Instruments	January 01, 2009
IAS 39 - Financial Instruments: Recognition and measurement -	
Amendments regarding Eligible Hedge Items	July 01, 2009
IFRS 2 - Share Based Payment –	
Amendments regarding Vesting Conditions and Cancellations	
IFRS 3 – Business Combinations (Revised)	July 01, 2009
IFRS 7 - Improving disclosures about Financial Instruments (Amended)	January 01, 2009
IFRS 8 – Operating Segments	January 01, 2009
IFRIC 15 - Agreements for the Construction of Real Estate	January 01, 2009
IFRIC 16 – Hedges of a Net Investment in a Foreign Operation	October 01, 2008
IFRIC 17 – Distributions of Non-cash Assets to owners	July 01, 2009
IFRIC 18 - Transfers of Assets from Customers	July 01, 2009

The Group expects that the adoption of the above standards and interpretations will not have any material impact on the Group's financial statements in the period of initial application other than to the extent of certain changes and/or enhancements in the presentation and disclosures in the consolidated financial statements resulting form the application of International Accounting Standard (IAS) 1. The revised IAS 1 was issued in September 2007 and becomes effective for financial years beginning on or after January 01, 2009. The standard separates owner and non-owner changes in equity. The statement of changes in equity will include only details of transactions with owners, with non-owner changes in equity presented as a single line. In addition, the standard introduces the statement of comprehensive income: it presents all items of recognised income and expense, either in one single statement, or in two linked statements. The Group is still evaluating whether it will have one or two statements.

In addition to the above, amendments to various accounting standards have also been issued by IASB as a result of its annual improvement project. Such amendments are generally effective for accounting periods beginning on or after January 01, 2009. The Group expects that the adoption of the above standards and interpretations will not have any material impact on the Group's consolidated financial statements in the period of initial application.

5.2 Adoption of new accounting standards

During the year, the Group has adopted following new and amended IFRS and IFRIC interpretations:

- IFRS 7 Financial Instruments: Disclosures
- IFRIC 12 Service concession arrangements
- IFRIC 13 Customer loyalty programs; and

IFRIC 14 - IAS 19 - The limit on defined benefit asset, minimum funding requirement and their interactions

Adoption of these standards and interpretations does not have any material effect on the consolidated financial statements of the Group except for certain additional disclosures in respect of IFRS 7 included in the relevant notes to the consolidated financial statements.

For The Year Ended June 30, 2009

5.3 Significant accounting estimates and judgments

The preparation of consolidated financial statements in conformity with approved accounting standards requires the use of certain critical accounting estimates. It also requires management to exercise its judgments in the process of applying the Group's accounting policies. Estimates and judgments are continually evaluated and are based on historic experience and other factors, including expectations of future events that are believed to be reasonable under the circumstances. Revisions in accounting estimates are recognized in the period in which the estimate is revised and in any future periods affected.

In the process of applying the Group's accounting policies, management has made the following estimates and judgments which are significant to the consolidated financial statements:

Mataa

	notes
Determining the residual values and useful lives of fixed assets	5.4, 6 & 7
Impairment of	
· fixed assets	5.4, 6 & 7
· Trade debts	5.7 & 11
Recognition of tax and deferred tax	5.14, 28 & 41
Accounting for staff retirement benefits	5.13 & 26

5.4 Fixed assets

5.4.1 Property, plant and equipment Owned

These are stated at cost less accumulated depreciation and impairment, if any, except for freehold land, which is stated at cost.

Depreciation is calculated on a straight-line method over the estimated useful life of the asset. The rates used are stated in note 6.1 to the consolidated financial statements. Depreciation on additions is charged for the full month in the month of addition and no depreciation is charged in the month of deletion.

Maintenance and normal repairs are charged to profit and loss account as and when incurred. Major renewals and improvements are capitalised and the assets so replaced, if any, are retired.

Gain and loss on disposal of assets is taken to the profit and loss account except for gain on sale and leaseback transactions, which is deferred and amortised over the lease term of the asset.

Leaser

Assets held under finance leases are initially recorded at the lower of the present value of minimum lease payments under the lease agreements and the fair value of the leased assets. The related obligations under the leases less financial charges allocated to future periods are shown as a liability.

The financial charges are allocated to accounting periods in a manner so as to provide a constant periodic rate of interest on the outstanding liability.

Depreciation is charged at the same_rates as charged on the Group's owned assets.

For The Year Ended June 30, 2009

Capital work-in-progress

Capital work-in-progress is stated at cost less impairment in value, if any. It consists of expenditure incurred and advances made in respect of fixed assets in the course of their erection, installation and acquisition.

5.4.2 Intangible assets

The costs of license to provide telecommunication services and computer softwares are classified as intangible assets. There are stated at cost / revalued amount less accumulated amortisation and impairment, if any. Amortisation is charged to income using straight line method over the useful economic life of intangible assets.

Goodwill

Goodwill represents the excess of the cost of the acquisition over the fair value of identifiable net assets of the Subsidiary Company at the date of acquisition. Impairment testing is performed annually in respect of the same.

5.4.3 Surplus on revaluation of intangible assets

The surplus arising on revaluation of intangible is credited to the "surplus on revaluation of intangible assets" shown below equity in the balance sheet in accordance with the requirements of section 235 of the Companies Ordinance, 1984. The said section was amended through the Companies (Amendment) Ordinance, 2002 and accordingly the Group has adopted the following accounting treatment of amortisation on revalued assets, keeping in view the Securities and Exchange Commission of Pakistan's SRO 45(1)/2003 dated January 13, 2003:

- amortisation on assets which are revalued is determined with reference to the value assigned to such assets on revaluation and amortisation charge for the year is taken to the profit and loss account; and
- an amount equal to incremental amortisation for the year net of deferred taxation is transferred from "surplus on revaluation of intangible assets" to accumulated profit through statement of changes in equity to record realization of surplus to the extent of the incremental amortisation charge for the year.

5.4.4 Impairment

The carrying values of the Group's assets are reviewed for impairment at each reporting date when events or changes in circumstances indicate that the carrying value may not be recoverable. If any such indication exists, and where the carrying values exceed the estimated recoverable amount, the assets a re written down to their recoverable amount.

5.5 Communication stores

These are valued at the lower of cost determined on the first-in first-out method and net realisable value. Items-in-transit are stated at cost comprising invoice value plus other charges paid thereon up to the balance sheet date.

For The Year Ended June 30, 2009

5.6 Stock in trade

Stock in trade comprises of internet and computer memory cards. These are valued at lower of cost and net realizable value. Cost is determined on first-in-first out basis except for stock in transit which is stated at invoice price plus other charges paid thereon up to the balance sheet date.

5.7 Trade debts and other receivables

These are recognised and carried at original invoice amount less an allowance for any uncollectible amounts. An estimate for doubtful debts is made when collection of the amount is no longer probable. Bad debts are written-off when identified.

5.8 Cash and cash equivalents

Cash and cash equivalents comprise cash at banks, cash in hand and short-term investments, maturing within three months.

5.9 Trade and other payables

Liabilities for trade and other amounts payable are carried at cost, which approximates its fair value.

5.10 Provisions

Provisions are recognised when the Group has a present obligation (legal or constructive) as a result of a past event, it is probable that an outflow of resources embodying economic benefits will be required to settle the obligation and a reliable estimate can be made of the amount of obligation.

5.11 Financial instruments

Financial assets and financial liabilities are recognised at the time when the Group becomes a party to the contractual provisions of the instrument. Financial assets are derecognised at the time when the Group loses control of the contractual rights that comprise the financial assets. Financial liabilities are derecognised at the time when they are extinguished i.e., when the obligation specified in the contract is discharged, cancelled, or expired. Any gains or losses on derecognition of financial assets and financial liabilities are taken to profit and loss account currently.

5.12 Offsetting financial assets and financial liabilities

A financial asset and a financial liability is offset and the net amount is reported in the balance sheet, if the Group has a legally enforceable right to set-off the recognised amounts and intends either to settle on a net basis or to realise the asset and settle the liability simultaneously.

5.13 Employees' benefits

Gratuity Fund

The Group operates an unfunded gratuity scheme for its employees under "Workmen Category". Provision is made annually, to cover obligations under the plan, by way of a charge to profit and loss account, calculated in accordance with the actuarial valuation using "projected Unit Credit Method". Actuarial gains or losses are recognised over the expected average remaining working lives of the employees participating in the plan.

For The Year Ended June 30, 2009

Provident Fund

The Group operates a recognised provident fund scheme for its employees. Equal monthly contributions are made, both by the Group and the employees, to the fund at the rate of 8.33% of basic salary.

Compensated absences

The Group accounts for these benefits in the period in which the absences are earned. A provision is made for the estimated liability for annual leave as a result of services rendered by employees up to the balance sheet date.

5.14 Taxation

Current

The Group falls under the final tax regime under Sections 148 and 169 of the Income Tax ordinance, 2001, to the extent of sales of imported finished goods. Provision for taxation on other sources of revenue is based on taxable income at the current rates of taxation after taking into account tax credits and tax rebates available, if any.

Deferred

Deferred tax is recognised, proportionate to sales under final tax regime and normal tax regime, using the liability method, on all major temporary differences at the balance sheet date between the tax base of assets and liabilities and their carrying amounts for financial reporting purposes. Deferred tax assets are recognised only to the extent that it is probable that future taxable profit will be available against which the assets can be utilised.

Deferred income tax assets and liabilities are measured at the tax rates that are expected to apply to the period when the asset is realised or the liability is settled, based on tax rates (and tax laws) that have been enacted or substantively enacted at the balance sheet date.

The carrying amount of deferred income tax assets is reviewed at each balance sheet date and reduced to the extent that it is no longer probable that sufficient taxable profit will be available to allow all or part of the deferred income tax asset to be utilised.

5.16 Foreign currency translation

Transactions in foreign currencies are recorded in the presentation / functional currency, which is Pak Rupees, at the rate ruling at the date of the transaction. Monetary assets and liabilities denominated in foreign currencies are translated at the rate of exchange ruling at the balance sheet date. Non-monetary assets and liabilities are measured using exchange rates that existed when the values were determined. All differences are taken to the profit and loss account.

5.17 Finance costs

Finance costs incurred to finance the acquisition of various licenses from Pakistan Telecommunication Authority (PTA) and the construction and installation of network assets are capitalised up to the time such assets get ready for intended use. All other finance costs are recognised as expense in the period in which they are incurred.

For The Year Ended June 30, 2009

5.18 Revenue

Revenue from wireless payphone cards is recognised as the related units/credits are consumed by customers. The unutilised units/credits are carried in the balance sheet as unearned income.

Revenue from wireline payphone cards and from revenue sharing arrangements is recognised upon sale of cards to customers (i.e. not on card utilisation basis) due to limitations of the Group's information system to track the utilisation of cards by the customers. However, as the revenue from above is not significant in relation to the total revenue of the Group, the management believes that the overall impact of following the above accounting policy on the consolidated financial statements would not be material.

Revenue from post paid packages is recognised on accrual basis.

Revenue from connection fee is recognised on sale of connection.

Revenue from incoming calls from local network as well as Long Distance International (LDI) network is recognised at the time the call is terminated over the Group's network.

Revenue from broadband / data networking services is recognised upon the rendering of such services.

Return on bank balances is accrued using effective interest method.

Revenue from sale of equipment is recognised when equipment is dispatched to customers.

5.18 Interconnect charges and liability

Interconnect charges on all units / credits consumed in respect of wireless payphones are booked as liability on the basis of corresponding bills from interconnect partners except for the cases where management believes, based on its information system and records, that interconnect charges are over billed by the interconnect partners, in that case the liability is recorded on the basis of the Group's information system and records.

Pakistan Telecommunication Company Limited (PTCL) interconnect charges in respect of wireline payphones at fixed rates on all cards sold is booked as liability whether or not corresponding bills are received. The balance over the bills received is treated as provision available to meet liability on untendered cards.

5.19 Related party transactions

Transactions with related parties are entered into at arm's length.

5.20 Dividend and other appropriation of reserves

These are recognised in the period in which such dividend and appropriations are approved by the Board of Directors.

Notes to the Consolidated Financial Statements For The Year Ended June 30, 2009

-		I		ŏ	COST			ACCI	ACCUMULATED DEPRECIATION	PRECIATION	7	WRITTEN DOWN VALUE
		Note	As at July 01, 2008	Additions/ Transfers*	(Disposals)	As at June 30, 2009	Rate/ period	As at July 01, 2008	For the (On year disposal) / (Adjustment)** (transfers)*	(On disposal), * (transfers)*	As at / June 30, * 2009	As at), June 30, 2009
lune	June 30, 200 <u>9</u>			(ks. in '000))	-			(ks. in '000)	(1900), נ		
S	Owned											
	Freehold land		3,020	•		3,020	1	1		1	1	3,020
	Leasehold land	6.1.1	3,900		1	3,900	13 yrs	3,900	1	1	3,900	
	Leasehold improvements		3,653			3,653	20%	3,380	168	1	3,548	105
	Building on freehold land		625		1	625	20 yrs	218	31	1	249	376
	Apparatus, plant and equipment	6.1.2 & 6.1.3 5,791,020	5,791,020	140,063 176,315*	(626)	6,106,439	5-33% 2	5-33% 2,660,275	752,615 (22,626)**	(40) 67,112*	3,457,336	2,649,103
	Sign boards		30,875	1	1	30,875	25%	29,119	1,835	1	29,600	1,275
	Furniture, fixtures and office equipment	nent	52,169	3,891	(162)	55,898	10%	28,732	4,189 4,189 7,710)**	(77)	30,134	25,764
	Computers and related accessories		59,523	5,610	(166)	64,967	20%	53,796	7,440 7,440 7,945)**	(151)	55,140	9,827
	Vehicles	6.1.5	20,066	35 8,386*	(6,795)	21,692	20%	14,375	3,008 (620)**	(4,761) 5,683*	17,685	4,007
			5,964,851	149,599 184,701*	(8,082)	6,291,069		2,793,795	769,286 (33,255)**	(5,029) 72,795*	3,597,592	2,693,477
ت	Leased											
	Apparatus, plant and equipment	6.1.2	347,912	. (176,315)*		171,597	10-33%	116,596	17,184 18,555**	. (67,112)*	85,223	86,374
	Vehicles		12,418	*(986,8)	ı	4,032	20%	9,514	328 (1,109)**	. (5,683)*	3,050	982
			360,330	.(184,701)*		175,629	1	126,110	17,512 (17,446)**	.(72,795)*	88,273	87,356
			6,325,181	149,599	(8,082)	6,466,698		2,919,905	786,798 (15,809)**	(5,029)	3,685,865	2,780,833

During the current year, the Group carried out an exercise to reconcile the subsidiary record of its fixed assets with the general ledger. As a result of this exercise, depreciation for the current year has been adjusted by Rs.15.809 million, representing excess depreciation charged in prior years.

For The Year Ended June 30, 2009

204,159 240,948*

		COST	T:			AC	ACCUMULATED DEPRECIATION	DEPRECIATIO	z	WKILIEN DOWN VALUE
	As at July 01, 2007	Additions/ (transfers)*	(Disposal)	As at June 30, 2008	Rate/ period	As at July 01, 2007	For the year	(On disposal) / (transfers)*	As at () / June 30, ()* 2008	As at 0, June 30, 2008
lune 30, 2008		(Ks. in '000))				(Ks.	(Ks. in '000)		
Owned										
Freehold land	3,020	•	•	3,020	1	ı	ı	•	ı	3,020
Leasehold land	3,900	•	٠	3,900	13 yrs	3,750	150	•	3,900	1
Leasehold improvements	3,653	•	٠	3,653	20%	3,200	180	•	3,380	273
Building on freehold land	625	•	•	625	20 yrs	187	31	•	218	407
Apparatus, plant and equipment	5,145,407	434,114 211,499*	ı	5,791,020	5-33%	5-33% 1,874,468	683,472	102,335*	2,660,275	3,130,745
Sign boards	30,875	•	•	30,875	25%	26,527	2,592	•	29,119	1,756
Furniture, fixtures and office equipment	49,031	3,138	•	52,169	10%	24,542	4,190	1	28,732	23,437
Computers and related accessories	51,847	9/9//	•	59,523	20%	45,487	8,309	•	53,796	5,727
Vehicles	10,451	179	(20,013)	20,066	20%	6,557	1,531	(11,984)	14,375	5,691
	5,298,809	445,107 240,948*	(20,013)	5,964,851	 .	1,984,718	700,455	(11,984)	2,793,795	3,171,056
Leased										
Apparatus, plant and equipment	559,411	- (211,499)		347,912	10-33%	173,496	45,435	. (102,335)*	116,596	231,316
Vehicles	41,824	43*	ı	12,418	20%	22,576	5,209	. (18.271)*	9,514	2,904
	601,235	(240,948)		360,330		196,072	50,644	.(120,606)*	126,110	234,220
	5,900,044	204,159	(20,013)	6,325,181	1	2,180,790	751,099	(11,984)	2,919,905	3,405,276

For The Year Ended June 30, 2009

6.1.1 This represents cost incurred by the Group in acquiring leasehold land from the Karachi Municipal Corporation for a period of thirteen years for constructing a Time Tower thereon. The underlying lease agreement is in the name of Arfeen International (Private) Limited, a related party.

6.1.2 These include:

6

- **6.1.2.1** Line Protection Units, costing Rs.22.206 (2008: Rs.22.206) million, having a net book value of Rs.2.066 (2008: Rs.3.319) million, installed by the Group at the PTCL Exchanges throughout the country for the protection of wireline connections.
- **6.1.2.2** Equipment, costing Rs.2,140,398 (2008: Rs.2,061.370) million, having a net book value of Rs.527.777 (2008: Rs.812.069) million, which are in the possession of the customers of the Group in the ordinary course of business.
- **6.1.2.3** Outdoor payphone units, having an aggregate cost of Rs.248.983 (2008: Rs.248.983) million, with a net book value of Rs.19.539 (2008: Rs.24.524) million, installed by the Group at various locations throughout the country in the ordinary course of business.

6.1.3 The following fixed assets were disposed off during the year:

Description	Cost	Accumulated Depreciation	Written down value	Insurance claims /sale proceeds	Gain/Loss on disposal	Mode of sale	Particulars of buyers
			(Rs. in '000)			
WLL equipment	959	40	919	700	(219)	Insurance claim	EFU Insurance - Karachi
Furniture and fixtures	162	77	85	120	35	Insurance claim	EFU Insurance - Karachi
Computers	166	151	15	38	23	Negotiation	Envicrete Limited, a related party - Karachi
Vehicles							
Honda Civic	1,523	734	789	703	(86)	Negotiation	Taimur Khattak, Ex-employee - Karachi
Honda Civic	1,283	919	364	355	(9)	Negotiation	Arfeen International (Private) Limited, a
							related party - Karachi
Honda City	842	519	323	179	(144)	Negotiation	Arfeen International (Private) Limited, a
							related party - Karachi
Suzuki Cultus	569	418	151	403	252	Negotiation	Arfeen International (Private) Limited, a
							related party - Karachi
Suzuki Cultus	668	479	189	218	29	Negotiation	Arfeen International (Private) Limited, a
							related party - Karachi
Suzuki Cultus	569	351	218	245	27	Negotiation	Arfeen International (Private) Limited, a
							related party - Karachi
Toyota Corolla	368	368	-	526	526	Negotiation	Imran Khan - Islamabad
Nissan Sunny	973	973	-	400	400	Negotiation	Imran Saeed - Islamabad
	6,795	4,761	2,034	3,029	995		
June 30, 2009	8,082	5,029	3,053	3,887	(834)		
June 30, 2008	20,013	11,984	8,029	10,648	2,619		

6.1.4 The cost of fully depreciated assets as at June 30, 2009 is Rs.1,064.628 (2008: Rs.893.498) million.

	Note	June 30, 2009	June 30, 2008
		(Rupee	es in '000)
5.1.5	Depreciation for the year has been allocated as follows:		

Direct costs	36	765,572	727,996
Distribution costs and administrative expenses	37	5,417	23,103
		770,989	751,099

For The Year Ended June 30, 2009

		Owned equipment (note 6.2.1)	Direct <u>overheads</u> Ru	Advances to <u>suppliers</u> pees in '000	Leased _equipment	Total
6.2	Capital work-in-progress					
	As at July 01, 2008	523,557	9,820	16,495	70,500	620,372
	Additions during the year	-	-	13,586	-	13,586
	Transfer to apparatus, plant and					
	equipment	(83,892)	(9,820)	(4,770)	-	(98,482)
	Transfer from advances to owned					
	equipment	9,136	-	(9,136)	-	-
	Transfer from leased to owned					
	network projects	30,500	-	-	(30,500)	-
	June 30, 2009	<u>479,301</u>		16,175	40,000	535,476
	June 30, 2008	523,557	9,820	16,495	70,500	620,372

^{6.2.1} Included herein is an aggregate sum of Rs.21.015 (2008: Rs.69.904) million, representing wireless payphone units that would be activated upon issuance of connections to customers.

7. INTANGIBLE ASSETS

		CO	ST / REVALUA	TION		ACCUMULATE	D AMORTIS	ATION	WRITTEN DOWN VALUE
	Note	As at July 01, 2008	Addition during the year	As at June 30, 2009	Period yrs	As at July 01, 2008	For the year	As at June 30, 2009	As at June 30, 2009
June 30, 2009			-kupees in 100	0			kupees in	'000	
WLL Licenses	7.1 & 7.2	5,042,755	86,585	5,129,340	20 yrs	483,488	290,366	773,854	4,355,486
LDI License	7.3	29,029	-	29,029	20 yrs	4,127	1,548	5,675	23,354
Computer softwa	are	38,515	323	38,838	5 yrs	38,329	200	38,529	309
Goodwill		116,536	-	116,536	-	46,616	-	46,616	69,920
		5,226,835	86,908	5,313,743	_	572,560	292,114	864,674	4,449,069

^{*}This represents borrowing cost capitalized during the current year. As of June 30, 2009, aggregate borrowing costs capitalised by the group amounted to Rs.373.852 (2008: Rs.287.267) million.

	As at July 01, 2007	COST / REVA Revaluation during the year	ALUATION Addition during the year	As at June 30, 2008	Period yrs	ACCUMULAT As at July 01, 2007	ED AMORTI For the year	SATION As at June 30, 2008	WRITTEN DOWN VALUE As at June 30, 2008
l 20, 2000		Rupees i	in '000				Rupees in	'000	
June 30, 2008									
WLL Licenses	3,517,851	1,427,803	97,101	5,042,755	20 yrs	324,984	158,504	483,488	4,559,267
LDI License	29,029	-	-	29,029	20 yrs	2,580	1,547	4,127	24,902
Computer software	38,515	-	-	38,515	5 yrs	37,928	401	38,329	186
Goodwill	116,536	-	-	116,536	-	46,616	-	46,616	69,920
	3,701,931	1,427,803	97,101	5,226,835		412,108	160,452	572,560	4,654,275

^{*}This includes a sum of Rs.82.126 million, representing borrowing costs capitalized by the group during the year.

For The Year Ended June 30, 2009

- 7.1 This represents cost of non-exclusive licenses granted by the PTA to the Group for providing certain telecommunication services in the specified regions of the country and for establishing, maintaining and operating a telecommunication system, in accordance with the terms and conditions of the licenses. The licenses are effective for a period of 20 years, commencing August 04, 2004.
- 7.2 On June 30, 2008, the Group revalued one of the frequencies of WLL licenses to Rs.1,530 million, equivalent to US\$22.500 million, maintaining that the said value represented the fair value of licenses of the above referred frequency. The value of such frequency was based on a valid subsisting offer based on the then market value of the frequency.

The said revaluation resulted in a surplus on revaluation of Rs.1,428 million, representing the difference between the fair value and the carrying value of the above frequency of Rs.102 million in the books of the Group.

Had there been no revaluation, the written down value of intangible assets would have been Rs.3,040.275 (2008: Rs.3,156.366) million.

7.3 This represents cost of non-exclusive license granted by the PTA to the Group for providing the LDI telecommunication services in the country for a period of 20 years, commencing July 27, 2004.

	, ,	, ,	0 ,	
		Note	June 30, 2009 (Rupees i	June 30, 2008 n '000)
7.4	Amortisation for the year has been allocated as follows:		, sp	
	Direct cost	36	292,098	160,452
	Distribution costs and administrative expenses	37	16 292,114	160,452
8. LON	G-TERM LOANS AND ADVANCES			
L	oans - secured, considered good	Г		
	Executives	8.1, 8.2 & 8.3	80	242
	Employees	8.1	122	88
	Recoverable within one year shown under current assets	_	202	330
	Executives		-	(42)
	Employees		(10)	(75)
		12	(10)	(117)
Α	dvances – secured		192	213
	Considered good Pakistan Telecommunication Company Limited		6,943	7,667
	Considered doubtful Provision for advances considered doubtful	37	772 (772)	
			-	-
		-	6,943	7,667
		=	7,135	7,880

8.1 These are interest free personal loans given to the executives and employees of the Group, in accordance with the terms of their employment. The loans are recoverable in monthly installments over a maximum period of eighteen months and are secured against employees' gratuity balances.

Long-term loans have not been discounted to their present value as the financial impact thereof is not considered material by the management.

		Note	June 30, 2009 (Rupees	June 30, 2008 in '000)
8.2 Reconciliation of Opening balanc Disbursements Repayments	the carrying amount of loans to executi e	ves	242 - (162) 80	677 200 (635) 242
8.3 The maximum aggi (2008: Rs.0.664	egate amount due from the executives at th) million.	ne end of any	y month during the	year was Rs.0.802
9. LONG-TERM DEPOSIT Security deposits				
Considered go Line deposit Rented pren Others	s – PTCL		49,786 6,089 1,665	49,366 5,326 -
Leasing compar Refundable with	ies iin one year shown under current assets	13	21,432 (20,417) 1,015	40,153 (27,336) 12,817
			58,555	67,509
Considered dou Provision for de	btful posits considered doubtful	37	692 (692)	
10. COMMUNICATION S	TORES		58,555	67,509
Stores Provision for slow r	moving communication stores	10.1	115,834 (6,081) 109,753	67,913 (3,521) 64,392
Consumables			952 110,705	7,049 71,441
	nst slow moving stores: he beginning of the year he year	36	3,521 2,560 6,081	3,521 3,521
11.TRADE DEBTS				
Unsecured				
Considered go	od			
Due from re Others	lated parties	11.1	7,514 686,768 694,282	35,144 735,709 770,853
Considered dou Provision for de	btful bts considered doubtful	11.2	153,708 (153,708)	118,851 (118,851)
			694,282	770,853

			Note	June 30, 2009 (Rupees in	June 30, 2008 (000)
11.1	Due from related parties			, .,	,
	Pakcom Limited Arfeen International (Private) Limited Grand Leisure Corporation (Private) Lin Envicrete Limited World Trade Center (Private) Limited	nited	_	5,998 426 751 326 13	34,193 276 526 136 13
11.2	Provision for debts considered doubtful	:	_	7,514	35,144
	Opening balance Charge for the year		37	118,852 34,856 153,708	99,677 19,174 118,851
11.2	As at June 30, 2009, the ageing analysis of	unimpaired tra	de debts is as fol	lows:	
		Total 	Neither past due nor impaired (Rupe	Past due but > 30 days upto 2 years es in '000)	2 – 3 years
	June 30, 2009	694,282	400,695	261,645	31,942
	June 30, 2008	770,853	360,380	362,565	47,908
	oans - unsecured, considered good Current portion of long-term loans				
Ac	Executives Employees dvances – unsecured		8	10 10	5,271 5,313
	Considered good				
	Executives Employees Suppliers Considered doubtful		12.1	1,106 8,414 21,411 30,931	1,158 3,210 16,991 21,359
	Suppliers Provision for advances considered doubted	btful	12.2	13,103 (13,103) - 30,931	10,458 (10,458) - 21,359
12.1	The maximum aggregate amount due from Rs.1.759 (2008: Rs.1.759) million.	the executives	at the end of any	30,941	26,672
12.2	Provision for advances considered doub	otful:			
	Opening balance Charge for the year	37		10,458 2,645	3,000

For The Year Ended June 30, 2009

13. DEPOSITS AND PREPAYMENT	Note	June 30, 2009 (Rupees	June 30, 2008 s in '000)
Deposits			
Considered good:			
Current portion of long-term lease deposits	9	20,417	27,336
Margin against guarantee		3,521	11,350
WLL deposit paid to PTCL		3,787	3,787
Earnest money		1,721	2,217
Others		1,102	978
Considered doubtful:	_		
Earnest money		1,770	1,770
Provision for doubtful deposits		(1,770)	(1,770)
	_		
		30,548	45,668
Prepayment			
Rent		20,666	16,605
Insurance		145	188
Others	_	217	111
	=	51,576	62,572
14. ACCRUED MARK-UP			
Due from a bank	14.1	48,587	48,587
Mark-up on current accounts with related parties		13,304	-
	_	61,891	48,587
	=		

14.1 This represents amount due from a commercial bank in respect of funds raised through Term Finance Certificates, held by the said bank since April 20, 2005 whereas mark-up paid to the Group, commenced August 01, 2005. A claim in respect of the above was lodged by the Group with the bank during the year ended June 30, 2005, which is pending settlement therewith. The management is currently making necessary efforts to recover the aforesaid mark-up and is, therefore, confident about the recovery of the same.

Further, during the year ended June 30, 2008, an additional claim of Rs.194.494 million has been lodged by the Group with the said bank as compensation for delay in the receipt of the above referred amount. However, the management has not accrued the same in these consolidated financial statements as a matter of prudence.

15. OTHER RECEIVABLES

Considered good

Related parties	15.1	79,494	45,440
Others:			
Pakistan Telecommunication Company Limited			
Karachi Relief Rebate	15.2	651,541	651,541
Interconnect discount	15.3	28,701	28,701
		680,242	680,242
Pakistan Telecommunication Authority	15.4	181,636	_
Augere Pakistan (Private) Limited	15.5	27,417	-
Claim against a bank	15.6	998	998
Insurance claims		11,785	5,232
Others		222	120
		902,300	686,592
	Balance c/f	981,794	732,032

For The Year Ended June 30, 2009

		Note	June 30, 2009 (Rupee	June 30, 2008 s in '000)
.		Balance b/f_	981,794	732,032
Consid	lered doubtful			
	Due from PTCL	15.7	10,361	10,361
	Due from Zonal employees		16,176	21,530
	Others		7,603	4,068
			34,140	35,959
	Provision for other receivables considered doubtful	15.8	(34,140)	(35,959)
		-	981,794	732,032
15.1	Related parties	-		
	Pakcom Limited		78,499	44,662
	Envicrete Limited		419	381
	Grand Leisure Corporation (Private) Limited	_	576	397
		=	79,494	45,440

- 15.1.1 The above amounts due from related parties represent current account balances which are recoverable on demand. These carry mark-up rates of KIBOR + 3.75% per annum.
- 15.2 (a) In the interest of public safety, the Government of Pakistan (GoP) is empowered to close transmission of all messages / services, subject to certain conditions. Section 54 of the Pakistan Telecommunication (Reorganization) Act 1996, states that the GoP can do so "provided that the GoP may compensate any licensee whose facilities or services are affected by any action under that section". Under these powers, the GoP shut down the service of the Group from July 1995 to January 1997. The Group served a notice to the GoP for compensation and as a quid pro quo and in consideration of the Group having agreed to withdraw its claim, the GoP offered the Karachi Relief Rebate Package. This arrangement was duly approved by the Cabinet and announced, on behalf of GoP, by the PTA.

As per the award of the GoP, the PTCL started paying the Karachi Relief Rebate up to June 30, 1998 and thereafter, unilaterally, the PTCL decided to discontinue payments against the said package.

During the year ended June 30, 2008, the Group filed a law suit against the PTCL in the High Court of Sindh (the Court) for the recovery of Rs.71.276 million accrued up to October 1999 and consequential losses thereon, aggregating to Rs.2,261.924 million. The Court, during the year ended June 30, 2002, on an application filed by the Group, passed an interim order in favor of the Group and appointed a firm of Chartered Accountants for the determination of the actual amount receivable (final sum) from the PTCL. The said firm calculated the relief rebate and interconnect discount in accordance with the direction of the Court, containing various amounts determined under various alternatives, for the period commencing January 1997 to August 2001.

The Group contends that the relief rebate allowed to it through the PTA's letter, dated January 20, 1997, is of a continuing nature as no cessation date is mentioned in that letter. The Group further contends that the relief package was approved by the GoP after negotiations between the GoP and the Group.

As the Court already passed an interim order in August 2001 in favor of the Group and in light of the above, the management of the Group is confident that the recovery of the amount accrued to date would be as prayed by the Group.

For The Year Ended June 30, 2009

The total amount due to be recovered on account of relief rebate amounts to Rs.698.690 million up to June 30, 2006. On a prudent basis, the Group accrued relief package up to June 30, 2005, aggregating to Rs.651.541 million, after which the practice of accruing the said relief was discontinued. In the view of the legal advisor of the Group, the Group has a strong case and the likelihood of the Group loosing the case is remote. Hence, the management is confident about the realization of the said amount together with the amount receivable from the PTCL in respect of wireline and multi-metering of Rs.48.598 million and Rs.18.287 million, respectively, as disclosed in note 29.1 to the consolidated financial statements and considers the recovery of these sums to be virtually certain. Accordingly, it has not made any provision against the above referred sums, pending a final decision by the Court in this matter.

(b) During the year ended June 30, 2002, the PTCL filed a law suit against the Group for the recovery of Rs.334.313 million, alleging and disputing the relief rebate claimed / adjusted by the Group. In the opinion of the legal advisor of the Group, if it is decided by the Court that the Group is not entitled to the Karachi Relief Rebate and the decision in this case is against the Group, then the Group would have to pay only the above amount on account of Karachi Relief Rebate. If, however, it was concluded by the Court that the relief rebate is applicable, then, no amount would be liable to be paid by the Group to the PTCL but in fact the Group would be entitled to recover certain amounts as claimed in the law suit, discussed in (a) above. As per the above-referred legal advisor, there is likelihood that the Plaintiff will not succeed in its claim in this suit. Accordingly, pending the decision of the Court in this respect, the Group has not made any provision for the aforesaid claim in these consolidated financial statements.

The Court, in its order dated June 25, 2003, ordered the Group not to create third party interest on its fixed assets as well as undertakings except in the ordinary course of business till the disposal of this case.

- 15.3 This represents the amount of interconnect discount which is subject to the determination of the final sum, as stated in note 15.2 (a) above. The Group is confident that it will recover the entire amount of interconnect discount from the PTCL and, hence, no provision has been made thereagainst in these consolidated financial statements.
- In March 2007, the PTA issued show cause notices to eight telecom companies, including the Group, in 15.4 respect of Access Promotion Contribution (APC) for Universal Service Fund (USF) under the AP Rules, 2004 and AP Regulations, 2005. In case of the Group, the amount demanded was Rs.29.473 million. The Group responded to the show cause notice and appeared before the Authority through its Counselor, contending that the AP Rules, 2004 and the AP Regulations, 2005 were ultra vires and were of no legal effect whatsoever. During the year ended June 30, 2008, the PTA issued a final determination, upholding the said show cause notice and demanded the amount therein. A stay order against the PTA determination was obtained by the Group through the Islamabad High Court and repatriation was filed against the PTA and others. During the current year, the Islamabad High Court decided the case in favour of the PTA. The Group as a result thereof has filed an appeal in the Supreme Court of Pakistan, which is in the initial stages of hearing. Further, the PTA billed a sum of Rs.740.033 million in respect of services utilised by the Group during the current year against which the Group paid a sum of Rs.181.636 million under protest. Pending a final decision in this matter, the Group has recorded the said sum as due from the PTA under other receivables and has not adjusted the same nor any provision has been made for the remaining sum of Rs.587.870 million in these consolidated financial statements as management is confident that it will succeed in recovering the above referred sum.
- 15.5 This represents current account balance with the Contractor, discussed in note 24.
- 15.6 This represents amount due from a bank in respect of the PTCL bills paid by the Group to the bank but were not passed over to the PTCL by the bank. The Group has filed a lawsuit in the Court for the recovery of Rs.0.998 million (2008: Rs.0.998 million) and damages, aggregating to Rs.8.245 million, against the bank. Accordingly, pending a final decision by the Court in this regard, no provision has been made for the above referred sum in these consolidated financial statements.
- 15.7 This represents amount over billed by the PTCL in respect of optical fibre lines based on the rates applicable during the relevant billing periods. A claim in respect of the above is pending settlement. However, pending the settlement, as a matter of prudence, the management has made full provision against the above claim.

TELECARD ANNUAL REPORT 2009

Notes to the Consolidated Financial Statements

For The Year Ended June 30, 2009

		Note	June 30, 2009 (Rupees	June 30, 2008 s in '000)
15.8	Provision for other receivables considered doubtful			
	Opening balance (Provision written back) / charge for the year	36 & 39 _ =	39,385 (5,245) 34,140	34,609 1,350 35,959
16. TAXA	TION – net			
	dvance income tax - net come tax refundable	_	229,234	198,524 7,103
		=	229,234	205,627
17. SHOR	T-TERM INVESTMENT			
	to maturity rm deposit receipts	17.1	75,555	69,185
17.1	Represent term deposit receipts, having face value of Rs. accrued thereon of Rs.0.740 (2008: 1.185) million, place months per annum. These carry mark-up rate of 12% and 3	d with comme	rcial banks for a	period of 3 to 6
18. CASH	AND BANK BALANCES			
Ca	ash in hand		2,310	4,592
Ca	ash at banks:			
	In current accounts Local currency Foreign currency		2,555 253 2,808	11,243 19,786 31,029
	In savings accounts Local currency	18.1 _	5,192 10,310	3,481 39,102
18.1	These carry mark-up at rates, ranging between 2.05% and	5% (2008: 2.05	5% and 2.15%) p	er annum.

19. ISSUED, SUBSCRIBED AND PAID-UP CAPITAL

June 30, June 30, 2009 2008 Number of Shares

Ordinary shares of Rs.10 each

300,000,000 300,000,000 fully paid in cash 3,000,000 3,000,000

19.1 As at the end of the current year, 8,929,649 (2008: 8,929,649) Ordinary shares of Rs.10 each, amounting to Rs.89,296,490, were held by the related parties.

TELECARD ANNUAL REPORT 2009

Notes to the Consolidated Financial Statements

20. SURPLUS ON REVALUATION OF INTANGIBLE ASSETS – net of tax	Note	June 30, 2009 (Rupees	June 30, 2008 in '000)
Surplus on revaluation of WLL licenses Related deferred tax liability	28	1,338,565 (468,498) 870,067	1,427,803 (499,731) 928,072
20.1 Reconciliation of the carrying amount of surplus on revaluation of intangible assets	-		
Balance at the beginning of the year Revaluation during the year		1,427,803 -	- 1,427,803
Transfer to unappropriated profit in respect of incremental amortisation		(89,238)	-
Gross surplus	-	1,338,565	1,427,803
Related deferred tax liability Balance at the beginning of the year Revaluation during the year Incremental amortisation charged during the year		(499,731) - 31,233 (468,498) 870,067	(499,731) (499,731) 928,072
21. LONG-TERM LOANS			
Secured			
From banks and financial institutions Local currency loan – I Local currency loan – II Local currency loan – IV	21.1 21.2 21.3	35,000 225,000 400,000 66,500	49,000 275,000 400,000 68,000
Unsecured		726,500	792,000
From related parties Arfeen International (Private) Limited Total Telecom Limited	21.4	35,500 	41,500 91,743 925,243
Current maturity of local currency loans shown under current liabilities	33	(262,500) 499,500	(71,000) 854,243

- 21.1 This represents a local currency loan obtained by the Group from an investment Company for a period of six years, including one year grace period. It is repayable in ten equal half yearly installments, commencing December 01, 2006. The loan carries mark up rate of six months KIBOR + 3.75% (2008: six months KIBOR + 3.75%) per annum, payable half yearly and is secured against first pari passu charge over the present and future movable assets of the Group to the extent of Rs.94.000 (2008: Rs.94.000) million.
- 21.2 This represents a local currency loan obtained by the Group from a commercial bank for a period of five years, inclusive of eighteen months grace period. It is repayable in eight equal semi annual installments, commencing July 24, 2008. The loan carries mark-up rate of six months KIBOR + 3.5% (2008: six months KIBOR + 3.5%) per annum. It is secured against pari passu charge over the present and future fixed assets of the Group to the extent of Rs.467.000 (2008: Rs.467.000) million.

For The Year Ended June 30, 2009

- 21.3 This represents a local currency loan obtained by the Group from a commercial bank for a period of five years, inclusive of eighteen months grace period. It is repayable in eight equal semi annual installments, commencing November 23, 2009. The loan carries mark-up of six month KIBOR + 2.1% (2008: six months KIBOR + 2.1%) per annum. It is secured against ranking charge over all present and future fixed assets, excluding land and building, aggregating to Rs.534.000 (2008: Rs.534.000) million.
- 21.4 This loan carries markup at the rate of 15% (2008: 15%) per annum, and is repayable on demand.

22. REDEEMABLE CAPITAL	Note	June 30, 2009 (Rupees	June 30, 2008 in '000)
Secured			
Term Finance Certificates Current maturity shown under current liabilities	22.1 33	1,128,960 (528,960)	1,648,800 (519,840)
,	_	600,000	1,128,960

22.1 This represents listed Term Finance Certificates issued by the Group to various financial institutions, trusts and general public for the purposes of acquiring radio spectrum frequencies from the PTA and expanding / upgrading new WLL network.

These are redeemable in ten unequal semi-annual installments, commencing November 2005 with a semi-annual payment of mark-up at a rate of six months KIBOR + 3.75% (2008: six months KIBOR + 3.75%) per annum. These are secured against a first specific charge over the fixed assets of the Group, aggregating to Rs.1,800.000 (2008: Rs.1,600.000) million and specific charge over the intangible assets (excluding 3.5 Ghz frequency spectrum) procured from the PTA.

23. LIABILITIES AGAINST ASSETS SUBJECT TO FINANCE LEASES

The Group has entered into finance lease agreements with various leasing companies, modarbas and commercial banks in respect of payphones and ancillary equipment, WLL equipment and vehicles. Taxes, repairs, replacements and insurance cost are borne by the lessee. The effective rates used as the discounting factor range between 13% and 21.14% (2008: 11% and 18.48%) per annum. The Group may exercise the option to acquire the assets at the end of the lease term by adjusting security deposit, placed with the lessors, against the residual value. The lease rentals are payable in equal monthly installments.

The amount of future minimum lease payments together with their present value and the periods during which they fall due are as follows:

as ionovs.		June	30, 2009	June	30, 2008
			Present value		Present value
		Minimum	of minimum	Minimum	of minimum
	Note	lease payments	lease payments	lease payments	lease payments
			(Rs. in	'000)	
June 30, 2009		-	-	81,120	72,337
June 30, 2010		32,682	31,876	22,027	21,296
June 30, 2011		1,899	1,868	1,869	1,843
Total minimum lease payments		34,581	33,744	105,016	95,476
Financial charges allocated to future periods	5	(837)	-	(9,540)	-
Present value of minimum lease paymen	ts	33,744	33,744	95,476	95,476
Current maturity shown under current liabilities	33	(31,876)	(31,876)	(72,337)	(72,337)
		1,868	1,868	23,139	23,139

For The Year Ended June 30, 2009

		Note	June 30, 2009 (Rupees	June 30, 2008 in '000)
24. ADVA	NCE FROM A CONTRACTOR		(наров)	000,
Uı	nsecured			
	Advance from a Contractor Adjustable within one year shown under current liabilities	24.1 & 24.2 33	553,738 (276,864)	830,608 (212,105)
	,	_	276,874	618,503
24.1	This represents an advance received from a Contractor during million, in respect of broadband wireless internet services the Coperiod commencing July 01, 2008 to June 30, 2011. As a resu income during the current year on account of the above referred end of the current year.	roup agreed to prov lt, a sum of Rs.276	vide to the said Cor .870 million has b	ntractor during the een recognised as
24.2	Reconciliation of carrying amount of advance from a Con	tractor		
	Balance at the beginning of the year Received during the year		830,608	- 830,608
	Taken into income during the year	35 _	(276,870)	
		=	553,738	830,608
25. LONG	-TERM DEPOSITS			
Se	ecurity deposits			
	Distributors		12,435	18,746
	Indoor Call Point holders		34,892	38,761
	Others	_	18,810 66,137	20,496 78,003
26. DEFER	RRED LIABILITIES	=	337137	7.0,000
		26.1	27.200	25.602
	aff gratuity eferred income on sale and lease back arrangements	26.1	27,280	25,682 663
De	eleffed income off-sale and lease back affangements	_	27,280	26,345
26.1	Reconciliation of the carrying amount of staff gratuity:	=	27,200	20,5 :5
	Balance at the beginning of the year		25,682	5 <i>7,</i> 455
	Charge for the year		13,185	44,820
	Transferred to due to employees		- (4.4. 5.0.7)	(73,572)
	Payments during the year	_	(11,587)	(3,021)
			27,280	25,682

in respect of current year would not be materially different from the amount that would have been determined by the Actuary.

27. DUE TO EMPLOYEES

Amount due to employees	27.1	53,709	73,572
Current portion shown under current liabilities	33	(14,348)	(18,249)
·		39,361	55,323

27.1 This represents the outstanding balance of gratuity payable to the employees under "Non-Workmen Category" as a result of the introduction of a loyalty drawing program by the Group during the year ended June 30, 2008. According to the program, the Group froze the balance on account of gratuity existed up to March 31, 2008 to such employees and transferred the balance from staff gratuity to due to employees amounting to Rs.73.572 million. The balance is payable to employees in 48 equal monthly installments. If for any reason, the employment ceases at any time prior to 48 months, the amount of un-drawn installments shall stand forfeited.

For The Year Ended June 30, 2009

	Note	June 30, 2009	June 30, 2008
28. DEFERRED TAXATION		(Rupees	s in '000)
Deferred tax credits arising on:	_		
Accelerated tax depreciation		446,408	544,977
Amortisation of intangible assets		241,501	155,617
Leases		32,674	73,147
Surplus on revaluation of intangible assets	20	468,498	499,731
·	_	1,189,081	1,273,472
Deferred tax debits arising from:	Г		
Retirement benefits		(26,815)	(9,771)
Provisions		(95,483)	(49,101)
Tax losses brought forward		(902,477)	(1,073,045)
	_	(1,024,775)	(1,131,917)
		164,306	141,555
29. DUE TO PAKISTAN TELECOMMUNICATION AUTHORITY	=		
Balance at the beginning of the year	29.1	1,286,827	1,585,500
Present value adjustment	29.2	-	(426,196)
,		1,286,827	1,159,304
Imputed interest charged to profit and loss account	29.2 & 40	141,551	127,523
	_	1,428,378	1,286,827

This represents the balance of spectrum fees, due to PTA in respect of the license and related frequencies acquired by the Group, as referred to in note 7. The PTA later granted a moratorium of 4 years to the WLL industry including the Group for the payment of balance of the spectrum fees. Accordingly, total amount of Rs.1,585,500 million is not payable before March 2010, carrying no interest. However, along with the industry the Group is currently negotiating the payment terms with the PTA such as to bring the same in line with the principles adopted for fees payable by Cellular Mobile Operators. The Group accompanied by other telecommunication companies is of the considered judgement that the said amount will on a worse case basis become payable in 10 yearly instalments, commencing in March 2010. Therefore, in view of this it is reasonable to classify this liability as non-current.

The spectrum fee has been discounted to present value of future cash flows, using an effective interest rate of 11% per annum.

30. TRADE AND OTHER PAYABLES

Trade	_		
Pakistan Telecommunication Company Limited - net	30.1	128,186	148,424
ZTE Corporation Limited		41,482	39,948
Alcatel Lucent Pakistan Limited		487,800	409,200
Bills payable		-	52,065
Others		161,675	139,666
	_	819,143	789,303
Other payables	_	·	
Related parties	30.2	42,472	78,116
Pakistan Telecommunication Authority		121,728	120,436
Advance from customers		99,261	225,904
Unearned income from wireless payphone cards		169,677	51,331
Accrued liabilities		48,013	47,760
Unclaimed dividend		6,216	9,216
Sales tax – net		46,023	11,510
Income tax deducted at source	30.3	131,766	114,129
Workers' Welfare Fund		11,196	-
Provident fund		269	-
Others		1,470	611
	_	678,091	659,013
88	_	1,497,234	1,448,316
	-		

For The Year Ended June 30, 2009

			June 30, 2009	June 30, 2008
30.1	This is stated net of the following:		(Rupee	s in '000)
	Wireless Payphone Service (WPS)	30.1.1	412,614	552,986
	WPS - under protest	30.1.1	(100,000)	(100,000)
	LL & LDI charges		(159,568)	(259,814)
	Wire line	15.2(a)	(48,598)	(48,325)
	Multi-metering	15.2(a)	(18,287)	(18,287)
	Others		42,025	21,864
		_	128,186	148,424

30.1.1 During the year ended June 30, 2007, the PTCL submitted an application in the Court of Senior Civil Judge, Islamabad, for arbitration in respect of resolution of disputes relating to WPS, claiming a sum of Rs.968.000 million on account of air time charges, line rent and access charges and Rs.276.000 million in respect of leased line charges from the Group. Further, during the current year, the PTCL raised a bill for Rs.74.753 million for current year charges. Hence, total amount claimed by the PTCL as at June 30, 2009 amounted to Rs.1,318.753 (2008: Rs.1,244.000) million. However, the management, while acknowledging the liability to the extent of Rs.583.248 (2008: Rs.552.986) million does not accept liability for the remaining sum of Rs.735.505 (2008: Rs.692.000) million and has not recorded the same in these consolidated financial statements. In this respect, the Group, during the year ended June 30, 2007, paid a sum of Rs.100.000 million to the PTCL under protest to ensure uninterrupted WPS.

During the year ended June 30, 2008, a notice was served by the PTCL to the Group, stating that unless the above referred sum was paid, the PTCL would suspend the WPS service to the Group. The Group approached the Court in this matter, praying the declaration of the above referred notice as unlawful, and seeking at the same time, a permanent injunction, restraining the PTCL from suspending the said service. The Court issued an Order, dated February 26, 2008 and instructed the Group to pay Rs.17.000 million per month to the PTCL irrespective of the amount invoiced by the PTCL, with the said amount subject to final determination upon completion of the arbitration process. Based on said Order, the Group has paid a sum of Rs.170.000 million to PTCL for the period commencing July 2008 to February 2009. Thereafter, the Group has stopped paying the said amount to the PTCL, contending that average billing of PTCL for the current year is only Rs.2.520 million.

30.2 Related parties

World Trade Center (Private) Limited 17,526 Total Telecom Limited 12,844 Pakcom Limited - Envicon (Private) Limited 52 Arfeen International (Private) Limited 8,921	=0.0=6
Pakcom Limited - Envicon (Private) Limited 52	72,356
Envicon (Private) Limited 52	-
	4,304
Arfoon International (Private) Limited	52
Alleen international (Frivate) Limited 0,321	849
Chaman Investment (Private) Limited3,129	555
42,472	78,116

- 30.2.1 These represent interest free current account balances with related parties, payable on demand.
- 30.3 This includes a sum of Rs.38.348 (2008: Rs.27.727) million, representing tax deducted from payments made to foreign satellite service providers. The payment of these tax deductions were subject to the decision of the High Court of Sindh as discussed in note 36.12.

31. ACCRUED / INTEREST MARK-UP

On secured:		
Long-term loans	46,768	27,496
Redeemable capital	18,994	28,012
Finance lease arrangements	-	4,026
Short-term borrowings	-	945
Short-term running finances	10,503	7,256
•	76,265	67,735
On unsecured:		
Long-term loans	33,251_	94,307
•	109,516	162,042

For The Year Ended June 30, 2009

June 30, June 30, Note 2009 2008 ------ (Rupees in '000) ------

32. SHORT-TERM RUNNING FINANCES

From banks – secured 407,783 292,436

The Group has arranged short-term facilities, aggregating to Rs.430.000 (2008: Rs.305.000) million. These carry mark-up ranging between three months KIBOR plus 2.25% to six months KIBOR plus 2.75% (2008: three months KIBOR plus 1.5% to six months KIBOR plus 2.75%) per annum, payable quarterly. The purchase prices are repayable on various dates, latest by November 30, 2009. These facilities are secured against first pari passu hypothecation charge over current assets of the Group to the extent of Rs.394.000 (2008: Rs.370.923) million.

33. CURRENT MATURITIES OF LONG-TERM LIABILITIES

Long-term loans	21	262,500	71,000
Redeemable capital (TFCs)	22	528,960	519,840
Liabilities against assets subject to finance lease	23	31,876	72,337
Advance from a contractor	24	276,864	212,105
Due to employees	27	14,348	18,249
• •		1,114,548	893,531

34. CONTINGENCIES AND COMMITMENTS

Contingencies

- 34.1 The Group has filed an appeal under section 7(1) of the Pakistan Telecommunication (Re-organisation) Act, 1996 before the Islamabad High Court against the decision / determination of the PTA dated, November 18, 2008, whereby it directed the Group to pay Rs.137.651 million by December 15, 2008 in respect of annual regulatory dues for various years, commencing June 30, 2006. The above sum includes annual license fee, research & development fund contribution, annual radio spectrum frequency fee and radio base station charges along with late payment charges. The Islamabad High Court, vide its Order dated, March 19, 2009, suspended the aforesaid impugned Order of the PTA subject to the payment of Rs.36.000 million by the Group (which is the Group's admitted liability owed to the PTA excluding late payment charges). Pending a final decision in this matter, no provision has been made by the Group for Rs.101.651 million in these consolidated financial statements.
- 34.2 The PTA issued a show cause notice to the Group, alleging that the Group has violated the AP Rules, 2004 and AP Regulations, 2005 in respect of reporting requirements and certain discrepancies in the data provided to the PTA under the said rules / regulations. The Group has taken strong exceptions to the allegations being unfounded and made in undue haste without affording the Group an opportunity to explain its position which could have avoided the need for issuance of a show cause notice to start with. In particular, the Group has stated that complete data was provided to the PTA and the PTA had no occasion to allege violation of the requirements of the rules / regulations. This was stated without prejudice to the Group's stance before the Supreme Court of Pakistan regarding the various of the AP Rules, 2004 and AP Regulations, 2005 under which the aforementioned show cause notice has been issued to the Group. As the amount cannot be ascertained no provision has been made by the Group for any liability that may arise as a result of this matter in these consolidated financial statements.
- 34.3 Wi-tribe Limited and Burraq Telecom Limited filed a suit in the Court of Senior Civil Judge, Islamabad, against the Group and Broadband Services (Private) Limited under Section 20 of the Arbitration Act, 1940, whereby the said companies highlighted certain disputes with the Group and requested that these disputes be referred to an Arbitrator for resolving the same, mainly arising from a Joint Venture Agreement executed between the said companies and the Group. The suit was later transferred to and disposed of by the Islamabad High Court, and the matter has been referred to the Arbitration Tribunal of the International Chamber of Commerce, Singapore. In the meantime, the Group has undertaken not to transfer directly or indirectly, the ownership, title and interest in the re-issued licenses and / or the spectrum, which is held either under the re-issued licenses or the original licenses as the case may be, to any third party for a period of six months from the date

For The Year Ended June 30, 2009

of the termination of the agreement. All the evidence has been recorded, written arguments have been filed and oral arguments by both sides have been heard by the Arbitrator. However, pending a final decision in this matter, no provision for any liability that may arise from the above has been made by the Group in these consolidated financial statements.

- 34.4 The Group filed a law suit against the Karachi Building Control Authority (KBCA) before the Court, for preventing their antennas from dismantling against notice issued by KBCA, dated February 26, 2006. The KBCA has instructed all cellular phone companies to regularize their antenna which involves obtaining an NOC from the KBCA, and a Stability Certificate within 15 days from the date of that notice, failing which the defendant has threatened to dimantle the antennas and / or take legal action. The Court has granted interim injunction and matter is pending for hearing of application. It is not possible at this juncture to assess and estimate the financial impact of the case in question. Hence, no provision for any liability that may arise as a result of this matter has been recorded by the Group in these consolidated financial statements.
- 34.5 A suit has been filed by a shareholder of the Group for the recovery of Rs.4.922 million along with mark up at the rate of 2% per annum above prevailing bank rate. It is claimed in the suit that the plaintiff suffered a loss while trading in the Group's shares in the capital market and requested for compensation. The Group is confident that the outcome of the case will be in its favour and, hence, no liability in this respect will arise. Accordingly, no provision has been made for the same in these consolidated financial statements.
- 34.6 The income tax assessments of the Group have been finalised up to and including the tax year 2008.

In respect of the assessment years 1999 - 2000 to 2002 – 2003, the Group was assessed partly under the presumptive tax regime and partly under the normal tax regime. Further, for assessment years 2001-2002 and 2002-2003, apart from taxation on historic basis, the tax authorities disallowed tax credit as well as the reinvestment allowance claimed by the Group on purchase of fixed assets. Tax demand in respect of these cases amounts to Rs.59.812 million. The Group has filed appeals against these cases with the Court, which are currently pending.

The income tax return filed by the Group for the tax year 2003 was subjected to tax audit. An Order has been passed by the Taxation Officer under section 122(1) of the Income Tax Ordinance, 2001, whereby income has been assessed at Rs.56.923 million against the reported tax loss of Rs.5,945 million. The Group has filed an appeal against the same before the ITAT which has decided the case against the Group, after admitting an adjustment of tax refundable, amounting to Rs.4.529 million, against tax demand of Rs.19.358 million thus creating a final tax demand of Rs.14.789 million. The Group has filed an appeal in the Court, which has not been heard to-date.

The income tax return filed by the Group for the year 2006 was subjected to tax audit. An Order has been passed by the Taxation Officer under Section 122 of the Income Tax Ordinance, 2001, whereby income has been assessed at Rs.2,686.760 against the reported tax loss of Rs.1,033.598 million resulting in a tax demand of Rs.940 million. The Group has filed an appeal against the same before the CIT(A), which is still pending.

The aggregate financial impact of the above matters on the tax provision made by the Group in the consolidated financial statements works out to be Rs.1,031.679 (2008: Rs.96.248) million. However, the management, based on the opinion of its tax advisors, is confident about the favourable outcome of the above matters and, hence, no additional provision has been considered necessary in these consolidated financial statements.

- 34.7 PTCL claim amounting to Rs.1,184.000 (2008: Rs.1,267.000) million in respect of monthly billing has not been acknowledged as debt by the Group. The Group maintains that the said amount is overbilled by the PTCL. Hence, no provision has been made against the same in these consolidated financial statements.
- 34.8 Contingencies in respect of matters relating to the PTCL have been disclosed in notes 15.2, 15.3, 15.7 and 30.1 to the consolidated financial statements. Pending resolutions of these matters no provision has been made against the amounts disclosed in these notes.
- 34.9 Contingency in respect of the PTA claim for APC for USF is disclosed in note 15.4 to the consolidated financial statements against which no provision has been made in these consolidated financial statements.

TELECARD ANNUAL REPORT 2009

Notes to the Consolidated Financial Statements

- **34.10** Contingency relating to accrued mark-up is disclosed in note 14.1 to the consolidated financial statements against which no provision has been made for the reason disclosed in the said note.
- 34.11 While finalising the Group's income tax assessments in respect of the Subsidiary Company for the assessment years 1997-98 to 2002-03, the taxation officer has not allowed credit of taxes paid by the Group, aggregating Rs.17.078 million, on account of non-verifiability of payment challans. The Group through its tax consultants has applied for a rectification for Rs.15.605 million and is confident that the eventual outcome of the matter will be decided in favour of the Group. Accordingly, no provision has been made in these consolidated financial statements in respect of disallowed tax credits.
- 34.12 During the year ended June 30, 2005, a suit was filed by Shinawatra Satelite Public Company Limited, Thailand, in the High Court of Sindh (the Court) against the Group for the recovery of transponder service fee, inclusive of withholding tax and interest thereon, amounting to US\$324,625, (approximately Rs.26.392 million). Out of this amount, a sum of Rs.10.873 million has been withheld from the payments made and is included in the income tax deducted at source of Rs.131.766 million (note 30.3). The balance amount of Rs.15.519 million has not been provided for in these consolidated financial statements as the Group's lawyer has advised that no loss is likely to be suffered. The management has also proposed to file a counter claim of US\$530,000 (approximately Rs.43.089 million) against the above supplier and as per the legal advisor the matter will be in favour of the Group.
- 34.13 A suit was filed by Huawei Technologies Company Limited, China, in the Court against the Group for the return of certain equipment or payment of US\$ 300,000 (approximately Rs.24.390 million) and a compensation of US\$ 270,000, (approximately Rs.21.959 million) for the use of equipment. During the year ended June 30, 2005, the subject equipment was returned by the Group in the presence of a representative of the Court. However, the decision regarding the payment of compensation is still pending before the Court. The Group's lawyer has advised that no loss is likely to be suffered by the Group on account of the above matter. Hence, no provision has been made for the same in these consolidated financial statements.

Commi	tments	Note	June 30, 2009 (Rupee	June 30, 2008 s in '000)
34.11	Counter guarantees given to banks		332,368	223,445
34.12	Commitments in respect of capital expenditure			136,000
34.13	Post dated cheques issued to the PTA		175,006	
34.14	Outstanding letters of credit		123	4,350
35. REVEN	UE – Net			
	nover le discounts		4,188,742 (65,859) 4,122,883	2,421,130 (89,932) 2,331,198
	rices rendered to the Contractor of equipment	24.2	276,870 206,431 4,406,184	427,807 2,759,005

Note	June 30, 2009 (Rupees	June 30, 2008 s in '000)
36. DIRECT COSTS	,	,
Salaries and other benefits Interconnect charges – net Annual License fee Cost of cards sold 36.1 Communication stores consumed 36.2 Satellite communication charges Optical Fiber Network charges Internet bandwidth charges Depreciation 6.1.5 Amortisation 7.4 Network sites rent Network sites utilities and maintenance Royalty Printing and stationary Insurance Conveyance and travelling Communication Repair and maintenance	41,255 1,225,202 33,970 3,656 102,657 166,333 8,997 25,563 765,572 292,098 224,557 103,367 3,306 508 15,625 5,470 1,227 703	37,802 1,006,139 20,290 4,464 261,544 138,063 2,515 8,071 727,996 160,452 177,280 64,503 3,020 1,626 18,807 7,949 1,788 407
Direct cost Provision against other receivables considered doubtful Provision against slow moving stores APC for USF Others	22,134 - 2,560 - 768 3,045,528	1,350 3,521 70,531 20,296 2,738,414
36.1 Cost of cards sold		
Opening stock Purchases Closing stock	10,220 2,293 12,513 (8,857) 3,656	13,130 1,554 14,684 (10,220) 4,464
36.2 Communication stores consumed		
Opening stock Purchases	71,441 141,920 213,361	85,157 247,828 332,985
Closing stock	(110,704) 102,657	(71,441) 261,544

Salaries and other benefits		Note	June 30, 2009 (Rupee	June 30, 2008 es in '000)
Postage, telephone and telex 4,198 3,227 Vehicles running and maintenance 25,867 26,305 Travelling and entertainment 20,213 16,927 Coffice security and maintenance 9,598 6,206 Stationery and photocopies 7,909 7,642 Stationery and photocopies 36,094 11,438	37. DISTRIBUTION COSTS AND ADMINISTRATIVE EXPENSES		•	
Fee for the audit of annual financial statements	Postage, telephone and telex Vehicles running and maintenance Travelling and entertainment Office security and maintenance Stationery and photocopies Rent and utilities Insurance Legal and professional charges Auditors' remuneration Sales promotion and marketing Fee and subscription Depreciation Provision for long term advances considered doubtful Provision for advances considered doubtful Provision for long term deposits considered doubtful Provision for debts considered doubtful Bad debts written off Amortisation Repair and maintenance Communication	6.1.4 8 12.2 9 11.2	4,198 25,867 20,213 9,598 7,909 100,924 3,633 38,094 3,735 150,850 3,143 5,417 772 2,645 692 34,856 9,608 16 625 1,349 1,332	3,227 26,305 16,927 6,206 7,642 91,787 8,829 11,438 3,395 118,768 4,147 23,103 - 7,458 - 19,174 3,450
Fee for the audit of consolidated financial statements Fee for the review of half yearly financial statements and special certifications	37.1 Auditors' remuneration			
Exchange loss - net Workers' Welfare Fund 29,429 11,196	Fee for the audit of consolidated financial statements Fee for the review of half yearly financial statements and special certifications Tax services		350 1,010 26 399	250 1,060 240 395
Workers' Welfare Fund 11,196 40,625 65,470 39. OTHER OPERATING INCOME Gain on sale of fixed assets – net Services provided to a related party - 14,400 Mark-up on current account with related parties Provision against other receivable considered doubtful written back 15.8 5,245 27,278 Site sharing income 26,767 - Return of bank deposits and term deposit receipts Amortisation of deferred income on sale and lease back arrangements 26 663 663 Liabilities no longer payable written back 12,108 14,641 Exchange gain - net Others 1,162 398	38. OTHER OPERATING EXPENSES			
Gain on sale of fixed assets – net Services provided to a related party Mark-up on current account with related parties Provision against other receivable considered doubtful written back Site sharing income Return of bank deposits and term deposit receipts Amortisation of deferred income on sale and lease back arrangements Liabilities no longer payable written back Exchange gain - net Gain on sale asset and term deposity - 14,400 - 13,304 15.8 - 15.8 - 15.8 - 26,767 11,005 - 14,748 - 11,005 - 14,641 - 106 - 106 - 11,162 - 398			11,196	
Services provided to a related party Mark-up on current account with related parties Provision against other receivable considered doubtful written back Site sharing income Return of bank deposits and term deposit receipts Amortisation of deferred income on sale and lease back arrangements Liabilities no longer payable written back Exchange gain - net Others - 14,400 - 13,304	39. OTHER OPERATING INCOME			
written back Site sharing income Return of bank deposits and term deposit receipts Amortisation of deferred income on sale and lease back arrangements Liabilities no longer payable written back Exchange gain - net Others 15.8 5,245 27,278 26,767 - 11,005 14,748 26 663 663 12,108 14,641 12,108 14,641 166 - 1,162 398	Services provided to a related party Mark-up on current account with related parties	6.1.3	_	
back arrangements 26 663 663 Liabilities no longer payable written back 12,108 14,641 Exchange gain - net 106 - Others 1,162 398	written back Site sharing income Return of bank deposits and term deposit receipts	15.8	26,767	=
	back arrangements Liabilities no longer payable written back Exchange gain - net	26	12,108 106 1,162	14,641 - 398

For The Year Ended June 30, 2009

		June 30, 2009	June 30, 2008 es in '000)
40. FINANCE COSTS		(кире	es III (000)
Mark-up on secured: Redeemable capital Long term loans Finance lease arrangements Short term running finances Short term borrowings Imputed interest on spectrum fee Bank charges	29	173,169 133,076 5,769 43,766 4,319 141,551 6,701 508,351	164,237 122,667 16,325 25,580 9,387 127,523 12,562 478,281
41. TAXATION			
Current Prior Deferred		(2,998) 1,444 (22,751) (24,305)	(26,622) - 337,370 310,748
42. EARNINGS / (LOSS) PER SHARE – basic and diluted			
Profit / (loss) after tax for the year		135,337	(398,399)
		Number	of shares
Weighted average number of shares		300,000,000	300,000,000
		(Rup	ees)
Basic earnings / (loss) per share		0.45	(1.33)

There is no dilutive effect on the basic earnings / (loss) of the Company.

	Note	June 30, 2009	June 30, 2008 s in '000)
43. CASH GENERATED FROM OPERATIONS		(кирес	3 III 000,
Profit / (loss) before taxation		159,642	(709,647)
Adjustments for non-cash charges and other items: Depreciation Amortisation Provision for gratuity Finance costs Gain arising from present value adjustment Provision for debts considered doubtful Provision against other receivables considered doubtful written back Provision against advances considered doubtful Provision against slow moving stores Bad debts written off directly Gain on sale of fixed assets – net Amortisation of deferred income on sale and lease back arrangements	6.1.5 36 37 36 37 36 39	770,989 292,114 13,185 508,351 34,856 (14,464) 4,109 2,560 9,608 (834) (663)	751,099 160,452 44,819 478,282 (426,196) 19,174 1,350 7,458 3,521 (2,619)
Profit before working capital changes		1,619,811	1,036,677 327,030
(Increase) / decrease in current assets Communication stores Stock-in-trade Trade debts Loans and advances Deposits and prepayments Other receivables Short-term investment		(41,824) 1,363 41,715 (6,914) 10,396 (247,943) (6,815) (250,022)	10,195 2,910 (213,278) (1,523) (6,021) 116,569 - (91,148)
Increase / (decrease) in trade and other payables		48,918	(500,822)
Cash generated from / (utilised in) operations		1,578,349	(264,440)
44. CASH AND CASH EQUIVALENT			
Short term investments Cash and bank balances		68,740 10,310 79,050	69,185 39,102 108,287

For The Year Ended June 30, 2009

45. REMUNERATION OF THE CHIEF EXECUTIVE, DIRECTOR AND EXECUTIVES

		2009		2008		
	Chief			Chief		
	Executive	Director	Executives	Executive	Director	Executives
		(Rs. in'00)	((Rs. in'000) -	
Managerial remuneration	5,806	10,568	58,468	10,866	3,833	55,715
Other perquisites and benefits:						
House rent	2,613	1,742	19,116	2,613	1,725	19,063
Medical	'-	61	829	33	17	552
Retirement benefits	_	322	2,404	-	83	373
Utilities	581	387	4,248	581	17	5,013
Perquisites and benefits	_	3,537	14,096	2,649	-	6,007
Leave passage	_	422	788		-	464
	3,194	6,471	41,481	5,876	1,842	31,472
	9,000	17,039	99,949	16,742	5,675	87,187
Number of persons	1	2	60	1_	2	52

45.1 The Chief Executives, Director and some executives of the Group are also provided with the free use of the Group maintained car, medical and other benefits in accordance with their terms of service.

46. FINANCIAL RISK MANAGEMENT OBJECTIVES AND POLICIES

The Group's activities expose it to a variety of financial risks i.e. market risk, credit risk and liquidity risk. The risk is managed through monitoring and controlling activities which are primarily set up to be performed based on limits established by the management. The Board of Directors supervises the overall risk management approach within the Group.

46.1 Market risk

Market risk is the risk that fair value of future cash flows will fluctuate because of changes in market variables such as interest rates, foreign exchange rates and equity prices.

46.1.1 Interest rate risk

Interest rate risk is the risk that the fair value or future cash flows of the financial instruments will fluctuate because of changes in the market interest rates. As of June 30, 2009, the Group is exposed to such risk mainly in respect of long-term and short-term borrowings and short-term investments and loan.

Management of the Group estimates that 1% increase in the market interest rate, with all other factors remaining constant, would decrease the Group's profit by Rs.30.043 million and a 1% decrease would result in an increase in the Group's profit by the same amount. However, in practice, the actual results may differ from the sensitively analysis.

46.1.2 Foreign currency risk

Foreign currency risk is the risk that the fair value or future cash flows of a financial instrument will fluctuate because of the changes in foreign exchange rates. As of June 30, 2009, the Group is mainly exposed to such risk in respect of foreign receivables of Rs.203.173 (2008: Rs.33.864) million and foreign payables of Rs.567.329 (2008: Rs.509.635) million.

For The Year Ended June 30, 2009

46.1.3 Equity risk

Equity price risk is the risk of volatility in share prices resulting from their dependence on market sentiments, speculative activities, supply and demand for shares and liquidity in the market. As of June 30, 2009 the Group is not exposed to equity price risk.

46.2 Credit risk

Credit risk is the risk that counterparty will cause a financial loss for the Group by failing to discharge its obligations. The table below analyses the Group's maximum exposure to credit risk

	June 30, 2009	June 30, 2008
	(Rupee	s in '000)
Loans and advances	38,076	34,552
Deposits	79,583	84,413
Trade debts	694,282	770,853
Accrued mark-up	61,891	48,587
Other receivables	800,158	732,032
Short-term investment	75,555	69,185
Bank balances	8,000_	34,510_
	1,757,545_	1,774,132

Concentration of credit risk exists when changes in economic or industry factors affect the group of counterparties whose aggregate credit exposure is significant in relation to the Group's total credit exposure. The Group's portfolio of financial assets is broadly diversified and transactions are entered into with diverse credit worthy counterparties thereby mitigating any significant concentration of credit risk.

The credit quality of financial assets that are neither past nor impaired can be assessed by reference to external credit ratings or to historical information about counterparty default rates as follows:

Trade debts Customers with no defaults in the past one year	337,119	327,456
Short-term investment		
A-3	<u>75,555</u>	69,185
Bank balances		
A1+	1,749	33,826
A1	6,135	500
A1-	31	30
A3	85_	154
	8,000	34,510

46.3 Liquidity risk

Liquidity risk is the risk that the Group will not be able to meet its financial obligations as they fall due. The Group follows effective cash management and planning policy to ensure the availability of funds through committed credit facilities. At the balance sheet date, the Group has unavailed credit facility of Rs.22.164 (2008: Rs.28.959) million. The table below summarizes the maturity profile of the Group's financial liabilities based on contractual undiscounted payments:

For The Year Ended June 30, 2009

	Less than 3 months	months	1 to 5 years	5 years	Total
		(R	upees in '000)	
Long-term loans Redeemable capital Liabilities against assets	44,500 -		495,500 600,000		762,000 1,128,960
subject to finance leases Long-term deposits	5,844		1,868 66.137		33,744 66,137
Due to PTA Trade and other payables	<u>-</u>	- 1,447,234	66,137 1,585,000		1,585,000 1,447,234
Accrued mark-up Short-term running finances	109,516	407,783	-		109,516 407,783
June 30, 2009	159,860	2,632,009	2,748,505	-	5,540,374
	Less than 3	2 to 12	1 to 5		
				5 years	Total
		(R	years upees in '000)	
Long-term loans Redeemable capital	7,000	64,000	854,243 1,128,960	_	925,243 1,648,800
Liabilities against assets subject to finance leases Long-term deposits	14,124 -	_	23,139 78,003	-	95,476 78,003
Due to PTA Trade and other payables	- -	- 1,448,316	1,585,000	-	1,585,000 1,448,316
Accrued mark-up Short-term borrowings	162,042 -	64,289	-		162,042 64,289
Short-term running finances	-	292,436	-	-	292,436
June 30, 2008	183,166	2,447,094	3,669,345		6,299,605

Effective interest / mark-up rates for the financial liabilities are mentioned in the respective notes to the consolidated financial statements.

46.4 Fair value of financial instruments

Fair value is the amount for which an asset could be exchanged, or a liability settled, between knowledgeable willing parties in an arms length transaction.

The carrying values of all financial assets and liabilities reflected in the consolidated financial statements approximate their fair values.

46.5 Capital management

The Group's objective when managing capital is to safeguard the Group's ability to remain as a going concern and continue to provide returns for shareholders.

For The Year Ended June 30, 2009

The Group monitors capital using a gearing ratio, which is debt divided by total capital plus debt as follows:

	June 30, 2009	June 30, 2008
	(Rupees	in '000)
Long-term loans Redeemable capital Obligation under finance leases Due to PTA Debt	762,000 1,128,960 33,744 1,585,000 3,509,704	925,243 1,648,800 95,476 1,585,000 4,254,519
Issued, subscribed and paid-up capital Accumulated loss Total capital	3,000,000 (16,639) 2,983,361	3,000,000 (209,981) 2,790,019
Capital and debt	6,493,065	7,044,538
Gearing ratio	54.05%	60.39%

47. TRANSACTIONS WITH RELATED PARTIES

The related parties include a Subsidiary Company, entities having directors in common with the Group, major shareholders of the Group, directors and other key management personnel and retirement benefit plans. Transactions with related parties, other than those disclosed elsewhere in the consolidated financial statements are as under:

Entities having directors in common with the Company

Pakcom Limited		
Services rendered	66,022	23,402
Services received	96,812	28,288
Mark-up charged during the year	12,873	-
Arfeen International (Private) Limited		
Sale of fixed assets	1,400	_
Payments made on behalf of the Group	5,919	1,379
Payments made by the Group	2,290	34
Repayment of long-term loan	6,000	_
Markup charged during the year	3,778	6,225
Total Telecom Limited		
Payments made by the Group	18	_
Payments made on behalf of the Group	1,184	_
(Repayment) / receipt of long-term loan	(91,743)	536,143
Markup charged during the year	2,510	56,166
, ,	,	,
Chaman Investment (Private) Limited		
Services rendered	2,574	-
World Trade Center (Private) Limited		
Services rendered	75,619	14,239
Envicrete Limited		
Sale of fixed assets	228	136

For The Year Ended June 30, 2009

	June 30, 2009 (Rupees	June 30, 2008 in '000)
Grand Leisure Corporation (Private) Limited Services rendered	186	180
Provident Fund Contribution during the year	3,371	651

47.1 Balance outstanding with related parties have been disclosed in the respective notes to the consolidated financial statements.

48. CORRESPONDING FIGURES

Certain corresponding figures have been reclassified for the purposes of better presentation.

49. DATE OF AUTHORISATION FOR ISSUE

These consolidated financial statements were authorised for issue on October 09, 2009 by the Board of Directors.

50. GENERAL

Figures have been rounded off to the nearest thousand rupees.

Director

Pattern of Shareholding

AS AT JUNE 30, 2009

NUMBER OF SHARE HOLDERS	SHARE HOLDINGS FROM	ТО	TOTAL SHARES HELD
7.5		100	4.650
75 678	1	100	4,658
1	101	500	328,566
1,080	501	1000	1,076,541
1,929	1001	5000	5,910,886
615	5001	10000	5,167,908
213	10001	15000	2,844,360
150	15001	20000	2,872,934
88	20001	25000	2,107,610
52	25001	30000	1,495,000
30	30001	35000	993,000
37	35001	40000	1,420,103
14	40001	45000	613,028
46	45001	50000	2,277,153
10	50001	55000	536,500
18	55001	60000	1,058,550
5	60001	65000	308,000
8	65001	70000	546,000
8	70001	75000	580,600
7	75001	80000	546,970
5	80001	85000	419,500
5	85001	90000	441,500
4	90001	95000	370,500
25	95001	100000	2,495,500
7	100001	105000	719,600
7	105001	110000	759,212
1	110001	115000	115,000
4	115001	120000	474,363
4			
	120001	125000	497,000
4	125001	130000	512,210
2	130001	135000	267,500
4	135001	140000	560,000
2	140001	145000	287,000
6	145001	150000	894,600
2	150001	155000	306,000
1	160001	165000	160,100
1	165001	170000	168,000
1	175001	180000	180,000
1	185001	190000	187,212
1	190001	195000	192,500
5	195001	200000	997,500
1	205001	210000	210,000
1	210001	215000	212,500
1	220001	225000	221,940
2	230001	235000	468,000
1	235001	240000	238,500
1	245001	250000	250,000
1	255001	260000	258,500
1	275001	280000	280,000
4	295001	300000	1,200,000
3	300001	305000	902,500
1	305001	310000	310,000
1	315001	320000	320,000
1	325001	330000	330,000
1	335001	340000	338,690
1	345001	350000	350,000
1	I	375000	375,000
1	370001		

Pattern of Shareholding

AS AT JUNE 30, 2009

NUMBER OF SHARE HOLDERS	SHARE HOLDINGS FROM	ТО	TOTAL SHARES HELD
1	380001	385000	383,500
3	395001	400000	1,197,500
1	40001	405000	401,600
1	420001	425000	421,800
1	430001	435000	433,000
2	445001	450000	899,735
1	460001	465000	463,265
1	480001	485000	485,000
5	495001	500000	2,500,000
2	515001	520000	1,035,000
1	525001	530000	527,932
1	610001	615000	610,500
1	630001	635000	634,375
1	655001	660000	658,500
1	725001	730000	727,255
1	795001	800000	800,000
2	800001	805000	1,605,400
1	885001	890000	886,430
1	895001	900000	896,430
2	905001	910000	1,812,856
1	995001	1000000	1,000,000
1	1430001	1435000	1,435,000
1	1885001	1890000	1,886,500
1	2180001	2185000	2,180,496
2	2245001	2250000	
1		240000	4,500,000
	2395001		2,400,000
1	2450001	2455000	2,450,900
1	2490001	2495000	2,494,500
2	2495001	2500000	5,000,000
1	2995001	3000000	2,996,749
1	3585001	3590000	3,585,500
1	3605001	3610000	3,610,000
1	3890001	3895000	3,894,858
1	3955001	3960000	3,960,000
1	4790001	4795000	4,791,000
1	7315001	7320000	7,320,000
1	8910001	8915000	8,913,600
1	8965001	8970000	8,965,500
1	20995001	21000000	21,000,000
1	22725001	22730000	22,727,180
1	29095001	29100000	29,100,000
1	34270001	34275000	34,270,345
1	56175001	56180000	56,179,000
5,232			300,000,000
3,232			555,555,555

Catagories of Shareholders

AS AT JUNE 30, 2009

NAME	NO. OF SHARES	NOS	%
INDIVIDUALS	104,319,924	5,111	34.77%
ASSOCIATED COMPANIES			
CHAMAN INVESTMENT (PVT.) LTD.	34,500	1	0.01
ARFEEN INTERNATIONAL (PVT) LTD.	12,052,249	1	4.02
WORLD TRADE CENTRE (PVT). LTD.	34,270,345	1	11.42
ENVICRETE LTD.	2,400,000	1	0.80
GATES LTD.	2,550,900	1	0.85
	51,307,994	5	17.10
JOINT STOCK COMPANIES			
BANKS, DFI'S, NBFI'S, INSURANCE COMPANIES MODARABAS AND MUTUAL FUNDS & OTHERS	, 127,381,720	103	42.46
	127,381,720	103	42.46
FOREIGN INVESTORS			
BOSTON SAVE DEPOSIT & TRUST	2000	1	0.00
LEHMAN BROTHERS SECURITIES	3,400	1	0.00
STATE STREET BANK & TRUST COMPANY	8,100	1	0.00
BARING SECURITIES NOMINEES LTD.	400	1	0.00
ICG USA	2,500,000	1	0.85
INTERNATIONAL COMMUNICATION GROUP	7,320,000	1	2.44
GATES INTERNATIONAL	3,894,858	1	1.29
	13,728,758	7	4.56
DIRECTORS ,CHIEF EXECUTIVES,AND THEIR SE	POUSES		
SULTAN UL ARFEEN	1,426,362	1	0.48
SHAHID FIROZ	1,073,642	1	0.36
SAMINA SHAHID	450,000	1	0.15
NIGHAT SULTANA	301,100	1	0.10
AAMIR NIAZI	500	1	0.00
CHAMAN ARA BEGUM	10,000	1	0.00
	3,261,604	6	1.09
	300,000,000	5,232	100.00
	300,000,000	J,ZJZ	100.00

Form of Proxy

I/We		s/o		of	being a mer	mber of TeleCard Limited and
hold	ing	ordina	ry shares as p	er Folio No.		_and/or CDC participant I.D.
No	and S	ub-Account N	lo	hereby appoir	nt	of
	or faili	ng him			of	as my/our proxy to
vote	for me/us and on m	ny behalf at the	e Annual Gene	eral Meeting of	the Company to be	held on Saturday 31 October,
2009	at 11:00 a.m. at 3r	d Floor, /5 Eas	t , Blue Area, F	azal ul Haq Ro	ead, Islamabad, and	at any adjournment thereof.
Signe	ed this c	lay of	, 2009.			
WIT	NESS:					
1.	Signature: Name: Address:					
	C No. assport No.	-			Rupees Five Revenue Stamp	
2.	Signature: Name: Address:				• •	hareholder I shareholders: The d agree with the
	C Noassport No.				2. For CDC share	ed with the company. Cholders: The signature ith the specimen on

NOTES:

- A member of the Company entitled to attend and vote may appoint a proxy to attend and vote instead of him / her.
 Proxies in-order must be received, during business hours, at the Registered Office of the Company not less than 48 hours before the time of holding Annual General Meeting.
- 2. Shareholders whose shares are deposited with Central Depository Company (CDC) are requested to bring their Computerized National Identity Card (CNIC) along with their CDC Account Number for verification. In case of corporate entity, the Board of Directors' resolution/ power of attorney with specimen signatures of the nominee shall be produced (unless it has been provided earlier) at the time of the meeting.
- 3. For attending the meeting and appointing proxies, CDC account holders will further have to follow the guidelines as laid down in Circular 01 dated 26 January, 2000 issued by the SECP.





Telecard Limited

World Trade Center, 10 Khayaban-e-Roomi, Clifton, Karachi - 75600. UAN: 111 222 123 Fax: (92-21) 3586 7850 www.telecard.com.pk