Dynamic Acceleration of Growth

Annual Report

2015



Elevated Gross Premium to Rs. 2.0 Billion in 2015 (2014: Rs 1.7 Billion)

Financial Highlights



Investments

2015: Rs. 1,158 Million 2014: Rs. 1,014 Million



Profit After Tax

2015: Rs. 199 Million 2014: Rs. 163 Million



Underwriting Profit

2015: Rs. 338 Million 2014: Rs. 210 Million



Earnings Per Share

2015: Rs. 5.11 Million 2014: Rs. 4.21 Million



Shareholders' Equity

2015: Rs. 976 Million 2014: Rs. 780 Million

Rated 'A+' PACRA

Contents

02	Corporate Information
03	Our Board
04	Vision & Mission
06	Our Smart Products
07	Organizational Structure
08	Our Management
11	President's Message
12	Notice of 21st Annual General Meeting
16	Directors' Report
25	Directors' Report in Urdu
26	Board Committees
29	Performance at a Glance
31	Statement of Value Added
32	Financial Statements Analysis
34	A Glimpse of Six Years Performance
35	Financial Ratios
36	Graphical Composition of Balance Sheet
37	Graphical Analysis of Profit & Loss Account
38	Financial Calendar
39	Financial Statements
142	Pattern of Shareholding
144	Branch Network
	Investors' Awareness
	Form of Proxy (English & Urdu)

Corporate Information

Chairman

Lt Gen Khalid Rabbani (Retd)

President & Chief Executive

Mr. Abdul Waheed

Board of Directors

Maj Gen Syed Taqi Naseer Rizvi (Retd) Maj Gen Hamid Mahmud (Retd) Brig M. Ibrahim Khan (Retd) Brig M. Aslam Khan (Retd) Malik Riffat Mehmood Mr. Abdul Hai Mahmood Bhaimia Syed Shahid Hussain

Chief Financial Officer

Mr. Suleman Khalid

Company Secretary

Mr. Faizan Zafar

Head of Internal Audit

Mr. Rizwan Saeed

Executive Committee

Maj Gen Syed Taqi Naseer Rizvi (Retd) Chairman Brig M. Ibrahim Khan (Retd) Member Mr. Abdul Waheed Member

Audit Committee

Brig M. Ibrahim Khan (Retd) Chairman Brig M. Aslam Khan (Retd) Member Syed Shahid Hussain Member

Human Resource and Remuneration (HR&R) Committee

Maj Gen Hamid Mahmud (Retd) Chairman Brig M. Aslam Khan (Retd) Member Mr. Abdul Waheed Member

Underwriting Committee

Brig M. Ibrahim Khan (Retd) Chairman Mr. Abdul Waheed Member Mrs. Samina Khan Member

Claim Settlement Committee

Malik Riffat Mehmood Chairman Mr. Abdul Waheed Member Dr. Abbas Zaidi Member Mr. Athar Alam Member

Reinsurance & Co-Insurance Committee

Maj Gen Syed Taqi Naseer Rizvi (Retd) Chairman Mr. Abdul Waheed Member Mr. Sohail Khalid Member

External Auditors

KPMG Taseer Hadi & Co. Chartered Accountants Islamabad

Shariah Compliance Auditors

S. M. Suhail & Co. Chartered Accountants

Shariah Advisor

Mufti Ehsan Waquar

Legal Advisors

Hassan Kaunain Nafees

Bankers

Askari Bank Ltd.
Habib Bank Ltd.
Bank Islami Ltd.
Bank Alfalah Ltd.
Summit Bank Ltd.
Soneri Bank Ltd.
Silk Bank Ltd.
Faysal Bank Ltd.
Bank Al Habib Ltd.
Meezan Bank Ltd.

Registrar & Share Transfer Office

THK Associates (Private) Limited 2nd Floor, State Life Building No. 3 Dr. Zia ud Din Ahmad Road, Karachi 75530, PO Box 8533 Ph: +92-21-111 000 322 Fax: +92-21-35655595

Registered Office/Head Office

3rd Floor, AWT Plaza, The Mall, Rawalpindi, Pakistan Ph: +92-51-9028101-2 Fax: +92-51-9272424 Email: info@agico.com.pk

Our Board



Lt Gen Khalid Rabbani (Retd) Chairman



Mr. Abdul Waheed President & Chief Executive



Maj Gen Syed Taqi Naseer Rizvi (Retd) Director



Maj Gen Hamid Mahmud (Retd) Director



Brig M. Ibrahim Khan (Retd) Director



Brig M. Aslam Khan (Retd) Director



Malik Riffat Mehmood Director



Syed Shahid Hussain Director



Mr. Abdul Hai Mahmood Bhaimia Director

Vision

The vision of askari general insurance company limited is to be amongst the leading insurance companies of the country with the clear perception of upholding the principles of corporate governance and making agico a profitable and growth oriented insurance company while creating insurance awareness and culture.

Mission

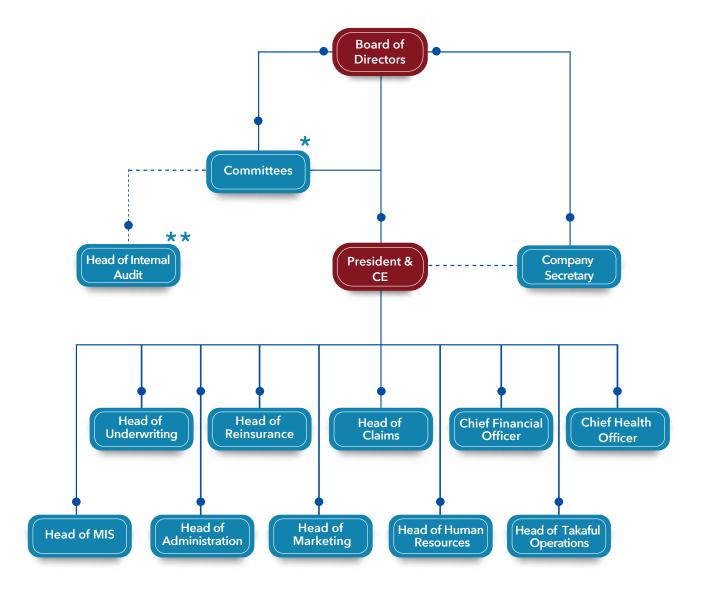
To become a leading insurance company by providing client friendly services through highly motivated team of dedicated professionals and ensuring progressive return to the shareholders.



Our Smart Products



Organizational Structure



- * Committees include the following:-
- Human Resource and Remuneration Committee
- Audit Committee
- Executive Committee
- Underwriting Committee
- Claims Settlement Committee
- Reinsurance & Co-insurance Committee

^{**} Internal Audit functionally reports to the Audit Committee

Our Management







President's Message

"2015 proved to be an exciting year for the Company as it achieved highest ever premium written and profits. Our achievements were the result of the confidence shown in our services by our valued customers and other stakeholders. We look forward to grow along with our customers while striving to outshine our previous year performance."

Our business model is simple and is based on provision of quality customer services via innovative solutions. The excellence of our operations and services was rewarded in 2015 as we became part of a selective group of insurance companies in Pakistan to have ISO 9001:2008 certification.

I am confident that the Window Takaful Operations launched in August 2015 will add considerably to our business volume in future.

As we look forward to new challenges and greater achievements in year 2016, I would like to take this opportunity to thank all our loyal customers and business partners for the support rendered in year 2015.

Abdul Waheed
President & CF

Notice of 21st Annual General Meeting

We are pleased to announce that 21st Annual General Meeting of askari general insurance company limited (the Company) will be held as per following schedule:

Date & Time: Wednesday, 27th April, 2016 at 11:00 am Venue: Blue Lagoon Complex, (Off The Mall)

Masood Akhtar Road, Rawalpindi Cantt.

Agenda

Ordinary Business:

- 1. To confirm the minutes of the 20th Annual General Meeting held on 29th April, 2015.
- To receive, consider and adopt the Financial Statements of the Company for the year ended December 31, 2015 together with Directors' and Auditors' Reports thereon.
- To consider and approve the payment of final cash dividend of 15% (Rs. 1.50 per ordinary share of Rs. 10 each) for the year ended December 31, 2015 as recommended by the Directors of the Company.
- 4. To appoint external auditors and Shariah Compliance Auditors for the year 2016 and to fix their remuneration.

Special Business:

5. To approve issue of Bonus Shares @ 10% (Ten new shares for every hundred shares held), as recommended by the directors in their meeting held on 21st March 2016, by passing the following resolutions:

Resolved that "a sum of Rs. 38,834,403 out of the profit be capitalized and applied for the issue of 3,883,440.3 ordinary shares of Rs. 10 each and allotted as fully paid bonus shares to those members whose names appear in the members register of the Company at the close of business on 14th April, 2016 in the ratio of 10 shares for every hundred shares held."

Further Resolved that "the bonus shares so distributed shall rank pari passu in all respects with the existing shares of the Company but shall not be eligible for cash dividend declared for the year ended 31st December 2015."

Further Resolved that "the bonus shares so distributed shall also not be considered for purpose of the rights issue approved to be made simultaneously with the bonus issue by the directors in their meeting held on 21st March 2016."

Further Resolved that "fractional entitlement of the members shall be consolidated into whole shares and sold on the Pakistan Stock Exchange to pay the proceeds of sale, when realized, to any recognized charitable organization."

Further resolved that "for the purpose of giving effect to the above resolution, the Chief Executive and/or Company Secretary be and is/ are hereby authorized to give such directions as may be necessary and to settle any question or difficulties that may arise in regard to the distribution of Bonus Shares or in the payment of the sale proceeds of the fractions as the Directors in their discretions deem fit."

Further resolved that "the Chief Executive and / or the Company Secretary be and is / are hereby authorised to complete the necessary corporate and legal formalities in respect of the above."

Any Other Business:

6. To transact any other business with permission of the Chair.

By order of the Board

aizan

Rawalpindi 6th April 2016 **Faizan Zafar** Company Secretary

Notes:

1 Closure of Share Transfer Books

The Share Transfer Books of the Company will remain closed from April 15, 2016 to April 27, 2016 (both days inclusive). Transfers received at our Registrars, Messrs. THK Associates (Pvt.) Limited, Second Floor, State Life Building No. 3, Dr. Ziauddin Ahmed Road, Karachi at the close of business on April 14, 2016 will be treated in time.

2 Change in Address

Members of the Company are requested to immediately notify the change in address if any, and ask for consolidation of folio number, provided the member holds more than one folio, to our registrar Messrs. THK Associates (Pvt.) Limited.

3 Participation in General Meeting

- a. A Member entitled to attend and vote at the Annual General Meeting is entitled to appoint a proxy to attend and vote for him/her. No person shall act as proxy, who is not a member of the Company except that Government of Pakistan/Corporate entity may appoint a person who is not a member of the Company. If the member is corporate entity (other than Government of Pakistan) its common seal should be affixed on the instrument.
- b. A member shall not be entitled to appoint more than one proxy to attend the meeting. If any member appoints more than one proxy and more than one instruments of proxy are deposited with the Company, all such instruments of proxy shall be rendered invalid. The instrument appointing a proxy duly completed, together with Power of Attorney or Board Resolution, if any, under which it is signed or a notarially certified copy thereof, should be deposited with the Company Secretary, askari general insurance company limited, 3rd Floor, AWT Plaza, The Mall, Rawalpindi, not later than 48 hours before the time of holding the meeting.

c. For attending the Meeting and appointing proxies, CDC Account Holders will further have to follow the guidelines as laid down in Circular No. 1 of 2000 dated January 26, 2000 issued by the Securities and Exchange Commission of Pakistan.

4 Right share issue

The Directors have decided to issue Right Shares @ 30% (Thirty new shares for every hundred shares held) at Rs. 20 per share (inclusive of premium of Rs. 10 per share) by passing the following resolutions:

Resolved that "the ordinary paid-up capital of askari general insurance co. ltd. (the Company) be and is hereby increased by issue of further 11,650,320.9 ordinary shares to be offered as 30% Right Shares in the ratio of 30 new shares for every 100 shares held at Rs. 20 per share (inclusive of premium of Rs. 10 per share) under the provisions of Section 86 of the Companies Ordinance, 1984. Such right shares shall be offered to those shareholders whose names appear in the members' register of the Company at the close of business on 14th April, 2016."

Further Resolved that "the Chief Executive and/or Company Secretary be and is/are hereby authorized singly/jointly to appoint the consultants/advisors for Rights Issue, announce book closure dates or any change therein and to prepare the schedule for issue of right shares and to make any amendment in the said schedule and to take all necessary actions required by the Securities and Exchange Commission of Pakistan, Pakistan Stock Exchange Limited, Central Depository Company of Pakistan Limited or any other authority and to take all necessary actions as may be required in this regard."

Further Resolved that "the right shares so distributed shall rank pari passu in all respects with the existing shares of the Company but shall not be eligible for dividend declared for the year ended 31st December 2015."

Notice of 21st Annual General Meeting

5 New tax implications on dividends

Deduction of Withholding Tax on the Amount of Dividend

Under Section 150 of the Income Tax Ordinance, 2001 and pursuant to Finance Act, 2015 withholding tax on dividend income will be deducted as follows:

For filers of Income Tax return 12.5% For non-filers of Income Tax return 17.5%

To enable the Company to make tax deduction on the amount of cash dividend @ 12.5% instead of 17.5%, all the shareholders whose names are not entered into the Active Tax-payers List (ATL) provided on the website of FBR, despite the fact that they are filers, are requested to make sure that their names are entered into ATL before close of business on 14th April 2016, otherwise tax on their cash dividend will be deducted @ 17.5% instead of 12.5%.

Requirement of valid tax exemption certificate for claiming exemption from withholding tax:

As per FBR circulars C. No. 1(29) WHT/2006 dated 30 June 2010 and C. No. 1(43) DG (WHT) /2008 – Vol. II – 66417-R dated 12 May 2015, the valid exemption certificate is mandatory to claim exemption of withholding tax u/s 150 of the Income Tax Ordinance 2001 (tax on dividend amount) where the statutory exemption under clause 47B of part IV of Second Schedule is available. The shareholders, who fall in the category mentioned in the above clause and want to avail the above mentioned exemption, must provide valid Tax Exemption Certificate to our Share Registrar by April 14, 2016 otherwise tax will be deducted from dividend as per applicable rates.

Taxation for Joint shareholders

All shareholders, who hold shares jointly, are requested to provide shareholding proportions of principal shareholder and joint holder(s) in respect of shares held by them to our Share Registrar, on the address mentioned at the end of the notice, in writing as follows:

Name of Principal Share- holder/Joint Holders	Shareholding proportions (%)	CNIC No. (copy to be attached)	Signature

6 Statement under Section 160(1)(b) of the Companies Ordinance, 1984

The Statement under section 160(1)(b) of the Companies Ordinance, 1984, pertaining to the special business referred to above is being circulated to the members along with the notice of the meeting.

Agenda item No. 5 of the notice - Issue of Bonus Shares

The Directors are of the view that the unappropriated profits/reserves of the Company are adequate for capitalization of Rupees 38,834,403/- enabling the issue of proposed 10% Bonus shares. The Directors have no interest, directly or indirectly, in this business except to the extent of their respective shareholdings in the Company.

Special notes to the shareholders:

a. Submission of CNIC (Mandatory)

The Securities and Exchange Commission of Pakistan (SECP) vide its SRO 779 (I)/2011 dated August 18, 2011, SRO 831(I)/2012 dated July 5, 2012 and SRO 19(I)/2014 dated January 10, 2014 has made it mandatory that the dividend warrants should bear the CNIC of the registered member or authorized person except in the case of minor(s) and corporate members. Therefore, individual members/ their authorized representatives are requested, if they have not already done so, to provide an attested copy of their valid CNICs to the Share Registrar at their earliest to avoid any inconvenience. The corporate entities are requested to provide their NTNs to the Share Registrar.

b. Electronic payment of cash dividend (optional)

Shareholders have been given an opportunity to authorize the Company to make payment of cash dividend through direct credit to shareholders' bank account. The shareholders,

who wish to avail this facility, are requested to do the following:

- All shareholders who hold shares with Central Depository Company of Pakistan Limited (CDC) are requested to submit their bank account details to the concerned stock broker/CDC.
- II) All non-CDC shareholders are requested to send the bank account details to the Company's Share Registrar.

c. Transmission of Audited Financial Statements & Notices to members through email (optional)

The Company has made available a Standard Request Form, on its website, which members may use to communicate their e-mail address and consent for electronic transmission of Audited Financial Statements and Notices, along with postal and email address of Share Registrar to whom such requests shall be sent.

For any query/problem/information, the investors may contact the Company and/or the Share Registrar at the following:

Company Representative:

Faizan Zafar

Company Secretary 051-9028119, 051-9270080 faizan.zafar@agico.com.pk

Share Registrar:

THK Associates (Private) Limited 2nd Floor, State Life Building No. 3, Dr. Zia ud Din Ahmad Road, Karachi. 75530, PO Box 8533. 021-111-000-322

Directors' Report

The Directors of askari general insurance company limited (the Company) take pleasure in presenting the 21st Annual Report of the Company, together with the audited financial statements for the year ended 31st December 2015 and Auditors' Report thereon.

ECONOMIC REVIEW

Economic performance of the country was very encouraging in 2015 despite significant slowdown of the global economy. GDP growth improved to a 7-year high of 4.2% due to improvement in the agriculture and services sectors. The improved economic performance, owing largely to the increased consumer and investor confidence stemming from steps taken by the leadership of the country, was recognized by international ratings agencies with upgrades from both Moody's and Standards & Poor's.

The headline inflation reached an average rate of 2.07 % in 1st half (H1) of Fiscal Year (FY) 2016 against 4.56 % for full FY 2015. This was mainly due to a considerable decrease in energy and commodity prices and a relatively stable local currency. The State Bank of Pakistan (SBP) continued its policy of monetary easing throughout 2015, lowering the discount rate by 300 bps to 6.50%.

The overall budget deficit in 1st quarter of FY16 was lower than that of last year, recorded at PKR 306 billion and well below IMF target of PKR 329 billion. The government took additional tax measures in October 2015 to boost revenues of Federal Board of Revenues which helped contain fiscal deficit.

2015 FOR THE COMPANY

The highlight of the Company's success in 2015 was achieving record Gross Premium Written of Rs. 2.01 billion (inclusive of Rs. 5.47 million of Takaful contribution). The Company also posted 21% increase in net profit after tax and enjoyed profitability in all classes of business. The investments of the Company stood at its highest at Rs 1.16 billion.

KEY HIGHLIGHTS

Insurer Financial Strength (IFS) Rating

The Pakistan Credit Rating Agency Limited (PACRA) has maintained the IFS rating of the Company as "A+" (Single A Plus). This rating denotes a strong capacity to meet policyholders' and contractual obligations and reflects the gains achieved by the management in core insurance business.

ISO 9001:2008 Certification

The Company was among the few insurance companies in the country to be awarded ISO 9001:2008 certification. The result is enhanced customer satisfaction through the effective application of the systems, including processes for continual improvement of the system and the assurance of conformity to customers and applicable statutory and regulatory requirements.

PERFORMANCE REVIEW

The key performance indicators of the Company are summarized below:

	2015	2014
Rupees in th	ousands (unless spe	cified otherwise)
Gross premium written	2,005,056	1,719,458
Net premium revenue	1,091,884	971,450
Net Claims	537,792	561,424
Underwriting results	337,909	209,801
Investment & other income	117,877	150,533
Profit before tax	274,916	202,216
Profit after tax	198,508	163,415
Return on equity	23%	23%
Earnings Per Share (Rs.)	5.11	4.21



SEGMENT WISE PERFORMANCE ANALYSIS

Fire & Property Damage

The gross premium underwritten for this segment in 2015 was Rs. 321.89 m (2014: Rs. 245.27 m) which constituted 16% of our portfolio.

The Company had underwritten Rs 76.62 m more business this year and underwriting profit of this segment was Rs. 62.02 m as compared with Rs. 48.84 m in the previous year. Loss ratio increased from 26% last year to 32% in 2015.

Marine, Aviation & Transport

This segment constituted 8% of our portfolio in 2015 with gross premium underwritten of Rs. 158.98 m (2014: Rs. 140.53 m).

The underwriting profit from this segment in 2015 was Rs. 25.32 m against profit of Rs. 26.07 m in 2014, depicting a decrease of 2%. Loss ratio increased from 40% last year to 42% this year. The Company maintained a steady approach towards premium ceded to the Re-insurers.

Motor

This segment constituted 41% of our portfolio, same as the last year. This segment contributed Rs. 189.85 m underwriting profit in the current year as compared to Rs. 76.21 m in the previous year. This segment contributed 56% of the total underwriting profit for the current year as opposed to 36% in 2014. Loss ratio of this segment decreased from 53% last year to 41% this year due to enhanced controls and better claims management.

Accident & Health

Accident & Health portfolio contributed 22% to our portfolio in 2015. The segment achieved profit of Rs. 15.30 m as compared to nominal loss of Rs. 0.26 m in the previous year. This turnaround was achieved primarily by implementation of a number of strict control measures by the management including improved underwriting and effective claims management.

Directors' Report

Miscellaneous

This segment comprises of miscellaneous classes of business including engineering insurance, bond insurance, crop insurance, travel insurance etc. This segment contributed 13% to our portfolio, however, the underwriting profit decreased by 23% from Rs. 58.95 m 2014 to Rs. 45.41 m in 2015. The loss ratio slightly increased to 42% this year as compared to 41% last year.

Investment and Other Income

Investment and other income of the Company suffered a setback and reduced to Rs. 118 m this year from Rs. 151 m last year, due to the cutting back of the basis points by the SBP and volatility in the stock market.

Re-Insurance

The Company enjoys long standing business relationships with internationally renowned Re-Insurers such as SCOR Re, Swiss Re, Malaysian Re, Trust Int'l, Korean Re and Hannover Re as well as local re-insurers such as Pakistan Reinsurance Company Limited (PRCL). We are also engaged with internationally reputed Reinsurance brokers including AON Benfield Asia, Al Futtaim Willis, MIB, NASCO France, Al Wasl and J.B. Boda.

WINDOW TAKAFUL OPERATIONS

The Company was granted approval for Takaful operations in August 2015 by the Securities and Exchange Commission of Pakistan. We are confident that the Window Takaful Operations will add volume and profitability in the coming years and will help increase overall market share of the Company.

The contribution written for the period from 10 August 2015 to 31 December 2015 was Rs. 5.47 million while net contribution revenue was Rs. 0.27 million. Being in early stages, loss for the period was Rs. 1.95 million.

PROPOSED SUBSEQUENT EVENTS

The Board of Directors has recommended following entitlements for approval by the shareholders in the upcoming Annual General Meeting of the Company:

- Final cash dividend of Rs. 1.5 per share (15%);
- Bonus share issue of 10% at par value of Rs. 10 per share; and

Further, the Board of Directors has also approved Right share issue of 30% at Rs. 20 per share (inclusive of premium of Rs. 10 per share).

The cash dividend is being announced after a decade. Bonus and right share issues will allow the Company to meet the minimum paid -up capital requirements.

AUDITORS

KPMG Taseer Hadi & Co. Chartered Accountants have audited the financial statements for the year 2015. The Board, on the recommendation of the Audit Committee, has recommended KPMG Taseer Hadi & Co. Chartered Accountants for reappointment as auditors of the Company for the next financial year ending December 31, 2016.

Shariah Compliance Auditors

The Board, on recommendation of the Audit Committee, has also recommended the appointment of S.M.Suhail & Co. Chartered Accountants for appointment as Shariah Compliance Auditors of the company, as required under Takaful Rules 2012, for the next financial year ending December 31, 2016.

STATEMENT OF DIRECTORS RESPONSIBILITIES

In compliance with the Corporate and Financial Reporting Framework of the Code of Corporate Governance the Directors confirm the following:

- The financial statements, together with the notes forming an integral part of these statements, have been prepared by the management of the Company in conformity with the Companies Ordinance 1984 and the Insurance Ordinance 2000; present fairly its state of affairs, the results of its operations, cash flows and changes in equity.
- Proper books of accounts of the Company have been maintained.
- Appropriate accounting policies have been consistently applied in preparation of these financial statements and accounting estimates are based on reasonable and prudent judgment.
- Approved Accounting Standards, as applicable in Pakistan, have been followed in preparation of these financial statements and any departures therefrom have been adequately disclosed and explained.
- The system of internal controls is sound in design and has been effectively implemented and monitored throughout the year. Internal controls and their implementation are reviewed

continuously by the Internal Audit department and any weakness in controls is timely addressed.

- ◆ There are no significant doubts upon the Company's ability to continue as a going concern.
- There has been no material departure from the best practices of Code of Corporate Governance as detailed in the listing regulations.
- ◆ There are no statutory payments on account of taxes, duties, levies and charges which are outstanding as at 31 December 2015, except as disclosed in the financial statements. All such dues primarily related to the dues of last month of the financial year 2015 and were subsequently deposited in Government treasury in time.
- The related party transactions are approved or ratified by the Audit Committee and the Board of Directors.

KEY FINANCIAL DATA

Key operational and financial data for the last 6 years is annexed at page 34 of the Annual Report.

VALUE OF INVESTMENT IN PROVIDENT FUND AND GRATUITY FUND

The value of investment in provident fund and gratuity fund, on the basis of audited accounts, as at 31 December 2015 was:

Name of Fund	2015	2014
	Rupees In M	
Employees' Provident Fund	59	45
Employees' Gratuity Fund	59	49

BOARD MEETINGS

Five meetings of the Board of Directors were held during 2015. Attendance by each director was as follows:

Name of Directors	Meetings Attended
Lt Gen Khalid Rabbani (Retd)	5
Maj Gen Syed Taqi Naseer Rizvi (Retd)	5
Maj Gen Hamid Mahmud (Retd)	1
Brig M. Ibrahim Khan (Retd)	5
Brig M. Aslam Khan (Retd)	2
Malik Riffat Mehmood	1
Mr. Abdul Hai Mahmood Bhaimia	5
Syed Shahid Hussain	4

The Board granted leave of absence to those directors who could not attend the Board Meeting.

PATTERN OF SHAREHOLDING

The pattern of shareholding is given at page 142 of this report.

There was no trading in shares of the Company by the Directors, Chief Executive, Chief Financial Officer, Company Secretary and their spouses and minor children.

Directors' Report

CASUAL VACANCIES IN THE BOARD OF DIRECTORS

Who resigned	Casual vacancy filled by	Date
Lt Gen Tahir Mahmood (Retd)	Lt Gen Khalid Rabbani (Retd)	16th March 2015
Maj Gen Mukhtar Ahmed (Retd)	Maj Gen Syed Taqi Naseer Rizvi (Retd)	16th March 2015
Brig Irfan Azam (Retd)	Brig M. Aslam Khan (Retd)	8th October 2015
M. A. Ghazali Marghoob	Malik Riffat Mehmood	9th October 2015
Farrukh Iqbal Khan	Maj Gen Hamid Mahmud (Retd)	9th October 2015

BOARD COMMITTEES

During the year, the Audit Committee held four meetings whereas Human Resource & Remuneration Committee held one meeting. The composition of the Board Committees and their terms of reference are given at page 26.

Further, the Company has three sub committees of the Board which cover the core areas of business; these are Underwriting Committee, Claims Settlement Committee and Re-insurance & Co-Insurance Committee. The names of members and the terms of references of these committees are given at page 27.

FUTURE PROSPECTS

GDP growth is expected to continue to move upwards in 2016. The medium term financial outlook is positive due to resources getting mobilized for projects linked to the China Pakistan Economic Corridor (CPEC). With the country approaching the conclusion of its first ever successful IMF programme, it is expected that structural reforms in the energy sector and tax administration along with rebirth of privatization plan for public sector entities will become even more decisive.

The infrastructure projects related to CPEC are also expected to significantly boost the over all insurance business in the country. We expect Motor Insurance business to increase in the year 2016 since banks have increased lease financing after the SBP reduced markup rates. The Window Takaful business would also add to growth as year 2016 will be the first full year of those operations.

Keeping in view the above expected developments, we plan on achieving sustainable, profitable growth with increased market share in a dynamic and competitive business environment. We also plan to continue investing in latest technologies to better understand our customers' needs and provide them with best quality services and support.

ACKNOWLEDGMENTS

The Directors would like to thank the regulatory authorities, banks and financial institutions, Re-Insurers and credit rating companies for their guidance and valued support. We also thank our shareholders for posing their trust and confidence in the Company. Finally, we place on record our appreciation for the commitment and hard work of our employees towards the growth of the Company.

For and on behalf of the Board

Rawalpindi Lt Gen Khalid Rabbani (Retd) March 21, 2016 Chairman

askari general insurance co. ltd | 20

منتظمین کی ریورٹ

تاريخ	آسامی پرکرنے والے	استفعل د بنده
٢١١رچ ١٥٠٦	لیفتعت جزل (ریٹائرڈ)خالدر بانی	لیفٹنٹ جزل (ریٹائرڈ)طاہرمحمود
٢١١رچ ١٤٠٥	میجر جنزل (ریٹائرڈ) سیرتقی نصیررضوی	میجر جزل(ریٹائزڈ) مختاراحمہ
۱۸ کتوبر ۲۰۱۵	بریگڈیر(ریٹائرڈ)ایماسلم خان	بریگڈ بر(ریٹائرڈ) عرفان اعظم
۹ اکتوبر ۲۰۱۵	ملک رفعت محمود	ايم النخ الى مرغوب
۹ اکتوبر ۲۰۱۵	میجر جنزل(ریٹائزڈ) عامدمحمود	فرخ اقبال خان

حصدداري كانمونه

حصدداری کانمونہ گوشوارہ هذاکے صفحہ نمبر 142 بردیا گیاہے۔

کمیٹیوں کے اجلاس

دوران سال محاسبتی کمیٹی کے چارا جلاس ہوئے جبکہ انسانی وسائل ومعاوضہ کمیٹی کا اجلاس ایک مرتبہ ہوا۔

کمپنیوں کی تشکیل اوران کی استعداد کار صفح نمبر 26 پردگ گئی ہے۔ مزید برال کمپنی کی تین ذیلی کمیٹیاں ہیں جو کہ کاروبار کے مرکزی حصوں کا اعاطہ کرتی ہیں۔ ذمہ نولی کمیٹی، مطالبات کمیٹی، مکرر ہیمہ کاراور شریک بیمہ کار کمیٹی، جن کے ممبران کے نام اور دائرہ کار صفح نمبر 27 پردیے گئے ہیں۔

مستقبل کے امکانات

مالی سال ۲۰۱۷ میں مجموع ملی پیداوار میں اضافہ متوقع ہے۔ چین پاکستان اقتصادی راہداری سے نسلک منصوبوں کے لیے وسائل متحرک ہونے کی وجہ سے مستقبل قریب کے مالی اشارے شبت ہیں۔ ملک میں پہلی بار آئی ایم ایف کے کامیاب پروگرام کی بحیل کی بناپر توانائی کے شعبے میں اور نیکس انتظامی اصلاحات اور عوامی شعبہ کے لئے نجکاری کے جدید منصوبے مزید فیصلہ کن ہوں گئے۔

صنعت ہیمہ میں خاص طور پرغیرروایت شعبوں مثلافصل اور مال مویثی وغیرہ کے ہیمہ میں وسعت کی توقع ہے۔ پاک چین اقتصادی راہداری سے مُنسلک بنیادی ڈھانچ کے منصوبے ملک بھر کے کاروبار ہیمہ کو فروغ دیں گے جمیں ۲۰۱۷ میں موٹر گاڑی کے کاروبار میں اضافے کی توقع ہے۔ کیونکہ بنک دولت پاکستان کی طرف سے شرح منافع میں کی کے باعث بنکوں نے مالیاتی اجارہ میں اضافہ کردیا ہے۔ نافذ ۃ التکا فل عمل کاری کے کاروبار کو بھی فروغ ملے گا کیونکہ اِس میدان عمل میں میہ پہلا کمل سال ہوگا۔

مندرجہ بالامتوقع ترقی کوپیش نظرر کھتے ہوئے ہم مزیدا سخکام،منافع میں اضافہ اور بازار تھے میں اضافہ، کاروبار میں مسابقت کی فضائے لئے منصوبہ بندی کررہے ہیں۔ہماراارادہ ہے کہ بہترین ٹیکنالوجی میں سرماریکاری کے ذریعے اپنے صارفین کی ضروریات کو بھیس اورانہیں معیاری خدمات اور معاونت فراہم کریں۔

اظهارتشكر

منتظمین ریگولیٹری اتھار ٹیوں، بنکوں اور مالیاتی اداروں، مکرر بیر کاروں اور معیارات کی درجہ بندی کرنے والی کمپنیوں کاشکر بیادا کرتے ہیں جنہوں نے ہماری رہنمائی اور قابل قدر معاونت کی۔ ہم حصد داروں کے بھی شکر گزار ہیں جنہوں نے کمپنی پر بھر پوراعتا دکیا اور آخر میں اپنے ملاز مین کی خدمات اور واہنگی کوسراجتے ہیں جنہوں نے کمپنی کی ترتی اور اس مقام کے حصول کے لیے انتقاب محنت سرانجام دی۔

منجانب مجلس فتنظمين

M-X

لیفٹنٹ جزل (ریٹائرڈ) خالدربانی چیئرمین

راولپنڈی ۲۰۱۲مارچ،۲۰۱۲

- 🖈 بدمالياتي گوشوارے بناتے وقت موز وں ترین حساباتی پالیسیوں کالحاظ رکھا گیا ہے اور پیحساباتی تحمیینے معقول اورمختاط انداز وں برمبنی ہیں۔
- 🖈 مالیاتی بیانات کی تیاری میں یا کتانی منظور شدہ حساباتی معیارات اختیار کیے گیے ہیں اوران کی معقول طریقہ سے وضاحت کی گئی ہے۔
- 🖈 اندرونی کنژ ول کا نظام بہت اچھاہےاوراس کےموثر اطلاق کی تگرانی سال بھر کی جاتی ہے۔داخلی محاسبہ،اندرونی کنثر ول اوراس کےاطلاق کامسلسل جائز ہلیتار ہتاہےاوراس کی خامیوں کو بروقت دورکرلیا جاتا سر
 - ، این مینی کے کاروبار کے شلسل کی استعداد کارمیں بظاہر کوئی نمایاں شیرموجو ذنہیں۔
 - 🖈 ایباکوئی بہترین روبہ حقیقی طوریرتر کنہیں کیا گیا جوالٹاڈ ضوابط کے کوڈ آف کاریوریٹ گوننس میں درج ہے۔
- 🖈 ا تر در ۲۰۱۵ تک کوئی ٹیکس، ڈیوٹی مجصول یا چونگی واجب الا دانہیں ہے ماسوائے اس کے جس کی وضاحت مالی گوشوارے میں کردی گئی ہے۔ تمام واجب لا دائل جو مالی سال ۲۰۱۵ سے متعلق ہیں۔ جو بعد میں قومی خزانے میں ہروقت جمع کرادیئے گئے ہیں۔
 - 🖈 متعلقه پارٹی معاملات محاسب سمیٹی اور مجلس نشخلمین سے منظور شدہ ہیں۔

كليدي مالياتي اعدادوشار

پھیلے چیسالوں کے کلیدی عملیاتی اور مالیاتی اعدادوشار سالانہ رپورٹ کے صفح نمبر 34 پردیے گئے ہیں۔

كفالتي فنڈ اوملازمتی انعامی فنڈ میں سر ماییکاری کی اقدار

٣١ دىمبر١٥ ٢٠ تك كى كفالتى فنڈ اور ملازمتى انعامى فنڈ ميں سرماييكارى كى اقدار درج ذيل ہيں۔

* +11°	r•10	فنڈ کا نام
45	59	كفالتي فنڈ
49	59	ملازمتی انعامی فنڈ

مجلس فتنظمين كاجلاس

سال ۲۰۱۵ میں مجلس نتظمین کے پانچ اجلاس منعقد ہوئے جس میں منتظمین کی شرکت درج ذیل رہی۔

اجلاس میں شرکت	ناظم كانا م
۵	لیفٹیٹ جزل (ریٹائرڈ) خالدربانی
۵	میجر جزل (ریٹائرڈ) سیدتی نصیر رضوی
1	میجر جزل (ریٹائرڈ) حامرمحود
۵	بريگة بر(ريٹائزة) ايم ابرا جيم خان
r	بريگة بر(ريٹائرڈ)ايم اسلم خان
1	ملک رفعت محمود
۵	جناب <i>عبدالخری محمود بصا</i> ئی میا
۴	سيرشا برحسين

مجلسِ منتظمین نے غیرحاضر منتظمین کو اِن مواقع پر رخصت عطا کر دی تھی۔

منتظمین کی ریورٹ __

سرمایه کاری اور دیگر آمدن

اس سال سر ما بیکاری اور دوسری آمدن ۱۵۱ ملین روپے سے کم ہوکر ۱۱۸ ملین روپے ہوگئی اس کی وجہٹا ک مارکیٹ میں عدم استحکام اور دولت پاکستان کی جانب سے تخفیفی شرّ ح میں کی تھی۔

مكرر بيمركار

عسکری جنرل انشورنس نمپنی لمیٹڈیین الاقوامی معروف مکرر بیمہ کاروں مثلاً سکورری، سوکس ری، ملکشین ری، ٹرسٹ ری، کورین ری، ہنووراور مقامی مکرر بیمہ کاروں جیسے پاکستان ری انشورنس نمپنی لمیٹڈ کے ساتھ اشتراک کاروبار سے لطف اندوز ہوتی ہے۔

ہمارااشتراک کاروبارمعروف مکرر بیمہ کرنے والے برو کرزبشمول AON، بین فیلڈایشیا، انقطیم ولیز، ایم آئی بی۔ NASCO فرانس الوصل اور ہے بی بوڈا کے ساتھ بھی چل رہا ہے۔

نافذة التكافل عمل كارى

۱۰ اگست ۲۰۱۵ کوعسکری جزل انشورنس کوسیکور ٹیز اینڈ ایکیچنج کمیشن پاکستان کی طرف سے نافذۃ التکا فل عمل کاری کی منظوری حاصل ہوئی۔ ہمیں امید ہے کہ نافذۃ التکا فل آئندہ سالوں میں منافع اور ذمہ نویسی میں اضافے کا سبب بنے گا۔

تکافل کی مدمیں ۱۰ اگست سے لے کر ۳۱ دسمبر تک اندراج ۵٬۳۷ ملین روپے جبکہ شراکتی آمدن ۴۰۰ ملین روپے رہی۔ابتدائی مدارج میں ہونے کے باعث تکافل کے میدان میں منافع مستقبل قریب میں ہوگا، مگر فی الحال ۱۹۵ ملین روپے کا نقصان ہی دیکھنے میں آیا ہے۔

مجوزه بعدازال واقعات

مجلس منتظمین نے حصص داروں کے لیے آنے والے سالا نہ اجلاس عام میں درج ذیل مراعات کی منظوری کی سفارش کی ہے۔

🖈 نفترمنا فع منقسمه فی حصه ۱۵ فی صد

🕁 خصص بونس•ا فی صدحصه

علاوہ از بیمجلسِ منتظمین نے ۳۰ فی صدا جرارائیٹ حصہ ۲۰رویے فی حصہ (بشمول پریمیم ۱ فی صد فی حصہ) کی منظوری بھی دی ہے۔

نقد منافع منقسمہ کا اعلان دس سال کے وقفے کے بعد کیا جارہا ہے جبکہ بونس اور رائیٹ حصہ کا اجر کا ۲۰ تک کمپنی کم سے کم اداشدہ سرمائے کی حدکو پورا کرے گی۔

محاسب

کے پی ایم جی تا خیرھادی اینڈ سمپنی چارٹرڈا کاونٹنٹس نے سال ۲۰۱۵ کے مالیاتی گوشواروں کا محاسبہ کیا مجلس منتظمین نے محاسب سمیٹی کی سفارش پرا گلے سال یعنی ۳۱ دسمبر ۲۰۱۹ تک کے مالیاتی گوشواروں کے محاسبے کے لیے کے پی ایم جی تا خیرھادی اینڈ کمپنی چارٹرڈا کاونٹنٹس کے تقرر کی سفارش کی ہے۔

محاسب تعميل شريعه

مجلس منتظمین نے محاسب کمیٹی کی سفارش پر تکافل قوانین کی روسے ۳۱ و ۲۰۱۲ کوختم ہونے والے سال کے محاسبے کے لیے ایس ایم سہیل اینڈ کمپنی چارٹرڈا کاونٹنٹس کی مقرری کی سفارش کی ہے۔

اجتاعى اورمالياتى ربور ٹنگ كاڈھانچہ

ەنتظىيىن كى ذ مەدار يو*ل كابيا*ن

کوڈ آف کارپوریٹ گورننس کے کارپوریٹ اور مالیاتی رپورٹنگ کے ڈھانچہ کی روسے جلس منتظمین درج ذیل کی پابند ہے:

🖈 مالیاتی بیانات (بمع ملاحظات جو کدان بیانات کانا گزیر حصد ہیں) کمپنی کی منتظمہ نے تیار کیے ہیں جو کہ کمپنیز آرڈیننس۱۹۸۴انشورنس آرڈیننس۲۰۰۰ کےمطابق ہیں اوراس کےمعاملات، آپریشنز کے نتائج نقل وحرکت،معادلت کے اتار چڑھاؤ کا ادراک رکھ کر بنائے گئے ہیں۔

المرینی کے کھاتہ جات کا با قائدہ انداج کیا گیا ہے۔

r•11°	r+10	تفصيل
روپے ہزاروں میں (ماسوانخصیص شدہ)	روپے ہزاروں میں (ماسوائے تخصیص شدہ)	
1,719,458	2,005,056	کل درج شده پریمیم
971,450	1,091,890	خالص پریمیم آمدن
561,424	537,762	خالص مطالبات
209,802	337,909	نتائج ذمه نوليي
150,533	117,877	سر مایدکاری اور دوسری آمدن
202,916	274,916	منافع قبل ازئیکس
163,415	198,508	منافع بعداز ثيكس
23%	23%	ا يكوڤى پرحاصلات
4.21	5.11	نی حصص آمدن (روپے)

تجزبيركاركردكي بلحاظ شعبه

آتشز دگی اوراملاک کا نقصان

اس شعبہ نے امسال ہمارے کل درج شدہ ذمذہ نویسی میں ۱۱ فی صد حصہ ڈالا جوا۳ ملین روپے تھا جبکہ ۲۰۱۳ میں بیر قم ۲۳۵٬۲۷ ملین روپے تھی۔ کمپنی نے امسال ۲۹٬۹۲۷ ملین روپے اضافی پر میم مررج کی اورج شدہ منافع ۱۲۰۲ ملین روپے نکلا جو کہ پچھلے سال ۴۰ ملین روپے تھا۔ شرح نقصان (جو کہ پر میم کی آمدنی کافی صد ہوتا ہے) میں اضافہ ہوا جو کہ ۳۳ فی صدر ہا پیرقم پچھلے سال ۲۹ فی صد ہوگیا۔ فی صد تھی۔ مکر ربیمہ کارکو اداکیا جانے والا پر میم ۷۹ فی صد سے بڑھ کر ۸۰ فی صد ہوگیا۔

بری، بحری، فضائی مواصلات

اس شعبے نے کل ۸ فی صد حصہ ڈالا جو کہ امسال کل درج شدہ ذمہ نولی کی شکل میں 18۸.۹۸ ملین روپے تھا جبکہ ۲۰۱۴ میں بیرقم ۵۳ ۴۰۰ ملین روپے تھی۔ ۲۰۱۵ میں اس شعبے کا درج شدہ منافع ۲۵٬۳۲۸ میں درج سرہ منافع ۲۰۱۲ میں ادا کی جانے والی رقم پچھلے سال کے براہ تھی۔ ۲۰۱۷ ملین روپے تھا۔ اس طرح اضافہ کی شرح سونی صدر ہی۔ شرح نقصان ۴۰ سے بڑھ کر ۲۴ فی صدر ہیں۔ کر رہم کی مدمیں ادا کی جانے والی رقم پچھلے سال کے براہ تھی۔

موٹر گاڑیاں

کل خریطے میں اس شعبے کا حصا م فی صدتھا جو کہ پچھلے سال کے برابر ہے۔اس شعبے سے ۱۸۹۸۵ملین روپے منافع ہوا جو کہ اس شعبے میں پچھلے سال ۲۰۱۲ کے ملین روپے تھا اس شعبہ کاروبار کا منافہ کل ذمینولیک منافے کا ۵۱ فی صدتھا جو کہ ۲۰۱۲ میں ۳۷ فی صدتھا۔ شرح نقصان اس شعبہ کاروبار میں گھٹ کرام فی صدم ہوگئ جو کہ پچھلے سال ۵۳ فی صدتھی۔

حادثات ونقص صحت

حادثات ونقص صحت کے شعبہ نے کل حسابات میں ۲۲ فی صد حصہ ڈالا جو کہ پچھلے سال ۲۳ فی صد تھا۔اس سال اس شعبے میں ۱۵،۳ ملین منافع دیکھنے میں ۲۲ بلین روپے نقصان میں تھا یہ بہتری انتظامیہ کے شخت اور مربوط اقد امات کے بدولت ممکن ہوئی جس میں پریمیم کے تاط ذمہ نولیک اور نقصانات کے مطالبات کی بہتر انداز میں چھان بین شامل ہیں۔

متفرق كابرومار

اس شعبه میں متفرق قطعات کاروبارمثلاً مهندی،معاہدات،فصل،سفروغیرہ کا بیمشامل ہیں۔اس شعبہ کاروبار کا حصہ کل حسابات میں اس فی صدتھا۔جبکہدرج شدہ پریمیم ۲۳ فی صدکم ہوکر ۳۵.۴۱ ملین روپے ہو گیا جو کہ پچھلےسال ۵۸.۹۵ ملین روپے تھا۔اس شعبہ میں شرح نقصان ۴۲ فی صدر ہی جو کہ پچھلےسال ۳۱ فی صدتھی۔

عسکری جزل انشورنس کمپنی لمییڈ کے ننظمین کی جانب ہے ۳۱ دسمبر ۱۵ کواختتا م شدہ سال کے محاسب شدہ مالی گوشوارے بمحاسب کی رپورٹ اور شطعین کی رپورٹ پیش خدمت ہے۔

معاشى جائزه

عالمی معشیت میں واضح ست روی کے باوجود ملک کی معافی کارکردگی ۲۰۱۵ میں حوصلہ افزار ہی۔زراعت اورخد مات کے شعبوں میں بہتری کے پیش نظر مکلی مجموعی آمدنی میں إضافہ ۲۰۱۸ فیصدر ہاجوسات سالہ بہتری نظر ملکی مجموعی آمدنی میں إضافہ ۲۰۱۸ فیصدر ہاجوسات سالہ بہتری کے پیشنے والے بین الاقوامی ریڈنگ انجینسیوں بہتری تھا۔ مکلی قیادت کے مثبت اقدامات کی وجہ سے صارفین اور سرماریکاروں کے اعتماد میں اضافہ ہوانیتجناً ملکی معاشی کارکردگی میں نمایاں بہتری دیکھنے وملی جس کا اعتراف بین الاقوامی ریڈنگ انجینسیوں کے Standard & Poor's اور Standard وردور کا میں معاشی کیا۔

۲۰۱۶ کی پہلی ششماہی میں نما ہیندہ افراط زر کی اوسط شرح ۲۰۰۷ فیصدر ہی جو کہ ۲۰۱۵ کے مقابلے میں کم ہے جس کی وجہتوا نائی اورروز مرہ اشیا کی قیمتوں میں قابل کھاظ کی اور مقامی زرمبادلہ کی قیمتوں میں نسبتا استحکام تھا۔ بنک دولت پاکستان نے ۲۰۱۵ کے دوران مختیفی شرح کو ۳۰۰ بی پی ایس سے کم کر کے ۲۰۵۰ فی صد تک کر کے نگرانی کو باسہولت رکھا۔

بطورکل بجٹ کا خسارہ ۲۰۱۲ کی پہلی سے ماہی میں پچھلے ای دورانیہ کے مقابلے میں کم تھا جو کہ ۲۰۳۱ربروپے ریکارڈ کیا گیا۔ بیعالمی مالیاتی ادارے کے ٹارگٹ ۱۳۲۹ربروپے سے کہیں کم تھا۔ اکتوبر ۲۰۱۵ میں حکومت کے اضافی ٹیکس اقدامات کی وجہ سے ایف فی آر کے محاصل میں اضافیہ ہواجس سے مالی خسارے کوقا بور کھنے میں مددلی۔

۲۰۱۵ برائے عسکری جنرل انشورنس تمپنی لمیشار

۲۰۱۵ کی کامرانیوں میں سرفہرست ۲۰۱۱رب روپے کاکل بیمہ آمدن کی سطح کا حصول ہے جس میں ۵،۲۷ میلین روپے تکافل کی آمدنی شامل ہے۔ کمپنی کے بعداز کئس منافع میں ۲۱ فیصداضا فیہ واجو کہ تمام شعبوں کے منافع بخش ہونے کی وجہ ہے ممکن ہوسکا۔امسال کمپنی کی سرماییکاری ۱.۱۱ ارب روپے کی بلندتزین سطح پڑھی۔

كليدى جملكياں

بيمه كاركى مالى اسطاعت كامعيار

PACRA نے مسکری جزل انشورنس کی درجہ بندی اے پلس برقر اررکھی۔ یہ معیار معاہداتی پالیسی برداروں کے استحقاق کے تحفظ کے لئے مضبوط مالی حیثیت اور منتظمہ کے کاروبار بیمہ میں اعلی معیار کے حصول کوظا ہرکرتا ہے۔

آئی ایس اوتصدیقی معیار

کمپنی ملک کی اُن چند بیمہ کمپنیوں میں شامل ہوگئ جنہیں ISO-9001:2008 تصدیقی معیار سےنوازا گیا۔قواعدوضوابط کےمطابق طریقہ کار کےموژ عملدرآ مداور طریق کارمیں بہتری پیدا ہونے سے صارفین کی شفی میں اضافہ ہوا۔

جائزه کارکردگی

درج ذمل خلاصه کار کردگی کے اشارے ہیں۔

Board Committees

The Company has three committees at the board level. These committees meet on quarterly basis to review the company's performance, which strengthens its governance framework.

The terms of reference and composition of these committees are given below:

Executive Committee

The terms of reference of this committee include the following:

- Approve all investments over Rs. 10 million and review progress of investments.
- Review yearly budget and recommend its approval to the Board.
- Review monthly performance of the Company.
- Review and approve claim payments over Rs. 1 million.
- Review legal suits filed by or against the Company.
- Consider any other matter related to the performance and operations of the Company.

The Committee comprises of three members, including the Chairman of this committee. Following is the composition of this committee:

Name of Member	Status in Committee
Maj Gen Syed Taqi Naseer Rizvi (Retd)	Chairman
Brig M. Ibrahim Khan (Retd)	Member
Mr. Abdul Waheed	Member

Audit Committee

The terms of reference of this committee include the following:

- determination of appropriate measures to safeguard the Company's assets;
- review of quarterly, half-yearly and annual financial statements of the Company, prior to their approval by the Board of Directors, focusing on:
 - » major judgmental areas;
 - » significant adjustments resulting from the audit;
 - * the going concern assumption;
 - » any changes in accounting policies and practices;
 - » compliance with applicable accounting standards;
 - compliance with listing regulations and other statutory and regulatory requirements; and
 - » significant related party transactions.

- review of preliminary announcements of results prior to publication;
- facilitating the external audit and discussion with external auditors of major observations arising from interim and final audits and any matter that the auditors may wish to highlight (in the absence of management, where necessary);
- review of management letter issued by external auditors and management's response thereto;
- ensuring coordination between the internal and external auditors of the Company;
- review of the scope and extent of internal audit and ensuring that the internal audit function has adequate resources and is appropriately placed within the Company;
- consideration of major findings of internal investigations and management's response thereto;
- ascertaining that the internal control systems including financial and operational controls, accounting systems and the reporting structure are adequate and effective;
- review of the Company's statement on internal control systems prior to endorsement by the Board of Directors;
- determination of compliance with relevant statutory requirements;
- monitoring compliance with the best practices of corporate governance and identification of significant violations thereof; and
- consideration of any other issue or matter as may be assigned by the Board of Directors.

The Committee comprises of three members, including the Chairman of this committee, all of whom are nonexecutive directors. Following is the composition of this committee:

Name of Member	Status in Committee
Brig M. Ibrahim Khan (Retd)	Chairman
Brig M. Aslam Khan (Retd)	Member
Syed Shahid Hussain	Member

Board Committees

Human Resource & Remuneration Committee

The terms of reference of this committee include the following:

- recommending human resource management policies to the board;
- recommending to the board the selection, evaluation, compensation (including retirement benefits) and succession planning of the CEO;
- recommending to the board the selection, evaluation, compensation (including retirement benefits) of CFO, Company Secretary and Head of Internal Audit; and
- consideration and approval on recommendations of CEO on such matters for key management positions who report directly to CEO.

The committee comprises of three members including the Chairman of this Committee, out of which two are non-executive directors and one is executive director. Following is the composition of this committee:

Name of Member	Status in Committee
Maj Gen Hamid Mahmud (Retd)	Chairman
Brig M. Aslam Khan (Retd)	Member
Mr. Abdul Waheed	Member

Furthermore, the Company has three sub-committees of the Board, which cover the core areas of business. These committees meet on regular basis and are headed by non-executive directors. The functions and composition of the committees are given below:

Underwriting Committee

The under writing committee formulates the under writing policy of the Company. It sets out the criteria for assessing various types of insurance risks and determines the premium policy of different insurance covers. It regularly reviews the underwriting and premium policies of the Company with due regard to relevant factors such as business portfolio and the market development.

Following is the composition of this committee:

Name of Member	Status in Committee
Brig M. Ibrahim Khan (Retd)	Chairman
Mr. Abdul Waheed	Member
Mrs. Samina Khan	Member

Claims Settlement Committee

This committee devises the claims settling policy of the Company. It oversees the claims position of the Company and ensures that adequate claims reserves are made. It pays particular attention to significant claims cases or events, which give rise to a series of claims. The Claims Settlement Committee determines the circumstances under which the claims disputes be brought to its attention and decide how to deal with such claims disputes. It also oversees the implementation of the measures for combating fraudulent claims cases.

Following is the composition of this committee:

Name of Member	Status in Committee
Malik Riffat Mehmood	Chairman
Mr. Abdul Waheed	Member
Dr. Abbas Zaidi	Member
Mr. Athar Alam	Member

Re-insurance & Co-insurance Committee

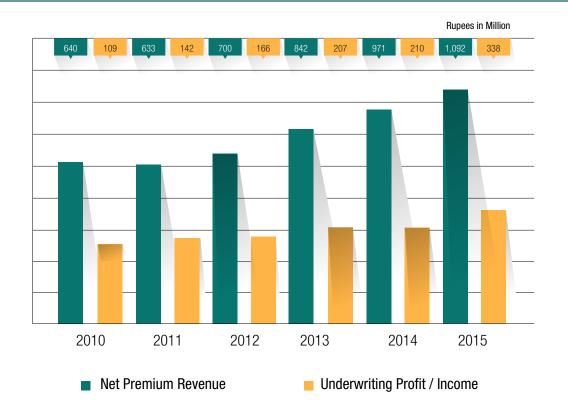
This committee ensures that adequate reinsurance arrangements are made for the Company. It peruses the proposed reinsurances arrangements prior to their execution, reviews the arrangements from time to time and subject to the consent of the participating reinsures, makes appropriate adjustments to those arrangements in the light of the market development. It also assesses the effectiveness of the reinsurance programme for the future reference.

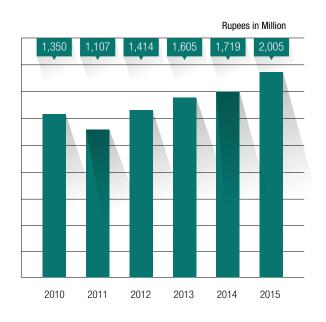
Following is the composition of this committee:

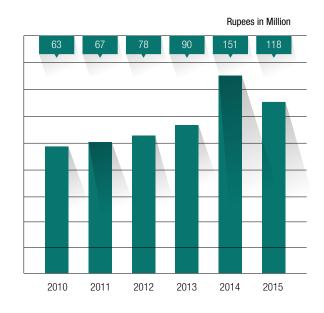
Name of Member	Status in Committee
Maj Gen Syed Taqi Naseer Rizvi (Retd)	Chairman
Mr. Abdul Waheed	Member
Mr. Sohail Khalid	Member



Performance at a Glance



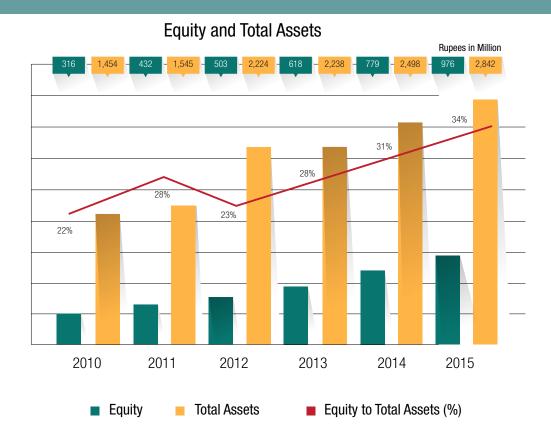


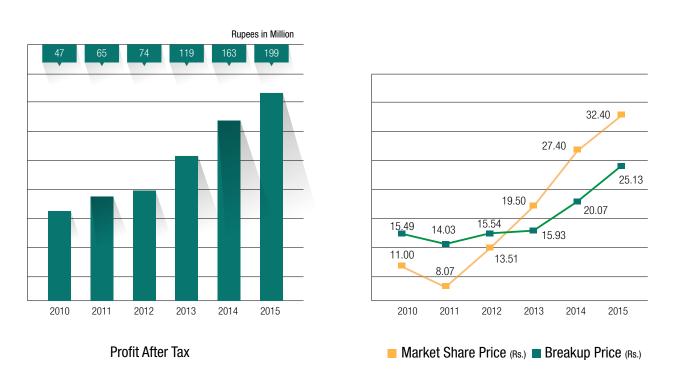


Gross Premium Written

Investment & Other Income

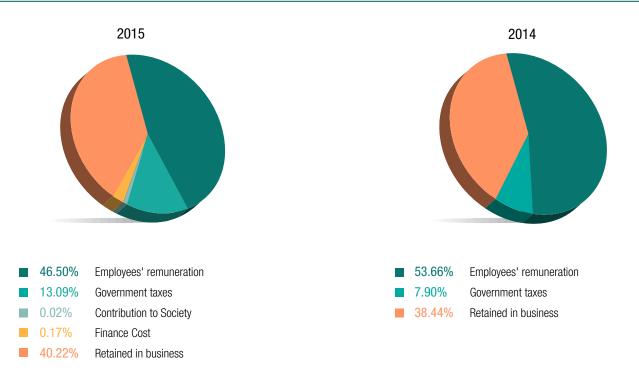
Performance at a Glance





Statement of Value Added For the year ended 31 December 2015

	2015	2014
	Rupee	s '000 ———
Wealth Generated Net Premium Revenue	1,091,884	971,450
Commission from reinsurers	198,365	188,287
	110,438	144,297
Investment income and profit on bank deposits	,	,
Rental income	2,887	3,069
Other income - net	2,286	811
Loss from Window Takaful Operations	(1,952)	-
	1,403,908	1,307,914
Less:		
Claims, commission and expenses (excluding employees remuneration,		
depreciation and other taxes)	818,323	815,142
Net wealth generated	585,585	492,772
Wealth distribution:		
Employees' remuneration	272,296	264,436
Government taxes (includes income tax and other taxes)	76,638	38,937
Finance cost	983	-
Contribution to Society	100	_
Retained in business:	100	
Depreciation and amortization	39,326	28,340
Earnings	196,242	161,059
Lamingo	235,568	189,399
	200,000	100,000
Total Wealth Distributed	585,585	492,772



Financial Statement Analysis - Vertical

	2015	10	2014		2013		2012		2011		2010	_
Balance Sheet	Rupees '000	%										
Cash and Bank Deposits	115,264	4.06	133,969	5.36	119,602	5.34	483,242	21.73	130,566	8.45	91,251	6.28
Loans to Employees	1,488	0.02	1,586	90.0	1,111	0.02	1,736	0.08	1,190	0.08	2,159	0.15
Investments	1,157,928	40.75	1,014,304	40.61	864,102	38.61	605,034	27.20	503,413	32.58	457,772	31.49
Investment Properties	45,741		47,051	1.88	48,361	2.16	49,671	2.23	50,981	3.30	52,291	3.60
Deferred Taxation	11,232	0.40	3,942	0.16	7,190	0.32	4,595	0.21	3,282	0.21	877	90.0
Other Assets	1,360,156	47.86	1,247,777	49.95	1,130,506	50.51	1,003,037	45.10	807,558	52.27	801,936	55.16
Fixed Assets- Tangible and Intangible	99,524	3.50	49,321	1.97	67,123	3.00	669'92	3.45	47,990	3.11	47,648	3.28
Takaful Assets	50,368	1.77			1		ı	1			1	
Total Assets	2,841,701	100.00	2,497,950	100.00	2,237,995	100.00	2,224,014	100.00	1,544,980	100.00	1,453,934	100.00
Total Equity	975,777	34.34	779,535	31.21	618,475	27.64	502,897	22.61	432,207	27.97	315,833	21.72
Underwriting Provisions	1.412.067	49.69	1.344.770	53.83	1.307.779	58.44	1,084,383	48.76	810.378	52.45	833.019	57.29
Staff Retirement Benefits	19,737	0.69	15,132	0.61	11,081	0.50	9,916	0.45	9,178	0.59	6,951	0.48
Creditors and Accruals	381,616	13.43	343,744	13.76	281,639	12.58	617,859	27.78	280,647	18.17	290,058	19.95
Finance Lease Liability	31,474	1.1		1		1		1		1		1
Other Liabilities	18,710	99.0	14,769	0.59	19,021	0.85	8,959	0.40	12,570	0.81	8,073	0.56
Takaful Liabilities	2,320	0.082	•	1	•	•	1	1	•	1	•	
Total Share Holders' Equity and Liabilities	2,841,701	100.00	2,497,950	100.00	2,237,995	100.00	2,224,014	100.00	1,544,980	100.00	1,453,934	100.00
Profit & Loss Account												
Net Premium Revenue	1,091,884	100.00	971,450	100.00	841,925	100.00	699,947	100.00	633,283	100.00	639,901	100.00
Net Claims	537,792	49.25	561,424	57.79	464,838	55.21	372,934	53.28	327,857	51.77	385,890	00.30
Expenses	271,148	24.83	260,299	26.79	220,939	26.24	194,921	27.85	182,398	28.80	153,942	24.06
Net Commission	54,965	5.03	60,074	6.18	50,616	6.01	33,715	4.82	19,322	3.05	890'6	1.42
Investment Income Including Rental & - Bank Deposits Returns	113,325	10.38	136,925	14.09	75,528	8.97	64,826	9.26	56,482	8.92	56,246	8.79
Other Income Including Share of Profit of Associates	4,552	0.42	13,608	1.40	14,446	1.72	13,280	1.90	10,141	1.60	6,810	1.06
Finance Cost	983	•	•	•	1	•	•	•		٠	1	•
General and Administration Expenses	177,935	16.30	158,118	16.27	147,103	17.47	157,521	22.50	130,051	20.54	118,811	18.57
Impairment in Value of Available for Sale Securities	4,251	0.39	1	•	1	•	1	•	1	•	64,738	10.12
Profit Before Window Takaful Operations and Tax	276,868	25.36	202,216	20.81	149,636	17.77	86,393	12.34	78,921	12.46	53,347	8.34
Loss from Window Takaful Operations	1,952	0.002	•	1	1	•	1	•	1	•	1	1
Taxation - net	76,408	7.00	38,801	3.99	30,571	3.63	12,107	1.73	13,487	2.13	5,929	0.93
Profit After Tax	198,508	18.18	163,415	16.82	119,065	14.14	74,286	10.61	65,434	10.33	47,418	7.41

Financial Statement Analysis - Horizontal

			Rupees '000	000,				% increas	% increase / (decrease) over preceding year	e) over prece	ding year	
Balance Sheet	2015	2014	2013	2012	2011	2010	2015	2014	2013	2012	2011	2010
Cash and Bank Deposits	115,264	133,969	119,602	483,242	130,566	91,251	(13.96)	12.01	(75.25)	270.11	43.08	(20.15)
Loans to Employees	1,488	1,586	1,111	1,736	1,190	2,159	(6.18)	42.75	(36.00)	45.88	(44.88)	(48.57)
Investments	1,157,928	1,014,304	864,102	605,034	503,413	457,772	14.16	17.38	42.82	20.19	9.97	10.68
Investment Property	45,741	47,051	48,361	49,671	50,981	52,291	(2.78)	(2.71)	(5.64)	(2.57)	(2.51)	100.00
Deferred Taxation	11,232	3,942	7,190	4,595	3,282	877	184.93	(45.17)	56.47	40.01	274.23	100.00
Other Assets	1,360,156	1,247,777	1,130,506	1,003,037	807,558	801,936	9.01	10.37	12.71	24.21	0.70	50.45
Fixed Assets - Tangible and Intangible	99,524	49,321	67,123	669'92	47,990	47,648	101.79	(26.52)	(12.49)	59.85	0.72	(63.53)
Takaful Assets	50,368	•	•	•	1	•	100.00	•	•	•	•	•
Total Assets	2,841,701	2,497,950	2,237,995	2,224,014	1,544,980	1,453,934	13.76	11.62	0.63	43.95	6.26	21.59
. Total Equity	975,777	779,535	618,475	502,897	432,207	315,833	25.17	26.04	22.98	16.36	36.85	17.67
Underwriting Provisions	1,412,067	1,344,770	1,307,779	1,084,383	810,378	833,019	2.00	2.83	20.60	33.81	(2.72)	7.27
Staff Retirement Benefits	19,737	15,132	11,081	9,916	9,178	6,951	30.43	36.56	11.75	8.04	32.04	(43.46)
Creditors and Accruals	381,616	343,744	281,639	617,859	280,647	290,058	11.02	22.05	(54.42)	120.16	(3.24)	343.76
Finance Lease Liability	31,474	1	•	•	•		100.00	,		•		•
Other Liabilities	18,710	14,769	19,021	8,959	12,570	8,073	26.68	(22.35)	112.31	(28.73)	55.70	(88.96)
- Takaful Liabilities	2,320	•	•	•	•	1	•	1	•			1
Total Share Holders' Equity - and Liabilities	2,841,701	2,497,950	2,237,995	2,224,014	1,544,980	1,453,934	13.76	11.62	0.63	43.95	6.26	21.59
Profit & Loss Account												
Net Premium Revenue	1,091,884	971,450	841,925	699,947	633,283	639,901	12.40	15.38	20.28	10.53	(1.03)	(20.53)
Net Claims	537,792	561,424	464,838	372,934	327,857	385,890	(4.21)	20.78	24.64	13.75	(15.04)	(26.14)
Expenses	271,148	260,299	220,939	194,921	182,398	153,942	4.17	17.81	13.35	6.87	18.48	(0.68)
Net Commission	54,965	60,074	50,616	33,715	19,322	890'6	(8.50)	18.69	50.13	74.49	113.08	(81.49)
Investment Income Including - Rental & Bank Deposits Returns	113,325	136,925	75,528	64,826	56,482	56,246	(17.24)	81.29	16.51	14.77	0.42	326.98
Other Income	4,552	13,608	14,446	13,280	10,141	6,810	(66.55)	(2.80)	8.78	30.95	48.91	(69.57)
Finance Cost	688	1	1	1	1	1	100.00	•		1	•	1
General and Administration - Expenses	177,935	158,118	147,103	157,521	130,051	118,811	12.53	7.49	(6.61)	21.12	9.46	29.92
Impairment in Value of - Available for Sale Securities	4,251	•	•	•		64,738	100.00	,	•	•	•	196.97
Profit Before Window Takaful Operations and Tax	276,868	202,216	149,636	86,393	78,921	53,347	36.95	35.14	73.20	9.47	47.94	453.86
Loss from Window Takaful Operations	1,952	•	•	•	•		(100.00)	•		•		
Taxation - net	76,408	38,801	30,571	12,107	13,487	5,929	96.92	26.92	152.51	(10.23)	127.48	(52.46)
Profit After Tax	198,508	163,415	119,065	74,286	65,434	47,418	21.47	37.25	60.28	13.53	37.99	272.15

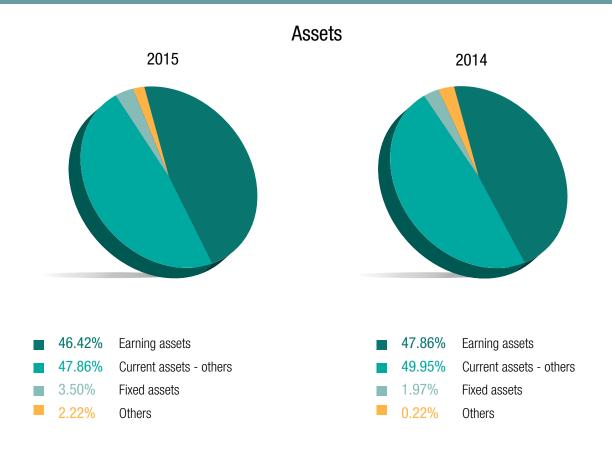
A Glimpse of Six Years Performance

				(Rupees i	(Rupees in Thousands unless stated otherwise)	l otherwise)
Financial Position	2015	2014	2013	2012	2011	2010
		00000				11 17 00 00 00 00 00 00 00 00 00 00 00 00 00
Pard-Up Capital	388,344	388,344	388,344	323,620	308,210	203,775
General Reserve	74,658	74,658	74,658	74,658	74,658	74,658
Equity	975,777	779,535	618,475	502,897	432,207	315,833
Underwriting Reserve	986,731	895,426	926,428	767,175	465,342	491,774
Investments	1,157,928	1,014,304	864,102	605,034	503,413	457,772
Investment Property	45,741	47,051	48,361	49,671	50,981	52,291
Fixed Assets - Tangible and Intangible	99,524	49,321	67,123	76,699	47,990	47,648
Retained Profit	512,775	316,533	155,474	104,619	49,350	37,397
a Total Assets	2,841,701	2,497,950	2,237,995	2,224,014	1,544,980	1,453,934
Market Share Price (Rupees)	32.40	27.40	19.50	13.51	8.07	11.00
Breakup Value Per Share (Rupees)	25.13	20.07	15.93	15.54	14.03	15.49
ns Financial Performance u						
Gross Premium Written	2 005 056	1 719 458	1 605 033	1 413 554	1 106 539	1 350 017
	1 001 884	071 450	841 925	600 047	633 283	639 901
	537 702	561,127	767.838	372 037	327,857	385,800
	267,700	124,100	104,000	100,204	120,027	000,000
	337,909	209,801	206,764	165,807	142,350	109,137
Management Expenses	271,148	260,299	220,939	194,921	182,398	153,942
Administration Expenses	177,935	158,118	147,103	157,521	130,051	118,811
Investment and Other Income	117,877	150,533	89,974	78,106	66,623	63,056
Finance Cost	983	1	1	1		1
Profit Before Window Takaful Operations and Tax	276,868	202,216	149,636	86,393	78,921	53,347
Loss from Window Takaful Operations	1,952	1	ı	ı	1	1
Profit After Tax	198,508	163,415	119,065	74,286	65,434	47,418
Dividend (Restated)	1	ı	ı	20% (B)	5% (B)	10% (B)
Earning Per Share (Rupees)	5.11	4.21	3.07	1.91	2.18	2.33
Cash Flows Summary						
Operating Activities	120,099	28,955	(169,060)	435,940	(17,098)	(53,585)
Investing Activities	(137,800)	(14,587)	(194,579)	(83,264)	5,473	31,318
Financing Activities	(1,004)	1 (0	1 0	1 0	50,940	(759)
Cash & Cash Equiv. at the year end	115,264	133,969	119,602	483,242	130,566	1,25,

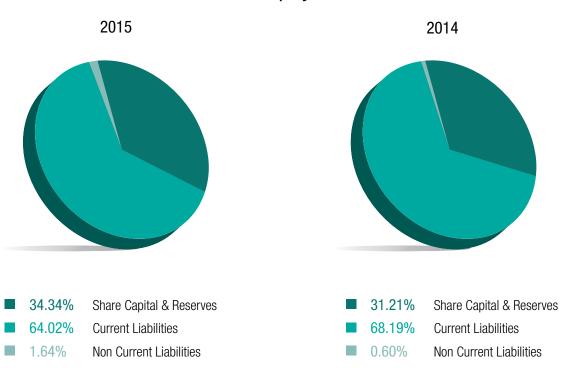
Financial Ratios

		C107	4014	2013	2012	7011	2010
Profitability							
Profit Before Tax / Gross Premium	%	13.72	11.76	9.32	6.11	7.14	3.93
Profit Before Tax / Net Premium	%	25.18	20.82	17.77	12.34	12.48	8.28
Profit After Tax / Gross Premium	%	9.93	9.50	7.42	5.26	5.87	3.48
Profit After Tax / Net Premium	%	18.22	16.82	14.14	10.61	10.27	7.34
Underwriting Result / Gross Premium	%	16.86	12.20	12.88	11.73	12.83	8.07
Underwriting Result / Net Premium	%	30.95	21.60	24.56	23.69	22.43	17.03
Profit Before Tax / Total Income	%	21.74	17.11	15.23	10.64	11.29	7.54
Profit After Tax / Total Income	%	15.70	13.82	12.12	9.15	9.29	69.9
Combined ratio	%	73.41	75.38	73.75	75.36	72.50	65.68
Net Claims / Net Premium	%	49.27	57.79	55.21	53.28	51.82	60.31
Management Expense / Net Premium	%	24.82	26.79	26.24	27.85	28.75	24.06
Return to Share Holders							
Return on Equity - PAT	%	20.39	26.42	23.68	17.19	15.05	14.87
Earnings Growth	%	22.09	37.25	60.28	13.53	38.3	(267.86
Return on Assets (Book value)	%	7.00	6.54	5.32	3.34	4.21	3.23
Earnings Per Share	Rs.	5.11	4.21	3.07	1.91	2.18	2.33
Breakup Value Per Share	Rs.	25.13	20.07	15.93	15.54	14.03	15.49
Market Share Price	Rs.	32.40	27.40	19.50	13.51	8.07	11.00
Performance / Liquidity							
Current Ratio	Times	1.43	1.34	1.22	1.15	1.35	1.24
Cash / Current Liabilities	Times	90'0	0.08	0.07	0.28	0.12	0.08
Total Assets Turnover	Times	0.71	69.0	0.72	0.64	0.72	0.93
Fixed Assets Turnover	Times	20.05	35.08	23.91	18.43	23.06	28.13
Total Liabilities / Equity	Times	1.91	2.23	2.62	3.42	2.58	3.6
Paid-up Capital / Total Assets	%	13.65	15.55	17.35	14.55	19.94	14.03
Earning Assets / Total Assets	%	46.41	47.85	46.11	51.17	44.34	41.33
Equity / Total Assets	%	34.34	31.21	27.64	22.61	27.96	21.73
Cach Flowe from Onerations / Sales	/0	00 4	00'	(CL)		Ę L	(00)

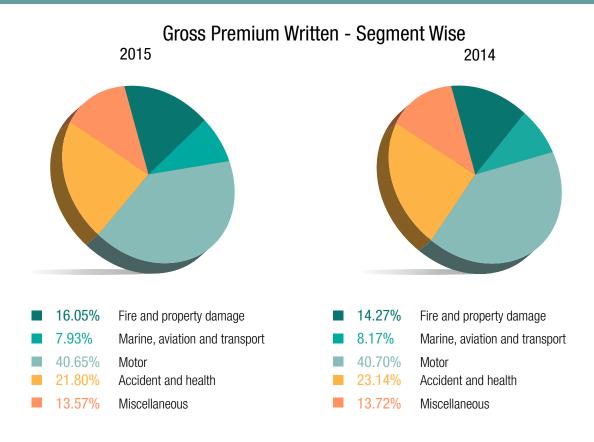
Graphical Composition of Balance Sheet



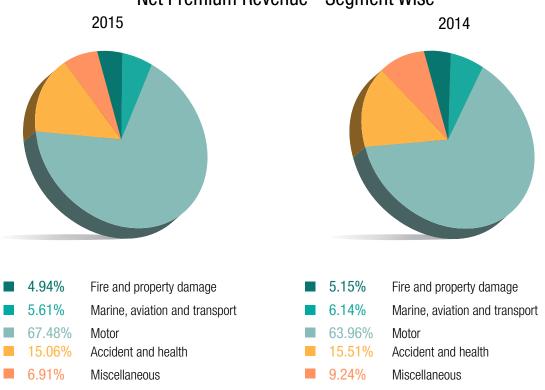
Shareholders' Equity and Liabilities



Graphical Analysis of Profit & Loss



Net Premium Revenue - Segment Wise



Financial Calendar



Financial Statements

	40 42
Review Report on Compliance with the CCG	42
Shariah Compliance Report	43
Shariah Advisor's Report	45
Auditor's Report to the Members	46
Auditor's Report to the Members on Window Takaful Operations	47
Balance Sheet	48
Profit and Loss Account/Statement of Comprehensive Income	50
Statement of Cash Flows	51
Statement of Changes in Equity	53
Statement of Premiums	54
Statement of Claims	55
Statement of Expenses	56
Statement of Investment Income	57
Notes to the Financial Statements	58
Annexure - Window Takaful Operations	111



Statement of Compliance

with the Code of Corporate Governance For the year ended 31 December 2015

This statement is being presented to comply with the Code of Corporate Governance (CCG) contained in the Listing Regulations of the Pakistan Stock Exchange for the purpose of establishing a framework of good governance, whereby a listed company is managed in compliance with the best practices of corporate governance.

The Company has applied the principles contained in the CCG in the following manner:

1. The Company encourages representation of non-executive directors and directors representing minority interests on its Board of Directors. At present the Board includes:

Category Independent Directors	Name Mr. Abdul Hai Mahmood Bhaimia Syed Shahid Hussain
Non-Executive Directors	Lt Gen Khalid Rabbani (Retd) Maj Gen Syed Taqi Naseer Rizvi (Retd) Maj Gen Hamid Mahmud (Retd) Brig M. Ibrahim Khan (Retd) Brig M. Aslam Khan (Retd) Malik Riffat Mehmood

The independent directors meet the criteria of independence under clause i (b) of the CCG.

- 2. The directors have confirmed that none of them is serving as a director on more than seven listed companies, including this company (excluding the listed subsidiaries of listed holding companies where applicable).
- 3. All the directors of the Company are registered as taxpayers and none of them has defaulted in payment of any loan to a banking company, DFI or NBFI or, being a member of a stock exchange, has been declared as a defaulter by that stock exchange.
- 4. Five casual vacancies occurred on the Board during the year 2015 which were duly filled within the stipulated time of 90 days.
- 5. The Company has prepared a "Code of Conduct" and has ensured that appropriate steps have been taken to disseminate it throughout the Company along with its supporting policies and procedures.
- 6. The board has developed vision and mission statements, overall corporate strategy and significant policies of the Company. A complete record of particulars of significant policies along with the dates on which they were approved or amended has been maintained.
- 7. All the powers of the board have been duly exercised and decisions on material transactions, including appointment and determination of remuneration and terms and conditions of employment of the CEO, other executive and non-executive directors, have been taken by the board/shareholders.
- 8. The meetings of the board were presided over by the Chairman and the board met at least once in every quarter. Written notices of the board meetings, along with agenda and working papers, were circulated at least seven days before the meetings. The minutes of the meetings were appropriately recorded and circulated.
- 9. The Directors are well conversant with listing regulations, legal requirement and operational imperatives of the Company, and as such are fully aware of their duties and responsibilities. Brig M. Ibrahim Khan (Retd) obtained the certification under the directors' training program during the year. Consequently, one director and the President & CE now have the said certification.
- 10. The board has approved appointment of CFO, Company Secretary and Head of Internal Audit, including their remuneration and terms and conditions of employment.

Statement of Compliance

with the Code of Corporate Governance For the year ended 31 December 2015

- 11. The directors' report for this year has been prepared in compliance with the requirements of the CCG and fully describes the salient matters required to be disclosed.
- 12. The financial statements of the company were duly endorsed by CEO and CFO before approval of the board.
- 13. The directors, CEO and executives do not hold any interest in the shares of the company other than that disclosed in the pattern of shareholding.
- 14. The company has complied with all the corporate and financial reporting requirements of the CCG.
- 15. The Board has formed an audit committee. It comprises of three members, who are non-executive directors including the chairman of the committee.
- 16. The meetings of the audit committee were held at least once every quarter prior to approval of interim and final results of the company and as required by the CCG. The terms of reference of the committee have been formed and advised to the committee for compliance.
- 17. The meeting of underwriting, claims settlement, reinsurance & coinsurance and investment committees were held regularly during the year.
- 18. The Board has formed Human Resource & Remuneration Committee. It comprises 3 members, one of whom is executive director and other members including the Chairman are non-executive directors.
- 19. The Board has set up an effective Internal Audit function which is considered suitably qualified and experienced for the purpose and is conversant with the policies and procedures of the Company.
- 20. All related party transactions during the year were arm's length basis and these have been placed before the Audit Committee and the Board of Directors. These transactions are duly reviewed and approved by the Audit Committee and the Board of Directors.
- 21. The statutory auditors of the company have confirmed that they have been given a satisfactory rating under the quality control review program of the ICAP, that they or any of the partners of the firm, their spouses and minor children do not hold shares of the company and that the firm and all its partners are in compliance with International Federation of Accountants (IFAC) guidelines on code of ethics as adopted by the ICAP.
- 22. The statutory auditors or the persons associated with them have not been appointed to provide other services except in accordance with the listing regulations and the auditors have confirmed that they have observed IFAC guidelines in this regard.
- 23. The 'closed period', prior to the announcement of interim/final results, and business decisions, which may materially affect the market price of company's securities, was determined and intimated to directors, employees and stock exchange(s).
- 24. Material/price sensitive information has been disseminated among all market participants at once through stock exchange.
- 25. We confirm that all other material principles enshrined in the CCG have been complied with.

For and on behalf of the Board

Lt Gen Khalid Rabbani (Retd) Chairman

21 March, 2016 Rawalpindi



KPMG Taseer Hadi & Co.

Chartered Accountants Sixth Floor, State Life Building No. 5 Jinnah Avenue, Blue Area Islamabad, Pakistan Telephone + 92 (51) 282 3558 + 92 (51) 282 5956 Fax + 92 (51) 282 2671 Internet www.kpmg.com.pk

REVIEW REPORT TO THE MEMBERS ON STATEMENT OF COMPLIANCE WITH THE CODE OF CORPORATE GOVERNANCE

We have reviewed the enclosed Statement of Compliance with the best practices contained in the Code of Corporate Governance ("the Code") prepared by the Board of Directors of askari general insurance company limited ("the Company") for the year ended 31 December 2015 to comply with the requirements of Listing Regulations No. 35 (XI) of Pakistan Stock Exchange Limited, where the Company is listed.

The responsibility for compliance with the Code is that of the Board of Directors of the Company. Our responsibility is to review, to the extent where such compliance can be objectively verified, whether the Statement of Compliance reflects the status of the Company's compliance with the provisions of the Code and report if it does not and to highlight any non-compliance with the requirements of the Code. A review is limited primarily to inquiries of the Company's personnel and review of various documents prepared by the Company to comply with the Code.

As a part of our audit of the financial statements we are required to obtain an understanding of the accounting and internal control systems sufficient to plan the audit and develop an effective audit approach. We are not required to consider whether the Board of Directors' statement on internal control covers all risks and controls or to form an opinion on the effectiveness of such internal controls, the Company's corporate governance procedures and risks.

The Code requires the Company to place before the Audit Committee, and upon recommendation of the Audit Committee, place before the Board of Directors for their review and approval its related party transactions distinguishing between transactions carried out on terms equivalent to those that prevail in arm's length transactions and transactions which are not executed at arm's length price and recording proper justification for using such alternate pricing mechanism. We are only required and have ensured compliance of this requirement to the extent of the approval of the related party transactions by the Board of Directors upon recommendation of the Audit Committee. We have not carried out any procedures to determine whether the related party transactions were undertaken at arm's length price or not.

Based on our review nothing has come to our attention which causes us to believe that the Statement of Compliance does not appropriately reflect the Company's compliance, in all material respects, with the best practices contained in the Code as applicable to the Company for the year ended 31 December 2015.

Date: 21 March 2016

Islamabad

| WMULLY Tauen Had 4/KPMG Taseer Hadi & Co.

Chartered Accountants Engagement partner: Syed Bakhtiyar Kazmi

KPMG Taseer Hadi & Co., a Partnership firm registered in Pakistan and a member firm of the KPMG network of independent member firms affiliated with KPMG International Cooperative. ("KPMG International"), a Swiss entity.



1014,Uni Centre, 1.1. Chundrigar Road, Karachi, Pakistan.
Phones : 021-3241-4057
: 021-3241-4163
Fax: 021-3241-6288

E-mail: sms@Smsco.pk mfsandco@Cyber.net.pk

INDEPENDENT ASSURANCE REPORT TO THE BOARD OF DIRECTORS AND SHARIAH ADVISOR OF THE COMPANY IN RESPECT OF COMPANY'S COMPLIANCE WITH THE TAKAFUL RULES, 2012 AND SHARIAH RULES AND PRINCIPLES PRESCRIBED BY THE SHARIAH ADVISOR

We have performed an independent assurance engagement (Shariah Compliance Audit) of Askari General Insurance Company Limited (the Company) to ensure that the Company has complied with the Takaful Rules 2012 and Shariah rules and principles prescribed by the Shariah Advisor/Board of the Company during the period from August 10, 2015 to December 31, 2015.

2. Management's Responsibility for Shariah Compliance

It is the responsibility of the Company to ensure that the financial arrangements, contracts. products and transactions entered into by the Company and Askari General Insurance Company Limited Waqf Fund (the Waqf) with participants, other financial institutions and stakeholders are, in substance and in their legal form, in compliance with the requirements of Shariah rules and principles as determined by the Shariah Advisor/ Board and the Takaful Rules. 2012.

3. Our Responsibility

- 3.1 Our responsibility in connection with this engagement is to express an opinion based on the procedures performed on a sample basis, whether these financial arrangements. Contracts, products and transactions are in compliance with the requirements of the Shariah rules and principles as prescribed by the Company's Shariah Advisor/Board and the Takaful Rules, 2012.
- 3.2 The procedures selected by us for the engagement depended on our judgment. Including the assessment of the risks of material non-compliance with the said Shariah rules and principles. In making those risk assessments; we considered such internal control procedures as were relevant to the Company's compliance with the Shariah rules and principles. Our engagement was. however, not intended for expressing opinion on the effectiveness of the Company's internal controls for purposes of compliance with the Shariah rules and principles.
- 3.3 We believe that the evidence we have obtained through performing our procedures on a sample basis were sufficient and appropriate to provide a basis for our opinion.
- 3.4 During the course of our assignment, we came across certain matters that have been brought to the attention of the Shariah Advisor/ Board and the management of the Company entailing certain Shariah issues.. We were informed that it was the opinion of the Shariah Advisor/Board that such matters have no materially adverse Shariah compliance effect. In addition interpretation and conclusion of the Shariah Advisor/Board of the Company is considered final for the purpose of interpretation of the Shariah matters mentioned in the Takaful Rules. 2012.

4. Framework for the Engagement

We have conducted our engagement in accordance with International Standard for Assurance Engagements 3000 (ISAE 3000) issued by the International Auditing and Assurance Standards Advisor of the International Federation of Accountants. This Standard requires that we comply with ethical requirements and plan and perform the engagement to obtain reasonable assurance regarding the subject-matter i.e. the Company's compliance with the Shariah rules and principles as determined by the Shariah Advisor/Board and the Takaful Rules., 2012.

5. Our Opinion

In our opinion, based on the sample selected, the financial arrangements, contracts, products and transactions entered into by the Company and the Waqf, as the case may be, for the period from August 10, 2015 to December 31, 2015 are in compliance with the requirements of the Shariah rules and principles as prescribed by the Shariah Advisor/Board and the Takaful Rules, .2012 in all material respects.

SM Sulan & Co.

S.M.Suhail & Co. Chartered Accountants Karachi.

Our Ref: SMS-A-2062016 Date: 16 March 2016

Shariah Advisor's Report to the Board of Directors

For the period from 10 August 2015 to 31 December 2015

As Shariah Advisor of Askari General Insurance-Window Takaful Operations (WTO), I have reviewed all the product documents including Waqf Deed, PTF Policies, Takaful Policies, Brochures, MOU with Islamic Banks, and Re-takaful Agreements etc and I have found them in accordance with Shariah Principles. Further, I confirm that the Takaful participant documents issued during the year under review are In accordance with the guidelines of Shariah.

Segregation of Window Takaful Operations is the essential part of valid Takaful operations. Askari General Insurance Company Window Takaful Operation has segregated Takaful Funds, Investments, Bank Accounts and Systems from its conventional insurance business, as per requirement of Shariah.

For the fulfillment of the financial needs of Window Takaful Operations, Askari General Insurance Company-WTO has arranged Shariah Compliant Funds and has made all expenses of Takaful including the seed money of Waqf from these funds.

Based on the information provided to me I found the overall operations at Askari General Insurance-WTO in accordance with the Shariah principles.

Mufti Ehsan Waquar

E.W. June

Shariah Advisor March 16, 2016



KPMG Taseer Hadi & Co.

Chartered Accountants Sixth Floor, State Life Building No. 5 Jinnah Avenue, Blue Area Islamabad, Pakistan Telephone + 92 (51) 282 3558

+ 92 (51) 282 5956 Fax + 92 (51) 282 2671 Internet www.kpmg.com.pk

AUDITORS' REPORT TO THE MEMBERS of askari general insurance company limited

We have audited the annexed financial statements comprising of:

- (i) balance sheet;
- (ii) profit and loss account / statement of comprehensive income;
- (iii) statement of changes in equity;
- (iv) statement of cash flows;
- (v) statement of premiums;
- (vi) statement of claims;
- (vii) statement of expenses; and
- (viii) statement of investment income

of askari general insurance company limited ("the Company") as at 31 December 2015 together with the notes forming part thereof, for the year then ended.

It is the responsibility of the Company's Board of Directors to establish and maintain a system of internal control, and prepare and present the financial statements in conformity with the approved accounting standards as applicable in Pakistan and the requirements of the Insurance Ordinance, 2000 (XXXIX of 2000) and the Companies Ordinance, 1984 (XLVII of 1984). Our responsibility is to express an opinion on these statements based on our audit.

We conducted our audit in accordance with the International Standards on Auditing as applicable in Pakistan. Those standards require that we plan and perform the audit to obtain reasonable assurance about whether the financial statements are free of material misstatement. An audit includes examining, on a test basis, evidence supporting the amounts and disclosures in the financial statements. An audit also includes assessing the accounting policies used and significant estimates made by management, as well as, evaluating the overall financial statements presentation. We believe that our audit provides a reasonable basis for our opinion.

In our opinion:

- a) proper books of account have been kept by the Company as required by the Insurance Ordinance, 2000 and the Companies Ordinance, 1984;
- b) the financial statements together with the notes thereon have been drawn up in conformity with the Insurance Ordinance, 2000 and the Companies Ordinance, 1984, and accurately reflect the books and records of the Company and are further in accordance with accounting policies consistently applied except for change as mentioned in note 5 with which we concur;
- c) the financial statements together with the notes thereon present fairly, in all material respects, the state of the Company's affairs as at 31 December 2015 and of the profit, its cash flows and changes in equity for the year then ended in accordance with approved accounting standards as applicable in Pakistan, and give the information required to be disclosed by the Insurance Ordinance, 2000 and the Companies Ordinance, 1984; and
- d) no Zakat was deductible at source under the Zakat and Ushr Ordinance, 1980 (XVIII of 1980).

Date: 21 March 2016 Islamabad KPMG Taseer Hadi & Co.
Chartered Accountants
Engagement partner:
Syed Bakhtiyar Kazmi

KPMG Taseer Hadi & Co., a Partnership firm registered in Pakistan and a member firm of the KPMG network of independent member firms affiliated with KPMG International Cooperative. ("KPMG International"), a Swiss entity.



KPMG Taseer Hadi & Co.

Chartered Accountants Sixth Floor, State Life Building No. 5 Jinnah Avenue, Blue Area Islamabad, Pakistan Telephone + 92 (51) 282 3558 + 92 (51) 282 5956

+ 92 (51) 282 5956 Fax + 92 (51) 282 2671 Internet www.kpmg.com.pk

AUDITORS' REPORT TO THE MEMBERS of askari general insurance company limited - Window Takaful Operations

We have audited the annexed financial statements comprising of:

- (i) balance sheet;
- (ii) profit and loss account / statement of comprehensive income;
- (iii) statement of changes in fund;
- (iv) statement of cash flows;
- (v) statement of contributions;
- (vi) statement of claims;
- (vii) statement of expenses of operator's fund;
- (viii) statement of expenses of participants' takaful fund; and
- (ix) statement of investment income

of askari general insurance company limited - Window Takaful Operations ("the Operator") as at 31 December 2015 together with the notes forming part thereof, for the period then ended.

It is the responsibility of the Operator's Board of Directors to establish and maintain a system of internal control, and prepare and present the financial statements in conformity with the approved accounting standards as applicable in Pakistan and the requirements of the Insurance Ordinance, 2000 (XXXIX of 2000) and the Companies Ordinance, 1984 (XLVII of 1984). Our responsibility is to express an opinion on these statements based on our audit.

We conducted our audit in accordance with the International Standards on Auditing as applicable in Pakistan. Those standards require that we plan and perform the audit to obtain reasonable assurance about whether the financial statements are free of material misstatement. An audit includes examining, on a test basis, evidence supporting the amounts and disclosures in the financial statements. An audit also includes assessing the accounting policies used and significant estimates made by management, as well as, evaluating the overall financial statements presentation. We believe that our audit provides a reasonable basis for our opinion.

In our opinion:

- a) proper books of account have been kept by the Company as required by the Insurance Ordinance, 2000 and the Companies Ordinance, 1984;
- b) the financial statements together with the notes thereon have been drawn up in conformity with the Insurance Ordinance, 2000 and the Companies Ordinance, 1984, and accurately reflect the books and records of the Company and are further in accordance with accounting policies consistently applied;
- c) the financial statements together with the notes thereon present fairly, in all material respects, the state of the Operator's affairs as at 31 December 2015 and of the loss, its comprehensive income, its cash flows and changes in equity for the year then ended in accordance with approved accounting standards as applicable in Pakistan, and give the information required to be disclosed by the Insurance Ordinance, 2000 and the Companies Ordinance, 1984; and
- d) no Zakat was deductible at source under the Zakat and Ushr Ordinance, 1980 (XVIII of 1980)

Date: 21 March 2016

Islamabad

MANUAY Tawn Had 4/2

KPMG Taseer Hadi & Co. Chartered Accountants Engagement partner: Syed Bakhtiyar Kazmi

KPMG Taseer Hadi & Co., a Partnership firm registered in Pakistan and a member firm of the KPMG network of independent member firms affiliated with KPMG International Cooperative. ("KPMG International"), a Swiss entity.

Balance Sheet As at 31 December 2015

	Noto	2015	2014
Share Capital and Reserves Authorized share capital 100,000,000 (2014: 100,000,000) ordinary	Note -	———— Rupees '	000
shares of Rs. 10 each		1,000,000	1,000,000
Paid up share capital	6	388,344	388,344
Retained earnings		512,775	316,533
Reserves		74,658	74,658
Underweiting Descriptors		975,777	779,535
Underwriting Provisions Provision for outstanding claims (including IBNR)	Γ	330,310	357,316
Provision for unearned premium		986,731	895,426
Commission income unearned		95,026	92,028
Commoder modific undamod	L	1,412,067	1,344,770
Deferred Liability		, , ,	,- , -
Staff compensated absences	7	19,737	15,132
Creditors and Accruals	_		
Premium received in advance		20,183	16,159
Amounts due to other insurers / reinsurers		165,073	164,534
Accrued expenses		20,234	18,985
Taxation - Provision less payments	_	4,354	-
Other creditors and accruals	8	171,772	144,066
Downstings		381,616	343,744
Borrowings Liabilities against assets subject to finance lease	9	31,474	_
Elabilities against assets subject to ilitaries lease	3	31,77	
Other Liabilities			
Unclaimed dividend		809	830
Others		17,901	13,939
	_	18,710	14,769
TOTAL LIABILITIES		1,863,604	1,718,415
Total liabilities of Window Takaful Operations - Operators' Fund (OPF)	36	2,320	-
TOTAL EQUITY AND LIABILITIES		2,841,701	2,497,950

CONTINGENCIES AND COMMITMENTS

10

The annexed notes 1 to 37 form an integral part of these financial statements.

Abdul Waheed **President & Chief Executive** Brig M. Ibrahim Khan (Retd) Director

Balance Sheet As at 31 December 2015

	Note -	2015 Rupees '	2014
Cash and Bank Deposits	11010	Hapooo	
Cash and other equivalents	11	1,098	1,062
Current and other accounts	12	114,166	132,907
Total Cash and Bank	L	115,264	133,969
Advances to Employees	13	1,488	1,586
Investments	14	1,157,928	1,014,304
Investment Property	15	45,741	47,051
Deferred Taxation	16	11,232	3,942
Current Assets - Others	_		
Premium due but unpaid - unsecured, considered good Amounts due from other insurers /	17	514,021	425,640
reinsurers - unsecured, considered good	18	132,049	149,669
Salvage recoveries accrued		6,865	9,632
Accrued investment income		2,590	2,583
Reinsurance recoveries against outstanding			
claims - unsecured, considered good		172,084	146,802
Taxation - payment less provision		-	6,800
Deferred commission expense		62,965	59,330
Prepayments	19	447,082	421,647
Sundry receivables	20	22,500	25,674
		1,360,156	1,247,777
Fixed Assets	21		
Furniture and fixtures		5,536	7,588
Computer and office equipment		8,288	6,623
Motor vehicles		45,348	3,993
Tracking devices		34,466	15,630
Leasehold improvements		325	2,485
Software license		1,225	2,462
Capital work in progress		4,336	10,540
		99,524	49,321
Total assets from Window Takaful Operations - OPF	36	50,368	-
TOTAL ASSETS		2,841,701	2,497,950

Maj Gen Syed Taqi Naseer Rizvi (Retd) Director

Devely

Lt Gen Khalid Rabbani (Retd) Chairman

Profit and Loss Account / Statement of Comprehensive Income

Ваченна Ассонит	Note	Property Damage	Aviation and Transport		Health		Aggregate	Aggregate
ליכוומל אכנסמוור					napores coo			
Net premium revenue	22	53,915	61,285	736,822	164,409	75,453	1,091,884	971,450
Net claims		(17,117)	(52.799)	(299, 295)	(163,753)	(31,828)	(537,792)	(561,424)
Expenses	23	(11,190)	(12,720)	(197,453)	(34,124)	(12,661)	(271,148)	(260,299)
Net commission		36,415	2,556	(50,226)	48,769	17,451	54,965	60,074
Underwriting Results		62,023	25,322	189,848	15,301	45,415	337,909	209,801
Other Income and Expenses								
investment income							104,032	125,959
Rental income							2,887	3,069
Other income	24						4,552	3,167
Profit on bank deposits							6,406	7,897
Share of profit in associated company							1	10,441
Finance Cost							(883)	•
General and administration expenses	25						(177,935)	(158,118)
						ı	(61,041)	(7,585)
Profit before tax from General Insurance Operations							276,868	202,216
Loss from Window Takaful Operations - OPF	26						(1,952)	'
Profit before taxation							274,916	202,216
Provision for taxation	27						(76,408)	(38,801)
Profit after taxation							198,508	163,415
Other comprehensive income for the year								
Items that will not be reclassified subsequently to profit and loss account								
Effect of remeasurement of staff retirement benefit plan							(3,332)	(3,516)
fax effect on experience adjustments	27						1,066	1,160
Total other comprehensive income for the year						J	(2,266)	(2,356)
Total comprehensive income for the year							196,242	161,059
Profit and loss appropriation account								
Balance at commencement of the year							316,533	155,474
Total comprehensive income for the year							196,242	161,059
Balance of unappropriated profit at end of the year							512,775	316,533
	00							

The annexed notes 1 to 37 form an integral part of these financial statements.

Abdul Waheed President & Chief Executive

Brig M. Ibrahim Khan (Retd) Director

Lt Gen Khalid Rabbani (Retd) Chairman

Maj Gen Syed Taqi Naseer Rizvi (Retd) Director

Statement of Cash Flows

For the year ended 31 December 2015

	2015	2014
Operating Cash Flows	Rupees '	000 —
a) Underwriting activities:		
Premium received	1,926,894	1,515,934
Reinsurance premium paid	(399,004)	(374,764)
Claims paid	(1,017,248)	(854,646)
Reinsurance and other recoveries received	90,200	148,549
Commission paid	(109,771)	(110,727)
Commission received	86,784	101,183
Other underwriting payments (management expenses)	(238,634)	(227,038)
Net cash flows generated from underwriting activities	339,221	198,491
b) Other Operating activities:		
Income tax paid	(71,478)	(36,150)
General management expenses paid	(155,073)	(145,092)
Other operating receipts	7,331	12,181
Advances to employees	98	(475)
Net cash used in other Operating activities	(219,122)	(169,536)
Total cash flows generated from all Operating activities	120,099	28,955
Investing activities:		
Profit / return received	12,642	13,833
Dividends received	8,321	1,683
Payments for investments	(1,028,228)	(677,309)
Proceeds from disposal of investments	924,071	648,720
Redemption of term finance certificates	-	6,237
Fixed capital expenditure	(57,250)	(10,754)
Proceeds from disposal of fixed assets	2,644	3,003
Total cash used in Investing activities	(137,800)	(14,587)
Financing activities:		
Financial charges paid	(983)	-
Dividend paid	(21)	-
Total cash used in Financing activities	(1,004)	
Net cash (used in)/ generated from all activities	(18,705)	14,368
Cash at beginning of the year	133,969	119,601
Cash at end of the year	115,264	133,969

The annexed notes 1 to 37 form an integral part of these financial statements.

Abdul Waheed President & Chief Executive

Brig M. Ibrahim Khan (Retd) Director

Min

Maj Gen Syed Taqi Naseer Rizvi (Retd) Director

Devery

Lt Gen Khalid Rabbani (Retd) Chairman

Statement of Cash Flows

For the year ended 31 December 2015

	2015	2014
Reconciliation to Profit and Loss Account:	Rupees	5 '000 ——
Operating cash flows	120,099	28,955
Depreciation expense	(39,326)	(28,340)
Financial Charges	(983)	-
Gain on disposal of fixed assets	2,139	1,478
Increase in assets other than cash	130,689	124,460
Decrease in liabilities other than running finance	(109,383)	(98,895)
Provision against doubtful debts	(8,283)	(5,888)
Unrealized gain on investments, held for trading	3,129	64,544
Provision for diminution in value of AFS investments	(4,251)	-
Dividend income	8,321	1,683
Investment income	28,764	27,754
Profit on bank deposits	6,406	7,897
Share of profit in associated company	-	10,441
Income tax provision	(76,408)	(38,802)
Gain on trading	68,069	32,027
Investment related expense	-	(49)
Tax paid	71,478	36,150
Profit after taxation from General Insurance Operations	200,460	163,415
Loss from Window Takaful Operations - OPF	(1,952)	-
Profit after taxation	198,508	163,415

Definition of cash:

Cash comprises of cash in hand, bank balances, stamp in hand and short term placements with banks which are readily convertible to cash in hand and which are used in the cash management function on a day-to-day basis.

Cash for the purpose of the statement of cash flows consist of:	2015	2014
	Rupees	s '000
Cash and other equivalents		
Cash in hand	837	807
Stamp in hand	261	255
	1,098	1,062
Current and other accounts		
On current accounts	16,086	17,825
On deposit accounts	98,080	115,082
	114,166	132,907
Total	115,264	133,969

The annexed notes 1 to 37 form an integral part of these financial statements.

Abdul Waheed President & Chief Executive Brig M. Ibrahim Khan (Retd) Director

Maj Gen Syed Taqi Naseer Rizvi (Retd) Director

Lt Gen Khalid Rabbani (Retd) Chairman

Statement of Changes in Equity For the year ended 31 December 2015

	Share capital		Reserves		Total	Total
	Issued,	Capital reserve	Revenue		reserves	equity
	subscribed	Share	General	Retained		
	and paid up	premium	reserve	earning		
			Rupee	s '000 ———		
As at 01 January 2014	388,344	4,658	70,000	155,474	230,132	618,476
Total comprehensive income for the year						
Profit for the year	-	-	-	163,415	163,415	163,415
Other comprehensive						
income for the year	-	-	-	(2,356)	(2,356)	(2,356)
Total comprehensive income for the year	-	-	-	161,059	161,059	161,059
As at 31 December 2014	388,344	4,658	70,000	316,533	391,191	779,535
	,	,		,	,	,
As at 01 January 2015	388,344	4,658	70,000	316,533	391,191	779,535
Total comprehensive income for the year						
Profit for the year	-	-	-	198,508	198,508	198,508
Other comprehensive income for the year	-	-	-	(2,266)	(2,266)	(2,266)
Total comprehensive income for the year	-	-	-	196,242	196,242	196,242
As at 31 December 2015	388,344	4,658	70,000	512,775	587,433	975,777

The annexed notes 1 to 37 form an integral part of these financial statements.

Abdul Waheed President & Chief Executive

Lt Gen Khalid Rabbani (Retd) Chairman

Brig M. Ibrahim Khan (Retd) Director

Maj Gen Syed Taqi Naseer Rizvi (Retd) Director

Deeley

Statement of Premiums For the year ended 31 December 2015

Business Underwritten inside Pakistan										
	Premiums	Unearned premium reserve	nium reserve	Premiums	Reinsurance	Prepaid reinsurance	ısurance	Reinsurance	2015	2014
	written	Opening	Closing	earned	pepeo	premium ceded	ceded	expense	Net premium Net premium	Vet premium
						Opening	Closing		revenue	revenue
Class of Business										
						000				
Direct and facultative										
Fire and property damage	321,892	125,952	172,736	275,108	258,794	104,190	141,791	221,193	53,915	49,996
Marine, aviation and transport	158,978	21,311	36,903	143,386	92,786	12,512	23,197	82,101	61,285	59,612
Motor	815,140	328,840	378,012	765,968	16,529	20,304	7,687	29,146	736,822	621,372
Accident and health	437,035	242,033	271,848	407,220	260,574	145,276	163,039	242,811	164,409	150,660
Miscellaneous	272,011	177,289	127,232	322,068	219,849	128,236	101,470	246,615	75,453	89,810
Grand total	2,005,056	895,425	986,731	1,913,750	848,532	410,518	437,184	821,866	1,091,884	971,450

The annexed notes 1 to 37 form an integral part of these financial statements.

Abdul Waheed President & Chief Executive

Archy Brig M. Ibrahim Khan (Retd) Director

Maj Gen Syed Taqi Naseer Rizvi (Retd) Director

Lt Gen Khalid Rabbani (Retd) Chairman

Statement of Claims For the year ended 31 December 2015

Business Underwritten inside Pakistan	tan									
	Claims	Outstand	Outstanding Claims	Claims	Reinsurance	Reinsurand	Reinsurance and other	Reinsurance	2015	2014
	paid	Opening	Closing	expense	and other	recoveries i	recoveries in respect of	and other	Net claims	Net claims
					recoveries	outstandi	outstanding claims	recoveries	expense	expense
					received	Opening	Closing	revenue		
Class of Business										
					Rupees '000	000				
Direct and facultative										
Fire and property damage	72,052	45,193	34,551	61,410	49,865	34,825	29,253	44,293	17,117	12,794
Marine, aviation and transport	83,299	39,356	30,683	74,626	59,190	31,449	21,086	48,827	25,799	23,904
Motor	331,632	136,611	113,585	308,606	9,315	834	830	9,311	299,295	330,852
Accident and health	420,130	51,614	40,867	409,383	252,078	30,968	24,520	245,630	163,753	157,034
Miscellaneous	110,135	84,543	110,624	136,216	56,719	48,726	96,395	104,388	31,828	36,840
Grand total	1,017,248	357,317	330,310	990,241	427,167	146,802	172,084	452,449	537,792	561,424

The annexed notes 1 to 37 form an integral part of these financial statements.

Abdul Waheed President & Chief Executive

Brig M. Ibrahim Khan (Retd) Director

Maj Gen Syed Taqi Naseer Rizvi (Retd) Director

Lt Gen Khalid Rabbani (Retd) Chairman

Statement of Expenses

For the year ended 31 December 2015

Business underwritten inside Pakistan

	Commission	Deferred (Deferred Commission	Net commission	Other	Underwriting	Commission	2015	2014
	Paid or payable	Opening	Closing	expense	management	expenses	from	Net	Net
					expenses		reinsurers*	underwriting	underwriting
Class of Business								expense	exbense
					Rupees '000				
Direct and facultative									
Fire and property damage	37,779	16,995	18,014	36,760	11,190	47,950	73,175	(25,225)	(11,634)
Marine, aviation and transport	24,667	3,259	2,898	25,028	12,720	37,748	27,584	10,164	9,638
Motor	56,349	25,157	27,467	54,039	197,453	251,492	3,813	247,679	214,315
Accident and health	14,684	7,131	9,261	12,554	34,124	46,678	61,323	(14,645)	(6,115)
Miscellaneous	13,556	6,788	5,325	15,019	15,661	30,680	32,470	(1,790)	(5,978)
Grand total	147,035	59,330	62,965	143,400	271,148	414,548	198,365	216,183	200,226

^{*} Commission from reinsurers is arrived at after taking the impact of opening and closing unearned commission.

The annexed notes 1 to 37 form an integral part of these financial statements.

Abdul Waheed President & Chief Executive

Brig M. Ibrahim Khan (Retd) Director

Beer

Lt Gen Khalid Rabban (Retd) Chairman

> Maj Gen Syed Taqi Naseer Rizvi (Retd) Director

Statement of Investment Income For the year ended 31 December 2015

	2015	2014
	Rupees	s '000 ———
Income from trading investments	00.000	00.007
Gain on trading	68,069	32,027
Dividend income	2,108	781
	70,177	32,808
Income from non-trading investments		
Return on government securities	4,629	4,971
Return on other fixed income securities	1,615	1,898
	6,244	6,869
Available For Sale investments	0.040	202
Dividend income	6,213	902
Gain on sale of investments	22,520	20,885
	28,733	21,787
Unrealized profit on remeasurement		
of investments held for trading	3,129	64,544
Provision for diminution in available for sale investments	(4,251)	-
	,	
Investment related expense	-	(49)
Net investment income	104,032	125,959

The annexed notes 1 to 37 form an integral part of these financial statements.

Abdul Waheed President & Chief Executive

Lt Gen Khalid Rabbani (Retd) Chairman

Deeley

Brig M. Ibrahim Khan (Retd) Director

Maj Gen Syed Taqi Naseer Rizvi (Retd) Director

For the year ended 31 December 2015

1 STATUS AND NATURE OF BUSINESS

askari general insurance company limited ("the Company") was incorporated under the Companies Ordinance, 1984 as a public limited company on 12 April 1995. The Company is engaged in non-life insurance business comprising of fire, marine, motor, accident, health and miscellaneous. Further the Company also operates Islamic Takaful Window. The Company commenced its commercial operations on 15 October 1995. Shares of the Company are quoted on Pakistan Stock Exchange. The registered office and principal place of business of the Company is located at AWT Plaza, Rawalpindi. The Company has 19 branches in Pakistan. During the year, the Company became subsidiary of Army Welfare Trust, Rawalpindi.

2 BASIS OF PREPARATION

These financial statements have been prepared in accordance with the format prescribed under Securities and Exchange Commission (Insurance) Rules, 2002 [SEC (Insurance) Rules, 2002], vide S.R.O. 938 dated 12 December 2002.

3 STATEMENT OF COMPLIANCE

These financial statements have been prepared in accordance with approved accounting standards as applicable in Pakistan. Approved accounting standards comprise of such International Financial Reporting Standards (IFRS) issued by the International Accounting Standards Board as are notified under the Companies Ordinance, 1984, provisions of and directives issued under the Companies Ordinance, 1984, the Insurance Ordinance, 2000 and SEC (Insurance) Rules, 2002. In case requirements differ, the provisions or directives of the Companies Ordinance, 1984, Insurance Ordinance, 2000 and SEC (Insurance) Rules, 2002 shall prevail.

The Securities and Exchange Commission of Pakistan (SECP) has allowed the insurance companies to defer the application of International Accounting Standard - 39 (IAS-39) "Financial Instruments: Recognition and Measurement" in respect of valuation of 'available-for-sale investments'. Accordingly, the requirements of IAS-39, to the extent allowed by SECP as aforesaid, have not been considered in the preparation of these financial statements.

4 BASIS OF MEASUREMENT

These financial statements have been prepared on the historical cost convention except for certain financial instruments which are stated at their fair values and obligation under certain employee retirement benefit funds including staff compensated absences which are measured at their present values as determined under the provisions of IAS-19, "Employee Benefits".

4.1 Use of estimates and judgments

The preparation of financial statements in conformity with the requirements of approved accounting standards as applicable to insurance companies in Pakistan requires management to make judgments/estimates and assumptions that affect the application of policies and reported amounts of assets and liabilities, income and expenses. These judgments/estimates and assumptions are based on historical experience, current trends and various other factors that are believed to be reasonable under the circumstances, the result of which form the basis of making the estimates about carrying values of assets and liabilities that are not readily apparent from other sources.

Actual results may differ from their estimates. The estimates and underlying assumptions are reviewed on an ongoing basis. Revision to accounting estimates are recognized in the year in which the estimate is revised if the revision affects only that year, or in the year of the revision and future years if the revision affects both current and future years.

For the year ended 31 December 2015

In particular, the matters involving a higher degree of judgment or complexity, or areas where assumptions and estimates are significant to the financial statements are discussed below:

a) Income tax

In making the estimates for income taxes currently payable by the Company, the management takes into account current income tax laws and the decisions of appellate authorities on certain issues in the past. In making the provision for deferred taxes, estimates of the Company's future taxable profits are taken into account.

b) Fixed assets, depreciation and amortisation

In making estimates of the depreciation / amortisation method, the management uses depreciation / amortisation rate which reflects the pattern in which economic benefits are expected to be consumed by the Company. These rates are reviewed at each financial year end and if there is a change in the expected pattern of consumption of the future economic benefits embodied in the assets, the depreciation / amortisation rates would be changed to reflect the change in pattern. Further, the assets residual values are reviewed and adjusted if appropriate, at each financial year end.

c) Outstanding claims including incurred but not reported (IBNR)

The liability for IBNR is accounted for from subsequent to year end data on an estimated basis by the management and in case of accident and health business on actuary recommendation. Any significant event may affect the management's judgment which could effect the provision made for IBNR. Reinsurance recoveries against outstanding claims and salvage recoveries are recognized as an asset and are measured at the amount expected to be received.

d) Premium deficiency reserves

The Company carries out an analysis of loss / combined ratios for the expired year, such ratio being calculated after taking into account the relevant IBNR provision for the determination of premium deficiency reserve for each class of business.

e) Defined benefits plan

Defined benefit plan is provided to eligible employees of the Company. Calculations in this respect require assumptions to be made of future outcomes, the principal ones being in respect of increase in remuneration, the expected long-term return on plan assets and the discount rate used to convert future cash flows to current values. Calculations are sensitive to changes in the underlying assumptions.

f) Impairment

The carrying amount of the Company's assets are reviewed at each balance sheet date to determine whether there is any indication of impairment loss. If any such indication exists, recoverable amount is estimated in order to determine the extent of impairment loss, if any. An impairment loss is recognised whenever the carrying amount of an asset exceeds its recoverable amount. Provisions for impairment are reviewed at each balance sheet date and adjusted to reflect the current best estimates.

g) Provision against premiums due but unpaid and amounts due from other insurers / reinsurers

The Company reviews its premium due but unpaid and amounts due from other insurers / reinsurers portfolio to assess

For the year ended 31 December 2015

their recoverability and provision required there-against. While assessing this requirement, various factors including the delinquency and financial position of the counter party are considered.

h) Classification of investment

In classifying investments as "held-for-trading" the Company has determined securities which are acquired with the intention to trade by taking advantage of short term market / interest rate movements.

In classifying investments as "held-to-maturity" the Company has determined financial assets with fixed or determinable payments and fixed maturity. In making this judgment, the Company evaluates its intention and ability to hold such investments to maturity.

The investments which are not classified as held for trading or held to maturity are classified as available for sale.

i) Allocation of management expenses

Management expenses which are not specifically related to a class of business are allocated on all classes of business based on their respective net premium share in the total net premiums of the Company.

j) Provisions

A provision is recognized in the balance sheet when the Company has a legal or constructive obligation as a result of past event and it is probable that outflow of resources embodying economic benefits will be required to settle the obligation and a reliable estimate can be made of the amount of obligation.

k) Fair value of investments

The fair value of held for trading and available for sales investment is determined by reference to their quoted closing repurchase price at the reporting date. Any change in the estimate might effect carrying amount of investments held for trading with corresponding effect in profit and loss account. Fair value of held to maturity instruments is determined with reference to general interest rates prevailing in the market. Fair value of available for sales and held to maturity investments is determined for disclosure purpose only.

4.2 Functional and presentation currency

These financial statements are presented in Pakistani Rupees, which is the Company's functional and presentation currency. Amounts presented in Pakistani Rupees have been rounded off to nearest thousands of Rupees unless otherwise stated.

4.3 New accounting standards and IFRIC interpretations that are not yet effective

The following standards, amendments and interpretations of approved accounting standards will be effective for accounting periods beginning on or after 01 January 2016:

Amendments to IAS 38 Intangible Assets and IAS 16 Property, Plant and Equipment (effective for annual periods beginning
on or after 1 January 2016) introduce severe restrictions on the use of revenue-based amortization for intangible assets
and explicitly state that revenue-based methods of depreciation cannot be used for property, plant and equipment.

For the year ended 31 December 2015

The rebuttable presumption that the use of revenue-based amortization methods for intangible assets is inappropriate can be overcome only when revenue and the consumption of the economic benefits of the intangible asset are 'highly correlated', or when the intangible asset is expressed as a measure of revenue. The amendments are not likely to have an impact on Company's financial statements.

- Investment Entities: Applying the Consolidation Exception (Amendments to IFRS 10 Consolidated Financial Statements and IAS 28 Investments in Associates and Joint Ventures) (effective for annual periods beginning on or after 1 January 2016) clarifies (a) which subsidiaries of an investment entity are consolidated; (b) exemption to present consolidated financial statements is available to a parent entity that is a subsidiary of an investment entity; and (c) how an entity that is not an investment entity should apply the equity method of accounting for its investment in an associate or joint venture that is an investment entity. The amendments are not likely to have an impact on Company's financial statements.
- Accounting for Acquisitions of Interests in Joint Operations Amendments to IFRS 11 'Joint Arrangements' (effective for annual periods beginning on or after 1 January 2016) clarify the accounting for the acquisition of an interest in a joint operation where the activities of the operation constitute a business. They require an investor to apply the principles of business combination accounting when it acquires an interest in a joint operation that constitutes a business. The amendments are not likely to have an impact on Company's financial statements.
- Amendment to IAS 27 'Separate Financial Statement' (effective for annual periods beginning on or after 1 January 2016)
 allows entities to use the equity method to account for investments in subsidiaries, joint ventures and associates in their
 separate financial statements. The amendment is not likely to have an impact on Company's financial statements.
- Agriculture: Bearer Plants [Amendment to IAS 16 and IAS 41] (effective for annual periods beginning on or after 1 January 2016). Bearer plants are now in the scope of IAS 16 Property, Plant and Equipment for measurement and disclosure purposes. Therefore, a company can elect to measure bearer plants at cost. However, the produce growing on bearer plants will continue to be measured at fair value less costs to sell under IAS 41 Agriculture. A bearer plant is a plant that: is used in the supply of agricultural produce; is expected to bear produce for more than one period; and has a remote likelihood of being sold as agricultural produce. Before maturity, bearer plants are accounted for in the same way as self-constructed items of property, plant and equipment during construction. The amendments are not likely to have an impact on Company's financial statements.
- Annual Improvements 2012-2014 cycles (amendments are effective for annual periods beginning on or after 1 January 2016). The new cycle of improvements contain amendments to the following standards:
 - IFRS 5 Non-current Assets Held for Sale and Discontinued Operations. IFRS 5 is amended to clarify that if an entity changes the method of disposal of an asset (or disposal group) i.e. reclassifies an asset from held for distribution to owners to held for sale or vice versa without any time lag, then such change in classification is considered as continuation of the original plan of disposal and if an entity determines that an asset (or disposal group) no longer meets the criteria to be classified as held for distribution, then it ceases held for distribution accounting in the same way as it would cease held for sale accounting.
 - IFRS 7 'Financial Instruments- Disclosures'. IFRS 7 is amended to clarify when servicing arrangements on continuing involvement in transferred financial assets in cases when they are derecognized in their entirety are in the scope of its disclosure requirements. IFRS 7 is also amended to clarify that additional disclosures required by 'Disclosures: Offsetting Financial Assets and Financial Liabilities (Amendments to IFRS7)' are not specifically required for inclusion in condensed interim financial statements for all interim periods.

For the year ended 31 December 2015

- IAS 19 'Employee Benefits'. IAS 19 is amended to clarify that high quality corporate bonds or government bonds used in determining the discount rate should be issued in the same currency in which the benefits are to be paid.
- IAS 34 'Interim Financial Reporting'. IAS 34 is amended to clarify that certain disclosures, if they are not included in the notes to interim financial statements and disclosed elsewhere should be cross referred.
- Securities and Exchange Commission of Pakistan through its circular No 9 of 2016 dated 09 March 2016 has issued Guidelines for Estimation of Incurred but not Reported (IBNR) Claims Reserve, 2016 ("The Guidelines") for non-life insurance companies. These Guidelines prescribe method for estimating IBNR reserve and are effective from 01 July 2016. The management is currently assessing the impact of these Guidelines on the Company's financial statements.

The above amendments are not likely to have an impact on Company's financial statements.

5 SIGNIFICANT ACCOUNTING POLICIES

The significant accounting policies adopted in preparation of these financial statements are set out below. The policies have been applied consistently to all years presented except for the change in following paragraph:

IFRS 13 consolidates the guidance on how to measure fair value, which was spread across various IFRS, into one comprehensive standard. It introduces the use of an exact price, as well as extensive disclosure requirements, particularly the inclusion of non-financial instruments in the fair value hierarchy. The application of IFRS 13 does not have an impact on the financial statements of the Company except for the additional disclosures.

5.1 Insurance contracts

Insurance contracts are those contracts under which the Company as insurer has accepted insurance risk from the insurance contract holder (insured) by agreeing to compensate the insured if a specified uncertain future event (the insured event) adversely affects the insured. Once a contract has been classified as an insurance contract, it remains an insurance contract for the remainder of its tenure, even if the insurance risk reduces significantly during this period, unless all rights and obligations are extinguished or expired.

Insurance contracts are classified into following main categories, depending on the nature and duration of risk and whether or not the terms and conditions are fixed.

- Fire and property damage;
- Marine, aviation and transport;
- Motor;
- Health and accident; and
- Miscellaneous.

These contracts are normally one year insurance contracts except marine and miscellaneous classes. Normally all marine insurance contracts are of three months period. In miscellaneous class, some engineering insurance contracts are of more than one year period, whereas, normally travel insurance contracts and few bond insurance contracts in miscellaneous class expire within one month time.

For the year ended 31 December 2015

These contracts are provided to all types of customers based on assessment of insurance risk by the Company. Normally personal insurance contracts e.g. vehicle, travel, personal accident, etc. are provided to individual customers, whereas, insurance contracts of fire and property, marine, aviation and transport, accident and health and other commercial line products are provided to commercial organizations.

Fire and property insurance contracts mainly compensate the Company's customers for damage suffered to their properties or for the value of property lost. Customers who undertake commercial activities on their premises could also receive compensation for the loss of earnings caused by the inability to use the insured properties in their business activities.

Marine insurance covers the loss or damage of vessels, cargo, terminals, and any transport or property by which cargo is transferred, acquired, or held between the points of origin and final destination.

Motor insurance provides protection against losses incurred as a result of theft, traffic accidents and against third party liability that could be incurred in an accident.

Liability insurance contracts protect the insured against the risk of causing harm to third parties as a result of their legitimate activities. Damages covered include both contractual and non-contractual events.

Other various types of insurance are classified in miscellaneous category which includes mainly engineering, terrorism, personal accident, worker compensation, travel, products of financial institutions, livestock and crop insurance etc.

The Company also accepts insurance risk pertaining to insurance contracts of other insurer as reinsurance inward. The insurance risk involved in these contracts is similar to the contracts undertaken by the Company as insurer.

Reinsurance contracts

Those insurance contracts that are issued by one insurer (the reinsurer) to compensate another insurer (the cedant) for losses on one or more contracts issued by the cedant are reinsurance contracts. The Company enters into reinsurance contracts with both foreign and local reinsurers. The Company enters into reinsurance contracts in the normal course of business in order to limit the potential for losses arising from certain exposures. Outward reinsurance premiums are accounted for in the same year as the related premiums for the direct or accepted reinsurance business being reinsured. Once a contract has been classified as insurance contract, it remains an insurance contract for the remainder of its lifetime, even if the insurance risk reduces significantly during the year, unless all rights and liabilities are extinguished or expired.

5.1.1 Premium and receivable under insurance contracts

Premium written under all insurance policies is recognized as income over the period of insurance from the date of issuance of policy to its expiry, after taking into account the unearned portion of premiums. Amount is recorded as premium written at the time the policy is written. Where the pattern of incidence of risk varies over the year of the policy, premium is recognized as revenue in accordance with the pattern of the incidence of risk. The portion of premium written relating to the unexpired year of coverage is recognized as unearned premium by the Company. The unearned premium is calculated by applying 1/24 method as specified in the SEC (Insurance) Rules, 2002.

Premium income includes administrative surcharge that represents documentation charges recovered by the Company from policy holders in respect of policies issued. Administrative surcharge is recognised as premium income at the time of issuance of policy.

For the year ended 31 December 2015

Receivable under insurance contracts are recognized when due, at the fair value of the consideration receivable less provision for doubtful debts, if any. If there is objective evidence that the receivable is impaired, the Company reduces the carrying amount of the receivable accordingly and that impairment loss is recognised in the profit and loss account.

5.1.2 Reinsurance ceded

The Company enters into reinsurance contracts in the normal course of business in order to limit the potential for losses arising from certain exposures. Outward reinsurance premiums are accounted for in the same year as the related premiums for the direct or accepted reinsurance business being reinsured. Reinsurance premium is recognised as expense after taking into account the proportion of deferred premium expense which is calculated using pattern similar to calculation of premium income for the same policy. The deferred portion of premium expense is recognised as prepayment.

Reinsurance liabilities represent balances due to reinsurance companies. Amounts payable are estimated in the manner consistent with the related reinsurance contract. Reinsurance assets represent balances due from reinsurance companies. Amounts recoverable from reinsurance are estimated in a manner consistent with the provision for outstanding claims or settled claims associated with the reinsurance policies and are in accordance with the related reinsurance contracts.

Reinsurance liabilities or assets are derecognized when the contractual rights are extinguished or expired.

The Company assesses its reinsurance assets for impairment on balance sheet date. If there is any objective evidence that the reinsurance asset is impaired, the Company reduces the carrying amount of the reinsurance asset to its recoverable amount and recognizes that impairment loss in the profit and loss account.

Pakistan Reinsurance Company Limited (PRCL) retrocession business is booked on the basis of PRCL statements pertaining to the previous years.

5.1.3 Claim expense including provision for outstanding claims including Incurred But Not Reported

The Company recognizes liability in respect of all claims incurred up to the balance sheet date which is measured at the undiscounted value of the expected future payments. The claims are considered to be incurred at the time of the incident giving rise to the claims except as otherwise expressly indicated in an insurance contract. The liability for claims include amounts relating to unpaid reported claims, claims incurred but not reported (IBNR) and expected claims settlement costs.

Provision for liability in respect of unpaid reported claims is made on the basis of individual case estimates. Provision for IBNR is based on the management's best estimates and the claims actually reported subsequent to the balance sheet date however in case of health business, provision is determined using actuary recommendations.

5.1.4 Reinsurance recoveries against claims

Claims recoveries receivables from the reinsurers are recognized as an asset at the same time as the claims which give rise to the right of recovery are recognized as a liability and are measured at the amount expected to be received in accordance with respective reinsurance arrangements.

5.1.5 Commission

Commission expense incurred on issuance of policies is deferred and recognized as asset and is recognized in the profit and loss account as an expense in accordance with pattern of recognition of premium revenue. Commission and other forms of

For the year ended 31 December 2015

revenue (apart from recoveries) from reinsurers are deferred and recognized as liability and recognized in the profit and loss account as revenue in accordance with the pattern of recognition of the reinsurance premium. Profit / commission, if any, under the terms of reinsurance arrangements, is recognized when the Company's right to receive the same is established.

5.1.6 Premium deficiency reserve

The Company maintains a provision in respect of premium deficiency for the class of business where the unearned premium liability is not adequate to meet the expected future liability, after reinsurance, from claims and other supplementary expenses expected to be incurred after the balance sheet date in respect of the unexpired policies in that class of business at the balance sheet date. The movement in the premium deficiency reserve is recorded as an expense in profit and loss account for the year. Income is recognised to the extent of reversal of deficit previously recognised, if any.

For this purpose, loss ratios for each class are estimated based on historical claim development for all classes except Accident and health which is determined on the basis of actuarial recommendations. Judgment is used in assessing the extent to which past trends may not apply in future or the effects of one-off claims. If these ratios are adverse, premium deficiency is determined. The loss ratios estimated on these basis for the unexpired portion are as follows:

- Fire and property damage;	36%
- Marine, aviation and transport;	45%
- Motor;	50%
- Accident and health; and	91%
- Miscellaneous.	36%

Based on an analysis of combined operating ratio for the expired year of each reportable segment, the management considers that the unearned premium reserve for all classes of business as at the year end is adequate to meet the expected future liability after reinsurance from claims and other expenses, expected to be incurred after the balance sheet date in respect of policies in those classes of business in force at the balance sheet date. Hence, no reserve for the same has been made in these financial statements.

5.2 Provision for unearned premium and prepaid reinsurance premium ceded

In accordance with the requirements of Insurance Rules 2002, provision for unearned premium is calculated by applying 1/24th method. Unearned portion of premium is recognized as liability.

The deferred portion of reinsurance premium is recognised as reinsurance premium ceded using 1/24th method.

5.3 Creditors, accruals and provisions

Liabilities for creditors and other amounts payable are carried at cost which is the fair value of the consideration to be paid in the future for the services received, whether or not billed to the Company.

Provisions are recognised when the Company has a present legal or constructive obligation as a result of past events and it is probable that an outflow of resources embodying economic benefits will be required to settle the obligation and a reliable estimate of the amount can be made. Provisions are reviewed at each reporting date and adjusted to reflect the current best estimate.

For the year ended 31 December 2015

5.4 Fixed assets

Owned - tangible

These are stated at cost less accumulated depreciation and impairment losses, if any, except for capital work in progress which is stated at cost less impairment losses, if any. Depreciation is charged on depreciable amount over the estimated useful life. Depreciation is charged on monthly basis where full month depreciation is charged in the month of addition and no depreciation is charged in the month of disposal.

Effecting from January 1, 2015 the entity changed the depreciation method for all its classes of assets, except for tracker devices, from reducing balance to straight line to better reflect the pattern of consumption of the expected benefits from these assets. This had the effect of increasing the depreciation expense for the year ended December 31, 2015 by Rs. 8.82 million (previously Rs. 29.2 million per year, now Rs. 38.02 million per year). Depreciation for each of the next 9 years is expected to be similarly affected by this change in accounting estimate.

Subsequent costs are included in the asset's carrying amount or recognized as a separate asset, as appropriate, only when it is probable that future economic benefits associated with the items will flow to the Company and the cost of the item can be measured reliably. All other repair and maintenance costs are charged to the profit and loss account in the year in which they are incurred. The gain or loss on disposal or retirement of an asset represented by the difference between the sale proceeds and the carrying amount of the asset is recognized as an income or expense.

Owned - intangible

Software development cost are only capitalized to the extent that future economic benefits are expected to flow to the entity. Intangible assets with finite useful lives are stated at cost less accumulated amortization and impairment losses, if any. Amortization is charged on the amortizable amount over the useful life of the asset by applying straight line method. Intangible assets with indefinite useful lives are stated at cost less impairment losses, if any.

Leased - tangible

Assets held under finance leases are initially recorded at lower of the present value of minimum lease payments under the lease agreements and the fair value of the leased assets. The related obligations under the leases less financial charges allocated to future periods are shown as a liability.

The financial charges are allocated to accounting periods in a manner so as to provide a constant periodic rate of interest on the outstanding liability.

Depreciation on leased assets is charged by allocating their depreciable amount over the estimated useful lifes or the lease term of the assets, which ever is shorter, from the month these are available for use, while on disposals, depreciation is charged up to the month in which the assets are disposed off.

5.5 Financial instruments

5.5.1 Non-derivative financial assets

These are initially recognised on the date that they are originated i.e. on the trade date, which is the date that the Company becomes a party to the contractual provisions of the instrument. Investments are recognised on settlement date.

For the year ended 31 December 2015

A financial asset is derecognised when the contractual rights to the cash flows from the asset expire, or when the Company transfers the rights to receive the contractual cash flows in a transaction in which substantially all the risks and rewards of ownership of the financial asset are transferred. Any interest in such transferred financial assets that is created or retained by the Company is recognised as a separate asset or liability.

The Company classifies non-derivative financial assets into the following categories: held to maturity, financial assets at fair value through profit or loss, available for sale investments and loans and receivables.

a) Held to maturity

Investments with fixed maturity, where the management has both the intent and ability to hold to maturity, are classified as held to maturity. Subsequent to initial recognition, these investments are measured at amortised cost, less provision for impairment in value, if any. Amortised cost is calculated taking into account effective interest rate method. Profit on held to maturity instruments is recognized on a time proportion basis taking into account the effective yield on investments.

b) Investments at fair value through profit and loss - Held for trading

These financial assets are acquired principally for the purpose of generating profit from short-term fluctuation in prices or are part of a portfolio for which there is a recent actual pattern of short-term profit taking. Subsequent to initial recognition these are measured at fair value by reference to quoted market prices with the resulting gain or loss is included in net profit or loss for the year in which it arises.

c) Available for sale

Available for sale investments are those non-derivative investments that are designated as available for sale or are not classified in any other category. These are primarily those investments that are intended to be held for an undefined period of time or may be sold in response to the need for liquidity are classified as available for sale. Subsequent to initial recognition at cost, quoted investments are stated at lower of cost or market value (market value being taken as lower if the fall is other than temporary) in accordance with the requirements of S.R.O 938 issued by the Securities and Exchange Commission of Pakistan on 12 December 2002. Had the Company adopted IAS 39 "Financial Instruments: Recognition and Measurement " the investments available for sale as of 31 December 2015 would have been lower by Rs. 14.39 million (2014: higher by Rs. 2.08 million) with the corresponding increase in equity by the same amount. The Company's available for sale investments represent investment in mutual funds and shares of listed companies. Investment in the units of these funds is valued at their respective redemption/ repurchase price and investment in listed shares are valued at the prices quoted on stock exchange.

d) Loans and receivables

Loans and receivables comprise cash and bank deposits, advances to employees, premium due but unpaid, amounts due from other insurers / reinsurers, reinsurance recoveries against outstanding claims and sundry receivables.

Cash and cash equivalents

Cash and cash equivalents comprise cash and bank balances, stamps in hand and call deposits with maturities of three months or less from the acquisition date that are subject to an insignificant risk of changes in their fair value, and are used by the Company in the management of its short-term commitments.

For the year ended 31 December 2015

All other loans and receivables

These are stated initially at the fair value, subsequent to initial recognition these are stated at their fair value as reduced by appropriate provision for impairment. Known impaired receivables are written off, while receivables considered doubtful of recovery are fully provided for.

The allowance for doubtful accounts is based on the Company's assessment of the collectability of counterparty accounts. The Company regularly reviews its debts and receivables that remain outstanding past their applicable payment terms and establishes allowance and potential write-offs by considering factors such as historical experience, credit quality, age of the accounts receivable balances, and current economic conditions that may affect a customer's ability to pay.

5.5.2 Non-derivative financial liabilities

The Company initially recognises non derivative financial liabilities on the date that they are originated or the date that the Company becomes a party to the contractual provisions of the instrument. The Company derecognises a financial liability when its contractual obligations are discharged, cancelled or expired.

These financial liabilities are recognised initially at fair value less any directly attributable transaction costs. Subsequent to initial recognition, these financial liabilities are measured at amortised cost using the effective interest method. Non derivative financial liabilities comprise amounts due from other insurers / reinsurers, unclaimed dividend, other payables and other creditors and accruals.

5.5.3 Offsetting of financial assets and financial liabilities

Financial assets and liabilities are offset and the net amount presented in the balance sheet when, and only when, the Company has a legal right to offset the amounts and intends either to settle them on a net basis or to realise the asset and settle the liability simultaneously.

5.6 Investment in associates

Associates are those entities in which the Company has significant influence but not control over the financial and operating policies. Investments in associates are accounted for using the equity method. Under the equity method, the investment in associates is initially recognized at cost and the carrying value is increased or decreased to recognize the Company's share of the profit and loss of the associate after the date of its acquisition and the Company's share in the associates' equity that has not been recognized in the associate's profit and loss account. The Company's share of profit and loss of associates is included in the profit and loss account for the year. This method is applied from the date when significant influence commences until the date when the significant influence ceases. When the associates' share of losses exceed the carrying amount of investment in associates, the carrying amount is reduced to nil and the recognition of further losses is discontinued except to the extent that the Company has incurred obligation in respect of the associate.

5.7 Investment Property

Investment Property is accounted for under cost model in accordance with approved International Accounting Standard (IAS) 40, "Investment Property" and S.R.O. 938 issued by the Securities and Exchange Commission of Pakistan.

For the year ended 31 December 2015

Depreciation is charged on depreciable amount on straight line basis over its estimated useful life at the rate of 2.5% per annum.

Subsequent capital expenditures on existing properties and gains or losses on disposals are accounted for in the same manner as tangible fixed assets.

5.8 Taxation

Current

Provision of current tax is based on the taxable income for the year determined in accordance with the prevailing law for taxation of income. The charge for current tax is calculated using prevailing tax rates or tax rates expected to apply to the profit for the year, if enacted. The charge for current tax also include adjustments, where considered necessary, to provision for tax made in previous years arising from assessments finalized during the current year for such years.

Deferred taxation

Deferred tax is accounted for using the balance sheet liability method in respect of all temporary differences at the balance sheet date between the tax bases and carrying amounts of assets and liabilities for financial reporting purposes. Deferred tax liabilities are generally recognized for all taxable temporary differences and deferred tax assets are recognized to the extent that it is probable that taxable profits will be available against which the deductible temporary differences unused tax losses and tax credits can be utilized. Deferred tax assets and liabilities are measured at the tax rates that are expected to apply to the year when the asset is realized or the liability is settled, based on the tax rates (and tax laws) that have been enacted or substantively enacted at the balance sheet date. Deferred tax is charged or credited to the profit and loss account, except in the case of items credited or charged to other comprehensive income or equity in which case it is included in other comprehensive income or equity.

5.9 Employees' retirement benefits

a) Defined benefit plan

The Company operates a funded gratuity scheme covering all eligible employees completing the minimum qualifying year of service as specified by the scheme. The assets of the funded plan are held independently in a separate fund. Provision for gratuity is made to cover obligations under the scheme in accordance with the actuarial recommendations. The latest actuarial valuation was carried out as at 31 December 2015.

Actuarial valuation was carried out using the Projected Unit Credit Method based on the following significant assumptions:

Discount rate 9% per annum Expected return on plan assets 9% per annum Expected rate of increase in salary 9% per annum Average expected remaining working life time of the employee 8 years

Mortality rate SLIC 2001 - 2005

•

The Company recognizes the actuarial gains or losses in other comprehensive income in the year in which they arise.

For the year ended 31 December 2015

b) Defined contribution plan

The Company operates a recognized staff provident fund as a defined contribution plan for all eligible employees. Equal monthly contributions are made both by the Company and the employees to the fund at the rate of 8.33% of basic salary. The Company's contribution is charged to income during the year.

c) Compensated absences

Provisions for compensated absences is recognised annually to cover the obligation for compensated absences and charged to profit and loss account. The provision is determined using the projected unit credit method.

The latest actuarial valuation was carried out as at 31 December 2015 based on the following significant assumptions:

Discount rate 9% per annum Expected rate of increase in salary 9% per annum Online Control of Increase in salary 9% per annum Online Control of Increase in salary 9% per annum Online Control of Increase in salary 9% per annum Online Control of Increase in salary 9% per annum Online Control of Increase in salary 9% per annum Online Control of Increase in salary 9% per annum Online Control of Increase in salary 9% per annum Online Control of Increase in salary 9% per annum Online Control of Increase in salary 9% per annum Online Control of Increase in salary 9% per annum Online Control of Increase in salary 9% per annum Online Control of Increase in salary 9% per annum Online Control of Increase in salary 9% per annum Online Control of Increase in Salary 9% per annum Online Control of Increase in Salary 9% per annum Online Control of Increase in Salary 9% per annum Online Control of Increase Increase

Average number of leaves accumulated per annum 9 days

Mortality rate SLIC 2001 - 2005 with 1 year setback

5.10 Management expenses

Management expenses have been allocated to various classes of business on equitable basis. Expenses not allocable to underwriting business are charged under general and administrative business.

5.11 Earnings per share

The Company presents basic and diluted earnings per share (EPS) data for its ordinary share. Basic EPS is calculated by dividing the profit or loss attributable to ordinary shareholders of the Company by the weighted average number of ordinary shares outstanding during the year. Diluted EPS is determined by adjusting the profit or loss attributable to ordinary shareholders and the weighted average number of ordinary shares outstanding for the effects of dilutive potential ordinary shares.

5.12 Segment reporting

A business segment is a distinguishable component of the Company that is engaged in providing services that are subject to risks and returns that are different from those of other business segments. The Company accounts for segment reporting of operating results using the classes of business as specified under the Insurance Ordinance, 2000 and the SEC (Insurance) Rules. 2002. The reported operating segments are also consistent with the internal reporting provided to Strategy Committee and Board of Directors which are responsible for allocating resources and assessing performance of the operating segments. The performance of segments is evaluated on the basis of underwriting results of each segment. The Company has following business segments:

Fire insurance segment provides insurance cover against damages caused by fire, riot and strike, explosion, earthquake, atmospheric damage, flood, electric fluctuation and impact.

Marine insurance segment provides coverage against cargo risk, war risk and damages occurring in inland transit.

Motor insurance provides comprehensive vehicle coverage and indemnity against third party loss.

For the year ended 31 December 2015

Accident and health provides inpatient and outpatient medical coverage.

Miscellaneous insurance provides cover against burglary, loss of cash in safe and cash in transit, personal accident, money, engineering losses and other coverage.

Investment and income taxes are managed on an overall basis and are therefore, not allocated to any segment. Assets, liabilities and capital expenditures that are directly attributable to segments have been assigned to them while the carrying amount of certain assets pertaining to two or more segments have been allocated to segments on a reasonable basis. Those assets and liabilities which cannot be allocated to a particular segment on a reasonable basis are reported as unallocated corporate assets and liabilities.

5.13 Foreign currency transactions

Transactions in foreign currencies are translated into reporting currency at the rates of exchange prevailing at the date of transactions. Monetary assets and liabilities denominated in foreign currencies are translated at the rate of exchange ruling at the balance sheet date. All exchange differences are routed through profit and loss account.

5.14 Finance income

Finance income comprises interest income on funds invested, dividend income, exchange gain and changes in the fair value of financial assets at fair value through profit or loss - held for trading. Income on bank deposits is accrued on a time proportion basis using effective rate of interest. Income on investments is recognized on time proportion basis taking into account the effective yield of such securities. Dividend income on equity investments is recognized when the right to receive the payment is established. Foreign currency gains and losses are reported on a net basis.

5.15 Impairment

a) Non-derivative financial assets

All financial assets are assessed at each reporting date to determine whether there is objective evidence that it is impaired. A financial asset is impaired if there is objective evidence of impairment as a result of one or more events that occurred after the initial recognition of the asset, and that loss event(s) had an impact on the estimated future cash flows of that asset that can be estimated reliably.

Objective evidence that financial assets are impaired includes default or delinquency by a debtor, restructuring of an amount due to the Company on terms that the Company would not consider otherwise, indications that a debtor or issuer will enter bankruptcy, adverse changes in the payment status of borrowers or issuers and economic conditions that correlate with defaults or the disappearance of an active market for a security.

The Company considers evidence of impairment for financial assets measured at amortised cost at both a specific asset and collective level. All individually significant assets are assessed for specific impairment. Those found not to be specifically impaired are then collectively assessed for any impairment that has been incurred but not yet identified. Assets that are not individually significant are collectively assessed for impairment by grouping together assets with similar risk characteristics.

In assessing collective impairment, the Company uses historical trends of the probability of default, the timing of recoveries and the amount of loss incurred, adjusted for management's judgment as to whether current economic and credit conditions are such that the actual losses are likely to be greater or lesser than suggested by historical trends.

For the year ended 31 December 2015

An impairment loss in respect of a financial asset measured at amortised cost is calculated as the difference between its carrying amount and the present value of the estimated future cash flows discounted at the asset's original effective interest rate. Losses are recognised in profit or loss and reflected in as allowance against financial asset measured at amortized cost. Interest on the impaired asset is recognized only to the extent it is considered recoverable. When an event occurring after the impairment was recognised causes the amount of impairment loss to decrease, the decrease in impairment loss is reversed through profit or loss.

b) Non-financial assets

The carrying amounts of the Company's non-financial assets are reviewed at each reporting date to determine whether there is any indication of impairment. If any such indication exists, then the asset's recoverable amount is estimated. An impairment loss is recognised if the carrying amount of an asset or cash-generating unit (CGU) exceeds its recoverable amount.

The recoverable amount of an asset or CGU is the greater of its value in use and its fair value less costs to sell. In assessing value in use, the estimated future cash flows are discounted to their present value using a pre-tax discount rate that reflects current market assessments of the time value of money and the risks specific to the asset or CGU. For impairment testing, assets are grouped together into the smallest group of assets that generates cash inflows from continuing use that are largely independent of the cash inflows of other assets or CGUs.

Impairment losses are recognised in profit or loss.

An impairment loss is reversed only to the extent that the asset's carrying amount does not exceed the carrying amount that would have been determined, net of depreciation or amortisation, if no impairment loss had been recognised.

5.16 Distribution and appropriations

Cash dividends declared, bonus shares issued and other reserves' appropriations are recognized in the year in which these announcements or appropriations are made.

6 PAID UP SHARE CAPITAL

2015 ——— Number	2014 of shares———		2015 ——— Rupee	2014 es '000 ———
		Ordinary shares of Rs. 10 each issued as	S:	
12,708,378	12,708,378	- fully paid cash shares	127,084	127,084
26,126,025 38,834,403	26,126,025 38,834,403	- fully paid bonus shares	261,260 388,344	261,260 388,344

6.1 Army Welfare Trust (AWT) and Askari Securites Limited hold 22,981,715 (2014: 12,426,277), and 117 (2014: 117) shares of the Company respectively at the year end.

		Note	2015 ———Rupe	2014 es '000 ——
7	STAFF COMPENSATED ABSENCES	7.1	19,737	15,132
7.1	Movement in liability			
	Balance at beginning of the year		15,132	11,081
	Charge for the year	7.1.1	5,483	5,867
	Benefits paid		(878)	(1,816)
	Balance at end of the year		19,737	15,132
7.1.1	Charge for the year			
	Current service cost		2,107	1,907
	Interest cost		1,543	1,272
	Actuarial loss on experience adjustment		1,833	2,688
			5,483	5,867
8	OTHER CREDITORS AND ACCRUALS			
	Agents' commission payable		89,641	62,507
	Security deposit against bond insurance		40,565	41,437
	Payable to staff gratuity fund	8.1	11,744	7,729
	Tax deducted at source		2,197	2,019
	Federal excise duty and federal insurance fee		22,918	23,022
	Workers' Welfare Fund		2,753	2,753
	Payable against tracker devices and monitoring expenses		1,954	4,599
			171,772	144,066
8.1	Payable to staff gratuity fund			
8.1.1	Amount recognized in the balance sheet			
	Present value of defined benefit obligation	8.1.3	68,982	53,344
	Benefits due but not paid during the year		3,224	3,631
			72,206	56,975
	Fair value of plan assets	8.1.4	(60,462)	(49,246)
	Net liability at end of the year		11,744	7,729
8.1.2	Movement in liability recognized in balance sheet			
	Balance at beginning of the year		7,729	6,677
	Expense for the year	8.1.5	6,706	5,128
	Actuarial loss recognized in other comprehensive income		3,332	3,517
8.1			17,766	15,321
	Contributions to the fund during the year		(6,022)	(7,592)
	Balance at end of the year		11,744	7,729

		2015 ——— Rupees	2014
8.1.3	Reconciliation of the present value of defined benefits obligations	Пароос	
	Present value of obligations as at beginning of the year	53,344	41,751
	Current service cost	6,622	5,328
	Interest cost	5,563	5,044
	Benefits paid	(733)	(2,512)
	Benefits due but not paid	-	(295)
	Actuarial loss	4,186	4,028
	Present value of obligations as at end of the year	68,982	53,344
8.1.4	Movement in the fair value of plan assets		
	Fair value of plan assets as at beginning of the year	49,246	39,414
	Interest income on plan assets	5,479	5,244
	Contribution to the fund	6,022	7,592
	Benefits paid	(1,140)	(3,515)
	Actuarial gain	855	511
	Fair value of plan assets as at end of the year	60,462	49,246
8.1.5	Expense for the year		
	Current service cost	6,622	5,328
	Interest cost	5,563	5,044
	Interest income on plan assets	(5,479)	(5,244)
	Expense for the year	6,706	5,128

^{8.1.6} The estimated charge to profit and loss account for the defined benefit plan for the year ending 31 December 2016 is Rs. 9.64 million.

8.1.7 Composition of fair value of plan assets

	2015		2014		
	Fair value Percentage Fair value		Fair value Percentage Fair value Percer		Percentage
	Rupees '000	%	Rupees' 000	%	
Debt instruments	16,835	28%	15,794	32%	
Cash and bank balances	1,980	3%	38	0%	
Mutual funds	41,647	69%	33,413	68%	
Fair value of plan assets	60,462	100%	49,245	100%	

For the year ended 31 December 2015

8.1.8 Comparison of present value of defined obligation, fair value of plan assets and surplus / (deficit) of gratuity fund for the last four years:

	2015	2014	2013	2012	2011
Present value of defined			Rupees '000 —		
benefit obligation	68,982	53,344	41,751	32,793	28,965
Fair value of plan assets	(60,462)	(49,246)	(39,414)	(32,966)	(23,962)
Deficit / (surplus)	8,520	4,098	2,337	(173)	5,003
Effect of remeasurment: - Actuarial loss / (gain) on experience adjustment on obligation	4,186	4,028	4,521	1,561	(1,367)
 Actuarial gain / (loss) on interest income on plan assets 	855	511	(967)	1,009	(1,904)

8.1.9 Sensitivity Analysis

The calculation of the defined benefit obligation is sensitive to the assumption used. The following table summarizes the impact on the defined benefit obligation at the end of the reporting period as a result of a change in the respective assumptions by one percent.

	(Increase) / Defined Bend	decrease in efit Obligation
		1% decrease es '000 ——
Discount rate Future salary growth	5,349 (6,224)	(6,141) 5,525

The above sensitivity analysis are based on a change in an assumption while holding all other assumptions constant. In practice, this is unlikely to occur, and changes in some of the assumptions may be correlated. When calculating the sensitivity of the defined benefit obligation to significant actuarial assumptions the same method (present value of the defined benefit obligation calculated with the projected unit credit method at the end of the reporting period) has been applied as when calculating the defined benefit obligation recognized within the statement of financial position.

8.1.10 Expected maturity analysis of staff gratuity fund is as follows: Within one year Between one to two years Staff gratuity fund is as follows: 4,216 Between two to two years Staff gratuity fund is as follows: 4,216 Staff gratuity fund is as follows: 4,216 Staff gratuity fund is as follows: 4,216 Staff gratuity fund is as follows:

For the year ended 31 December 2015

8.1.11 Significant Actuarial Assumptions

The following significant assumptions have been used for valuation of this scheme:

		2015	2014
		(per ar	nnum)
a)	Expected rate of increase in salary level	9%	10.5%
b)	Discount rate	9%	10.5%

8.1.12 Risks

These defined benefit plans expose the Company to actuarial risks, such as longevity risk, currency risk, interest rate risk, final salary risk, asset volatility, withdrawal and market (investment) risk.

		2015 20 ——— Rupees '000	14
9	LIABILITIES AGAINST ASSETS SUBJECT TO FINANCE LEASE	·	
	Present value of minimum lease payments	31,474	-
9.1	Minimum lease payments		
	Not later than 1 year	8,881	-
	Later than 1 year and not later than 5 years	28,349	-
		37,230	-
	Future finance charges on finance lease	(5,756)	-
	Present value of finance lease liability	31,474	-
9.2	Present value of Minimum lease payments		
	Not later than 1 year	6,797	-
	Later than 1 year and not later than 5 years	24,677	-
		31,474	

9.3 The above represents finance lease entered into with different banks for motor vehicles. The liability has a term of five years

For the year ended 31 December 2015

10 CONTINGENCIES AND COMMITMENTS

Contingencies

Tax assessments for Assessment Years 1996-1997 to 1999-2000 were finalized by the tax authorities mainly by curtailing management expenses and thereby raising demands aggregating to Rs. 6.6 million. On appeals filed by the Company, these assessments were set aside by the Income Tax Appellate Tribunal (ITAT). The Company has filed reference applications to the High Court on question of admissibility of management expenses for the Assessment Years 1996-1997 to 1999-2000. The management firmly believes that the matter will be resolved in favor of the Company.

2015

201 /

Commitments

At the balance sheet date, the Company does not have any capital commitment (2014: Nil).

		2015	2014
	Note	Rupe	es '000
11 CASH AND OTHER EQUIVALENTS			
Cash in hand		837	807
Stamps in hand		261	255
		1,098	1,062
12 CURRENT AND OTHER ACCOUNTS Cash at bank:			
Current accounts Deposit accounts	_	16,086	17,825
- local currency	12.1	97,922	110,510
- foreign currency	12.2	158	4,572
		98,080	115,082
		114,166	132,907

- 12.1 These carry effective markup rate ranging from 4% to 5% per annum (2014: 6.5% to 9% per annum).
- 12.2 This carry effective markup rate of 0.25% per annum (2014: 0.25%).

13 ADVANCES TO EMPLOYEES

These represent short term interest free advances given in accordance with terms of employment. These are secured and considered good. The maximum amount due from executives at the end of any month during the year was Rs. 1.83 million (2014: Rs. 0.51 million).

For the year ended 31 December 2015

14	INVESTMENTS	Note	2015 Rupe	2014 es '000 ———
	Held to maturity	14.1	39,442	40,254
	Loans and receivables - Certificates of investment (COIs)	14.2	18,961	18,308
	Fair value through profit and loss - held for trading	14.3	839,956	749,223
	Available for sale	14.4	259,569	125,632
	Investment in associated company	14.5	-	80,887
			1,157,928	1,014,304
14.1	Held to maturity			
	Government securities	14.1.1	39,442	40,254

14.1.1 Government securities - Pakistan Investment Bonds (PIBs)

PIBs are placed as statutory deposit with State Bank of Pakistan in accordance with the requirements of clause (a) of sub section 2 of section 29 of Insurance Ordinance, 2000. These carry interest at effective rate ranging from 6.5% to 12.5% per annum (2014: 8% to 12.5% per annum) and will mature by 18 July 2018 (2014: 18 July 2018). Market value of PIBs carried at amortised cost amounts to Rs. 44.81 million (2014: Rs.44.15 million).

		2015	2014
		Rupees	s '000 ——
14.2	Loans and receivables - Certificates of Investment (COIs)		
	Certificates of Investment	35,179	34,526
	Provision for impairment	(16,218)	(16,218)
		18,961	18,308

These carry interest rate ranging from 6.75% to 9% (2014: 8.5% to 9%) per annum having maturity for a period of one year (2014: three month to one year). The Company has created a provision against certain COIs. All other COIs are placed with a financial institution having long term and short term credit rating of AA+ and A1+ respectively.

14.3 Fair value through profit and loss - held for trading: Investment in shares / units - quoted

Shares / units	Face Number of value per shares / units share / unit Investee Name		Invector Namo	Corruing value/ m	arket value	
9,098,377				investee name		
9,988,377	2010	2011	Паросо			
9,098,377				Open-Ended Mutual Funds		
- 3,539,122 10 ABL Government Securities Fund - 28,187 - 52,378 500 Atlas Income Fund - 28,187 - 59,314 - 500 Atlas Money Market Fund 30,812 - 112,341 - 1,100,337 50 Atlas Money Market Fund 62,456 - 200,657 100 Atlas Money Market Fund 62,456 - 200,657 100 Atlash GHP Cash Fund 62,456 - 21,881 - 200,657 100 Atlash GHP Cash Fund 67,877 24,088 - 200,657 100 Atlash GHP Sovereign Fund 7,877 24,088 - 1,023,440 - 100 Askari Sovereign Cash Fund 106,171 - 108,622 100 Faysal Financial Sector Opportunity Fund - 11,229 - 108,622 100 Faysal Savings Growth Fund 7,1729 - 34,488 100 Faysal Savings Growth Fund 7,1729 - 34,488 100 Faysal Savings Growth Fund - 85,063 - 788,664 100 HBL Income Fund - 85,063 - 788,664 100 HBL Income Fund - 85,063 - 195,091 - Lakson Money Market Fund 20,861 - 18,669 - 195,091 - Lakson Money Market Fund 20,881 - 18,669 - 386,553 50 MetroBank Pakistan Sovereign Fund 20,881 - 100 MBC Cash Management Optimizer Fund 92,775 - 18,055 - 51,095,071 10 MBC Bynamic Gash Fund 92,775 - 26,221 - 769,631 50 Pakistan Cash Management Fund - 62,221 - 769,631 50 Pakistan Cash Management Fund - 26,821 - 769,631 50 Pakistan Cash Fund 93,783 - 788,794 10 PICIC Cash Fund 93,783 - 788,594 10 PICIC Cash Fund 93,783 - 788,594 10 PICIC Cash Fund 97,773 - 7,096 - 645,120 100 UBL Government Bond Fund - 70,793 - 788,594 10 PICIC Cash Fund 97,773 - 7,096 - 645,120 100 UBL Government Securities Fund 97,773 - 7,096 - 645,120 100 UBL Government Securities Fund 97,773 - 7,096 - 78,594 10 Pakistan Telecommunication - 7,118 - 16,718 10 Worldcall Telecom Limited 797 1,113 - 16,718 10 Worldcall Telecom Limited 505 614 - 20,000 24,550 10 Centry Insurance Company Limited 505 614	9,098,377	-	10		93,786	-
- 52,378 500 Atlas Income Fund - 28,187 59.314 - 500 Atlas Money Market Fund 30,812 - 121,341 - 500 Atlas Money Market Fund 62,456 - 56,78.314 - 500 Atlash GHP Cash Fund 62,456 - 56,78.314 - 1,100,397 50 Atlash GHP Norme Multiplier Fund - 56,787 20,0657 100 Atlash GHP Norme Multiplier Fund - 21,881 1,317,347 460,500 50 AKD Cash Fund 67,877 24,088 1,023,440 - 100 Askari Sovereign Cash Fund 106,171 - 108,622 100 Faysal Money Market Fund 71,729 - 11,429 690,233 - 100 Faysal Money Market Fund 71,729 - 3,736 1,000 Faysal Money Market Fund 71,729 - 3,736 1,000 Faysal Swings Growth Fund - 3,736 1,000 Faysal Money Market Fund 71,729 - 1,000 Faysal Management Optimizer Fund 71,000 Faysal Management Optimizer Fund 71,000 Faysal Management Optimizer Fund 71,000 Faysal Management Fund 71,000 Faysal Fund 71,00	-	3,539,122	10	ABL Government Securities Fund	-	38,570
59,314 - 500 Atlas Money Market Fund 30,812 - 121,341 - Alfalah GHP Cash Fund 62,456 - - 1,100,397 50 Aflalah GHP Dcosh Fund - 56,783 - 200,657 100 Aflalah GHP Dcoserign Eund - 21,881 1,317,347 460,500 50 Ak MD Cash Fund 67,877 24,088 1,023,440 - 100 Askari Sovereign Cash Fund 106,171 - - 108,622 100 Faysal Money Market Fund 17,729 - 690,233 - 100 Faysal Money Market Fund 7,729 - - 34,488 100 Faysal Solony Market Fund 2 8,063 290,916 - JS Cash Fund 3,0651 - - 202,964 50 JS Income Fund 2,016 - 203,653 50 MetroBank Pakistan Sovereign Fund 2,02 - 248,053 10 McB Dyamaic Cash Fund	-		500	Atlas Income Fund	-	
121,341 -	59,314	-		Atlas Money Market Fund	30,812	-
- 1,100,397 50 Alfalah GHP Income Multiplier Fund - 56,783 - 200,657 100 Alfalah GHP Sovereign Fund - 21,881 1,317,347 460,500 50 AKD Cash Fund 67,877 24,088 1,023,440 - 100 Askari Sovereign Cash Fund 106,171 - 108,622 690,233 - 100 Faysal Roney Market Fund 71,729 - 34,488 100 Faysal Savings Growth Fund - 3,736 - 788,664 100 HBL Income Fund - 3,736 290,916 - 1,50 Savings Growth Fund - 18,669 195,091 - 202,964 50 195,091 - 203,964 50 195,091 - 208,653 50 MetroBank Pakistan Sovereign Fund - 21,067 899,832 - 100 MCB Cash Management Optimizer Fund 9,2775 - 581,095 100 MCB Cash Management Optimizer Fund 9,2775 - 24,64,214 10 NIT Government Bond Fund - 26,821 5,421,228 7,965,071 10 NAFA Income Opportunity Fund 60,414 88,929 5,421,228 7,965,071 10 NAFA Income Opportunity Fund 5,665 - 769,631 50 Pakistan Cash Management Fund 9 - 26,821 - 769,631 50 Pakistan Cash Management Fund 5 - 769,631 50 Pakistan Cash Management Fund 5 - 769,631 50 Pakistan Cash Management Fund 5 - 76,855 - 100 PICIC Cash Fund 5 - 76,855 - 100 PICIC Income Fund 5 - 73,793 809,709 - 100 Pirimus Daily Reserve Fund 83,125 - 645,120 100 UBL Government Securities Fund 5 - 76,855 - 78,594 10 Faysal Bank Limited 5 - 78,594 10 Faysal Bank Limited 7 - 71,618 - 78,594 10 Worldcall Telecom Limited 7 - 79,296 - 78,594 10 Worldcall Telecom Limited 7 - 79,296 - 78,594 10 Century Insurance Company Limited 5 - 79,295 - 78,594 10 Century Insurance Company Limited 5 - 79,295 - 78,595 44,800 10 Century Insurance Company Limited 1,339 1,359	121,341	-			62,456	-
1,317,347	-	1,100,397	50	Alfalah GHP Income Multiplier Fund	-	56,783
1,317,347	-	200,657	100	Alfalah GHP Sovereign Fund	-	21,881
1,023,440	1,317,347	460,500	50	AKD Cash Fund	67,877	
- 108,622 100 Faysal Financial Sector Opportunity Fund 71,729 - 34,488 100 Faysal Swings Growth Fund 71,729 - 33,736 - 788,664 100 HBL Income Fund - 3,736 - 788,664 100 HBL Income Fund - 30,651 - 200,916 - JS Cash Fund 30,651 - 18,669 195,091 - Lakson Money Market Fund 20,081 - 18,669 195,091 - Lakson Money Market Fund 20,081 - 21,067 89,832 - 100 MCB Cash Management Optimizer Fund 92,775 - 631,095 100 MCB Cash Management Optimizer Fund 92,775 - 62,921 5,421,328 7,985,071 10 MAFA Income Opportunity Fund 60,414 88,929 - 2,464,214 10 NT Government Bond Fund - 26,821 - 769,631 50 Pakistan Cash Management Fund - 26,821 - 769,631 50 Pakistan Cash Management Fund - 26,821 - 769,631 50 Pakistan Cash Management Fund - 26,821 - 769,631 50 Pakistan Cash Management Fund - 73,793 809,709 - 100 PICIC Income Fund - 73,793 809,709 - 100 PICIC Cash Fund 59,665 - 645,120 100 UBL Covernment Sond Fund 57,773 - 71,618 - 645,120 100 UBL Liquidity Plus Fund 57,773 - 70,296 559,794 - 100 UBL Liquidity Plus Fund 57,773 - 71,618 - 645,120 100 VBL Covernment Securities Fund 57,773 - 71,618 - 78,594 10 Pakistan Telecommunication - 78,594 10 Pakistan Telecommunication - 79,793 - 71,618 - 78,594 10 Pakistan Telecommunication - 79,793 - 71,618 - 78,594 10 Pakistan Telecommunication - 79,793 - 79,793 - 78,594 10 Pakistan Telecommunication - 79,793 - 79,				Askari Sovereign Cash Fund		-
690,233	-	108,622			-	11,429
- 34,488 100 Faysal Savings Growth Fund - 3,736 - 788,664 100 HBL Income Fund - 85,063 290,916 - JS Cash Fund 30,651 - 18,669 - 202,964 50 JS Income Fund - 200,81 - 18,669 195,091 - Lakson Money Market Fund 20,81 - 21,067 899,832 - 100 MCB Cash Management Optimizer Fund 92,775 - 581,095 100 MCB Dynamic Cash Fund - 62,921 5,421,328 7,965,071 10 NAFA Income Opportunity Fund 60,414 88,929 - 2,464,214 10 NIT Government Bond Fund - 26,821 - 769,631 50 Pakistan Cash Management Fund 59,665 - 100 PICIC Cash Fund 59,665 - 73,793 809,709 - 100 PICIC Cash Fund 59,665 - 73,793 809,709 - 100 PICIC Income Fund 59,665 - 73,793 809,709 - 100 PICIC Income Fund 70,296 - 645,120 100 UBL Government Securities Fund 77,0296 559,794 - 100 UBL Liquidity Plus Fund 57,773 - 70,296 559,794 - 100 UBL Government Securities Fund 57,773 - 14,30 - 78,594 10 Faysal Bank Limited 79,773 - 683 48,322 48,322 10 Pakistan Telecommunication Company Limited 79,797 1,113 - 16,718 10 Worldcall Telecom Limited 79,797 1,113 - 16,718 10 Century Insurance Company Limited 50,55 614 39,545 44,800 10 Pak Reinsurance Company Limited 50,55 614 39,545 44,800 10 Pak Reinsurance Company Limited 50,55 614	690,233				71,729	-
- 788,664 100 HBL Income Fund - 85,063 290,916 - JS Cash Fund 30,651 - 18,669 195,091 - 202,964 50 JS Income Fund - 18,669 195,091 - 10 Lakson Money Market Fund 20,081 - 21,067 899,832 - 100 MCB Cash Management Optimizer Fund 92,775 - 581,095 100 MCB Osah Fund - 62,921 5,421,328 7,965,071 10 NAFA Income Opportunity Fund 60,414 88,929 - 2,464,214 10 NIT Government Bond Fund - 26,821 - 769,631 50 Pakistan Cash Management Fund 59,665 - 76,855 - 100 PICIC Cash Fund 59,665 - 73,793 809,709 - 100 PICIC Income Fund 59,665 - 661,663 100 PIML Income Fund 83,125 - 661,663 100 PIML Income Fund 77,1618 - 645,120 100 UBL Government Securities Fund 77,296 559,794 - 100 UBL Liquidity Plus Fund 57,773 - 683 48,322 48,322 10 Pakistan Telecommunication Company Limited 797 1,113 - 16,718 10 Worldcall Telecom Limited 797 1,113 - 16,718 10 Worldcall Telecom Limited 797 1,113 - 16,718 10 Worldcall Telecom Limited 505 614 39,545 44,800 10 Pake Reinsurance Company Limited 505 614 39,545 44,800 10 Pake Reinsurance Company Limited 505 614		34,488			, -	3,736
290,916 -	_				-	
- 202,964 50 JS Income Fund - 18,669 195,091 - Lakson Money Market Fund 20,081 - 21,067 899,832 - 100 McB Cash Management Optimizer Fund 92,775 - 5 - 581,095 100 MCB Dynamic Cash Fund - 62,921 5,421,328 7,965,071 10 NAFA Income Opportunity Fund 60,414 88,929 - 2,464,214 10 NIT Government Bond Fund - 26,821 - 769,631 50 Pakistan Cash Management Fund - 26,821 - 769,631 50 Pakistan Cash Management Fund - 40,145 576,855 - 100 PICIC Cash Fund 59,665 - 688,862 100 PICIC Income Fund 59,665 - 73,793 809,709 - 100 Picincome Fund 83,125 - 645,120 100 UBL Government Securities Fund - 71,618 - 645,120 100 UBL Government Securities Fund - 70,296 559,794 - 100 UBL Liquidity Plus Fund 57,773 - 70,296 559,794 10 Faysal Bank Limited - 1,430 Chemicals - 78,594 10 Pakistan Telecommunication - 24,832 48,322 10 Pakistan Telecommunication - Company Limited 797 1,113 - 16,718 10 Worldcall Telecom Limited - 28 Non Life Insurance - Non Life Insurance - Non Life Insurance - Non Life Insurance Company Limited 505 614 39,545 44,800 10 Pak Reinsurance Company Limited 1,339 1,359	290.916	, -		JS Cash Fund	30.651	-
195,091 -	-	202.964	50		-	18.669
- 386,553 50 MetroBank Pakistan Sovereign Fund - 21,067 899,832 - 100 MCB Cash Management Optimizer Fund 92,775 - 581,095 100 MCB Dynamic Cash Fund - 62,921 5,421,328 7,965,071 10 NAFA Income Opportunity Fund 60,414 88,929 - 2,464,214 10 NIT Government Bond Fund - 26,821 - 769,631 50 Pakistan Cash Management Fund - 40,145 576,855 - 100 PICIC Cash Fund 59,665 - 689,862 100 PICIC Income Fund - 73,793 809,709 - 100 Primus Daily Reserve Fund 83,125 - 71,618 - 661,663 100 PIML Income Fund - 71,618 - 645,120 100 UBL Government Securities Fund - 70,296 559,794 - 100 UBL Liquidity Plus Fund 57,773 - - 78,594 10 Faysal Bank Limited - 1,430 - 24,834 10 Arif Habib Corporation Limited - 683 - 16,718 10 Worldcall Telecommunication - Company Limited - 28 - 16,718 10 Worldcall Telecom Limited - 28 - 20,000 24,550 10 Century Insurance Company Limited 505 614 39,545 44,800 10 Pak Reinsurance Company Limited 505 614	195.091	-			20.081	-
899,832 - 100 MCB Cash Management Optimizer Fund 92,775 - 62,921 5,421,328 7,965,071 10 NAFA Income Opportunity Fund 60,414 88,929 - 2,464,214 10 NIT Government Bond Fund - 26,821 - 769,631 50 Pakistan Cash Management Fund - 40,145 576,855 - 100 PICIC Cash Fund 59,665 - - 689,862 100 PICIC Income Fund - 73,793 809,709 - 100 Pilmus Daily Reserve Fund 83,125 - - 661,663 100 PIML Income Fund - 71,618 - 645,120 100 UBL Government Securities Fund - 70,296 559,794 - 100 UBL Liquidity Plus Fund 57,773 - Banks - 78,594 10 Faysal Bank Limited - 1,430 Telecommunication - 24,834 10 Pakistan Telecommunication		386.553	50			21.067
- 581,095 100 MCB Dynamic Cash Fund - 62,921 5,421,328 7,965,071 10 NAFA Income Opportunity Fund 60,414 88,929 - 2,464,214 10 NIT Government Bond Fund - 26,821 - 769,631 50 Pakistan Cash Management Fund 59,665 - 40,145 576,855 - 100 PICIC Cash Fund 59,665 - 689,862 100 PICIC Income Fund - 73,793 809,709 - 100 Primus Daily Reserve Fund 83,125 - 71,618 - 661,663 100 PIML Income Fund - 71,618 - 645,120 100 UBL Government Securities Fund 57,773 - 70,296 559,794 - 100 UBL Liquidity Plus Fund 57,773 - 1,430 - 78,594 10 Faysal Bank Limited - 1,430 - 16,718 10 Worldcall Telecom Limited 797 1,113 - 16,718 10 Worldcall Telecom Limited - 28 - Non Life Insurance 20,000 24,550 10 Century Insurance Company Limited 505 614 39,545 44,800 10 Pak Reinsurance Company Limited 5,339 1,359	899.832	-		· · · · · · · · · · · · · · · · · · ·	92.775	
5,421,328 7,965,071 10 NAFA income Opportunity Fund 60,414 88,929 - 2,464,214 10 NIT Government Bond Fund - 26,821 - 769,631 50 Pakistan Cash Management Fund - 40,145 576,855 - 100 PICIC Cash Fund 59,665 - - 689,862 100 PICIC Income Fund - 73,793 809,709 - 100 Primus Daily Reserve Fund 83,125 - - 661,663 100 PIML Income Fund - 71,618 - 645,120 100 UBL Government Securities Fund - 70,296 559,794 - 100 UBL Liquidity Plus Fund 57,773 - Chemicals - 24,834 10 Arif Habib Corporation Limited - 683 Telecommunication 48,322 48,322 10 Pakistan Telecommunication 797 1,113 - 16,718 10 Worldcall Telecom Limited 797 1,113 - 16,718 10 Century Insurance	-	581.095			-	62,921
- 2,464,214 10 NIT Government Bond Fund - 26,821 - 769,631 50 Pakistan Cash Management Fund - 40,145 576,855 - 100 PICIC Cash Fund 59,665 - - 689,862 100 PICIC Income Fund - 73,793 809,709 - 100 Primus Daily Reserve Fund 83,125 - - 661,663 100 PIML Income Fund - 71,618 - 645,120 100 UBL Government Securities Fund - 70,296 559,794 - 100 UBL Liquidity Plus Fund 57,773 - - 78,594 10 Faysal Bank Limited - 1,430 - 24,834 10 Arif Habib Corporation Limited - 683 - 24,834 10 Pakistan Telecommunication - Company Limited 797 1,113 - 16,718 10 Worldcall Telecom Limited - 28 - Non Life Insurance 20,000 24,550 10 Century Insurance Company Limited 505 614 39,545 44,800 10 Pak Reinsurance Company Limited 1,339 1,359	5.421.328				60.414	
- 769,631 50 Pakistan Cash Management Fund - 40,145 576,855 - 100 PICIC Cash Fund 59,665 689,862 100 PICIC Income Fund - 73,793 809,709 - 100 Primus Daily Reserve Fund 83,125 661,663 100 PIML Income Fund - 71,618 - 645,120 100 UBL Government Securities Fund - 70,296 559,794 - 100 UBL Liquidity Plus Fund 57,773 - Banks - 78,594 10 Faysal Bank Limited - 1,430 Chemicals - 24,834 10 Arif Habib Corporation Limited - 683 Telecommunication 48,322 48,322 10 Pakistan Telecommunication Company Limited 797 1,113 - 16,718 10 Worldcall Telecom Limited - 28 Non Life Insurance 20,000 24,550 10 Century Insurance Company Limited 505 614 39,545 44,800 10 Pak Reinsurance Company Limited 1,339 1,359	-				-	
576,855 - 100 PICIC Cash Fund 59,665 - - 689,862 100 PICIC Income Fund - 73,793 809,709 - 100 Primus Daily Reserve Fund 83,125 - - 661,663 100 PIML Income Fund - 71,618 - 645,120 100 UBL Government Securities Fund 57,773 - - 78,594 - 100 UBL Liquidity Plus Fund 57,773 - - 78,594 10 Faysal Bank Limited - 1,430 - 24,834 10 Arif Habib Corporation Limited - 683 Telecommunication 48,322 48,322 10 Pakistan Telecommunication 797 1,113 - 16,718 10 Worldcall Telecom Limited 797 1,113 - 16,718 10 Worldcall Telecom Limited - 28 Non Life Insurance 20,000 24,550	_				_	
Figure F	576.855	-			59,665	-
September Sept	-	689 862			-	73 793
- 661,663 100 PIML Income Fund - 71,618 - 645,120 100 UBL Government Securities Fund - 70,296 559,794 - 100 UBL Liquidity Plus Fund 57,773 - - 78,594 10 Faysal Bank Limited - 1,430 - 24,834 10 Arif Habib Corporation Limited - 683 - 24,834 10 Pakistan Telecommunication - Company Limited 797 1,113 - 16,718 10 Worldcall Telecom Limited - 28 - Non Life Insurance 20,000 24,550 10 Century Insurance Company Limited 505 614 39,545 44,800 10 Pak Reinsurance Company Limited 1,339 1,359	809 709	-			83 125	-
- 645,120 100 UBL Government Securities Fund - 70,296 559,794 - 100 UBL Liquidity Plus Fund 57,773 - Banks - 78,594 10 Faysal Bank Limited - 1,430 Chemicals - 24,834 10 Arif Habib Corporation Limited - 683 Telecommunication Pakistan Telecommunication Company Limited 797 1,113 - 16,718 10 Worldcall Telecom Limited - 28 Non Life Insurance 20,000 24,550 10 Century Insurance Company Limited 505 614 39,545 44,800 10 Pak Reinsurance Company Limited 1,339 1,359	-	661 663			-	71 618
Section Sect	_				_	
Banks					57 773	70,230
- 78,594 10 Faysal Bank Limited - 1,430 Chemicals - 24,834 10 Arif Habib Corporation Limited - 683 Telecommunication 48,322 48,322 10 Pakistan Telecommunication Company Limited 797 1,113 - 16,718 10 Worldcall Telecom Limited - 28 Non Life Insurance 20,000 24,550 10 Century Insurance Company Limited 505 614 39,545 44,800 10 Pak Reinsurance Company Limited 1,339 1,359	000,704		100	ODE Elquidity Fluo Fulla	01,110	
- 78,594 10 Faysal Bank Limited - 1,430 Chemicals - 24,834 10 Arif Habib Corporation Limited - 683 Telecommunication 48,322 48,322 10 Pakistan Telecommunication Company Limited 797 1,113 - 16,718 10 Worldcall Telecom Limited - 28 Non Life Insurance 20,000 24,550 10 Century Insurance Company Limited 505 614 39,545 44,800 10 Pak Reinsurance Company Limited 1,339 1,359				Ranks		
Chemicals - 24,834 10 Arif Habib Corporation Limited - 683 Telecommunication 48,322 48,322 10 Pakistan Telecommunication Company Limited 797 1,113 - 16,718 10 Worldcall Telecom Limited - 28 Non Life Insurance 20,000 24,550 10 Century Insurance Company Limited 505 614 39,545 44,800 10 Pak Reinsurance Company Limited 1,339 1,359	_	78 504	10		_	1 //30
- 24,834 10 Arif Habib Corporation Limited - 683 Telecommunication 48,322 48,322 10 Pakistan Telecommunication Company Limited 797 1,113 - 16,718 10 Worldcall Telecom Limited - 28 Non Life Insurance 20,000 24,550 10 Century Insurance Company Limited 505 614 39,545 44,800 10 Pak Reinsurance Company Limited 1,339 1,359		70,004	10	i aysai bank Einnicu		1,400
- 24,834 10 Arif Habib Corporation Limited - 683 Telecommunication 48,322 48,322 10 Pakistan Telecommunication Company Limited 797 1,113 - 16,718 10 Worldcall Telecom Limited - 28 Non Life Insurance 20,000 24,550 10 Century Insurance Company Limited 505 614 39,545 44,800 10 Pak Reinsurance Company Limited 1,339 1,359				Chamicals		
Telecommunication 48,322 48,322 10 Pakistan Telecommunication Company Limited 797 1,113 - 16,718 10 Worldcall Telecom Limited - 28 Non Life Insurance 20,000 24,550 10 Century Insurance Company Limited 505 614 39,545 44,800 10 Pak Reinsurance Company Limited 1,339 1,359		24 824	10			683
48,322 48,322 10 Pakistan Telecommunication Company Limited 797 1,113 - 16,718 10 Worldcall Telecom Limited - 28 Non Life Insurance 20,000 24,550 10 Century Insurance Company Limited 505 614 39,545 44,800 10 Pak Reinsurance Company Limited 1,339 1,359	_	24,034	10	Ani Habib Corporation Limited	_	003
48,322 48,322 10 Pakistan Telecommunication Company Limited 797 1,113 - 16,718 10 Worldcall Telecom Limited - 28 Non Life Insurance 20,000 24,550 10 Century Insurance Company Limited 505 614 39,545 44,800 10 Pak Reinsurance Company Limited 1,339 1,359				Telecommunication		
Company Limited 797 1,113 - 16,718 10 Worldcall Telecom Limited - 28 Non Life Insurance 20,000 24,550 10 Century Insurance Company Limited 505 614 39,545 44,800 10 Pak Reinsurance Company Limited 1,339 1,359	40 222	40 222	10			
- 16,718 10 Worldcall Telecom Limited - 28 Non Life Insurance 20,000 24,550 10 Century Insurance Company Limited 505 614 39,545 44,800 10 Pak Reinsurance Company Limited 1,339 1,359	40,322	40,322	10		707	1 112
Non Life Insurance 20,000 24,550 10 Century Insurance Company Limited 505 614 39,545 44,800 10 Pak Reinsurance Company Limited 1,339 1,359		16 710	10		131	
20,000 24,550 10 Century Insurance Company Limited 505 614 39,545 44,800 10 Pak Reinsurance Company Limited 1,339 1,359	-	10,718	10	vvonucan relecom Limiteu	-	20
20,000 24,550 10 Century Insurance Company Limited 505 614 39,545 44,800 10 Pak Reinsurance Company Limited 1,339 1,359				Non Life Incurance		
39,545 44,800 10 Pak Reinsurance Company Limited 1,339 1,359	20,000	04 550	10		EOE	C1 /
	 აყ,ე4ე	44,000	10	r an neiliburative cultipatry Littilleu		

14.4 Available for sale

Investments in units / s	hares - quoted
--------------------------	----------------

	mber of es / units	Face value per share / unit	Investee Name	Carrying value/ ma	arket value
2015	2014	Rupees	investee wante	2015	2014
			Open-End Mutual Funds	Rupees	1000
21,608	21,608	100	Dawood Income Fund	1,492	1,492
187,003	414,398	100	JS Large Capital Fund	20,029	40,172
116,320	8,209	50	Pakistan Stock Market Fund	10,000	501
2,218,753	1,981,076	10	ABL Stock Fund	31,677	24,639
136,909	383,270	50	AKD Opportunity Fund	11,363	25,000
190,458	505,270	100	PIML Value Equity Fund	20,406	25,000
194,839	_	100	Alfalah GHP Stock Fund	23,877	_
331,236	_	50	UBL Stock Advantage Fund	20,000	_
1,553,584	_	10	NAFA Stock Fund	21,165	_
307,268	-	100	JS Growth Fund	50,266	-
			Closed-End Mutual Funds		
116,150	116,150	10	First Dawood Mutual Fund	220	220
220,000	-	10	Golden Arrow Fund	2,601	-
			Automobile and Parts		
240	1,200	10	Indus Motor Company Limited	242	1,074
			Banks		
20,000	18,000	10	United Bank Limited	3,660	3,304
-	20,000	10	Bank Alfalah Limited	-	611
-	20,000	10	National Bank of Pakistan	-	1,227
10.000	10.500	40	Chemicals	0.000	4.005
10,000	18,500	10	Engro Corporations Limited	2,990	4,025
12,500	-	10	Dawood Hercules Chemicals Ltd	1,726	-
100.000		10	Construction and Materials	2 000	
100,000	-	10 10	Fauji Cement Company Limited Poineer Cement Limited	3,690 4,279	-
50,000 30,000	-	10	Cherat Cement Company Ltd	2,704	-
30,000	-	10	Cherat Cement Company Ltu	2,704	-
1,450	2,500	10	Pharmaceutical Feroz Sons Laboratories	1,563	1,580
1,430	2,500	10	1 6102 Solis Laboratories	1,303	1,500
75 000		10	Telecommunications	2 020	
75,000	-	10	TRG Pakistan Ltd	2,839	-
50,000	42,000	10	Textile Nishat Chunian Limited	2,430	2,230
-	40,000	10	Nishat Mills Limited	-	4,669
			Transport		
40,000	-	10	Pakistan Int Bulk Terminal Ltd	1,171	-
			Food Producers		
10,000	-	10	Engro Foods Limited	1,645	-
	10 500	40	Fertilizers		202
-	12,500	10	Engro Fertilizers Limited	-	832

		Number of shares / units		Investee Name	Carrying value/ m	arket value
	2015	2014	Rupees		2015	2014
					Rupee	s '000 ——
				Oil and Gas		
	-	12,000	10	Attock Refinary Limited	-	2,438
	-	12,000	10	National Refinery Limited	-	2,747
	12,000	1,500	10	Pakistan Oil Fields Limited	4,808	791
	20,000	17,500	10	Pakistan Petroleum Limited	4,366	3,953
	-	2,000	10	Hascol Petroleum Limited	-	153
	35,000	-	10	Sui Northern Gas Pipelines Limited	1,042	-
				Non Life Insurance		
	21,000	30,000	10	Adamjee Insurance Company Limited	5,182	1,417
				General Industries		
	8,200	4,000	10	Packages Limited	4,944	2,557
				Cable & Electrical Goods		
	20,000	-	10	Pak Electron Ltd	1,443	-
				Carrying value	263,820	125,632
				Provision for diminution in market value	(4,251)	-
				Carrying value	259,569	125,632
				Market value	249,364	127,649
14.5	Investment in ass	ociated comp	any			
	Number of units		Face value	Investee Name	Carrying value/	market value
-	2015	2014	Rupees		2015	2014
					Rupee	s '000 ——
	-	757,738	100	Askari High Yield Scheme	_	80,887
		,		Carrying value	-	80,887
				Market value		80,887

^{14.5.1} The summarized financial information of associated companies on the basis of unaudited financial information for the half year ended 31 December 2015 and 2014 is as follows:

	Askari High \	Yield Scheme
	2015	2014
	Rupee	es '000
Total assets	-	3,941
Total liabilities	-	236
Net assets	-	3,705
Total income for the period	-	336
Net income for the period		
	-	253

For the year ended 31 December 2015

15 INVESTMENT PROPERTY

This represents the carrying amount of two offices in Islamabad Stock Exchange building, classified as investment property based on the management's intention to hold the property for earning rentals and / or capital appreciation.

		2015	2014
	Note -	Rupees '0	000 ———
Cost		52,400	52,400
Depreciation			
Balance at beginning of the year		5,349	4,039
Charge for the year	15.2	1,310	1,310
Balance at end of the year		6,659	5,349
Carrying value		45,741	47,051

- 15.1 The market value of the investment property is Rs. 81.22 million (2014: Rs. 81.22 million) as on 31 December 2015 as per valuation carried out by an independent valuer. Useful life of the investment property is estimated to be 40 years.
- 15.2 The amount of depreciation has been allocated to general and administration expenses.

			2015	2014
		Note	Rupees	s '000 ——
16	DEFERRED TAXATION			
	Deferred tax asset in respect of:			
	- Provision for impairment in loans and receivables investments		2,916	2,659
	- Provision against premium due but unpaid		5,196	3,163
	- Provision against amounts due from other insurers / reinsurers		3,120	3,641
	Deferred tax liability in respect of unrealised gain on investments		-	(5,521)
			11,232	3,942
17	PREMIUMS DUE BUT UNPAID - UNSECURED			
	Considered good	17.1	514,021	425,640
	Considered doubtful		17,320	9,037
			531,341	434,677
	Provision for doubtful balances	17.2	(17,320)	(9,037)
			514,021	425,640

17.1 This includes premium amounting of Rs.60.45 million (2014: Rs. 47.94 million) receivable from the associated undertakings, the movement of which is as follows:

			2015	2014
		Note	Rupe	es '000 ———
	Balance at beginning of the year		47,944	44,739
	Insurance premium written (including government			
	levies administrative surcharge and policies stamps)		104,614	308,825
	Premium received during the year		(92,110)	(305,620)
	Balance at end of the year		60,448	47,944
17.2	Provision for doubtful balances			
	Balance at beginning of the year		9,037	9,037
	Provision made during the year	25	8,283	-
	Balance at end of the year		17,320	9,037
17.3	Age analysis of amounts receivable from related parties:			
	Up to 1 year		59,535	44,915
	1 to 2 years		913	3,029
			60,448	47,944
18	AMOUNTS DUE FROM OTHER INSURERS / REINSURERS			
	Considered good		132,049	149,669
	Considered doubtful		10,401	10,401
			142,450	160,070
	Provision for doubtful balances	18.1	(10,401)	(10,401)
			132,049	149,669
18.1	Provision for doubtful balances			
	Balance at beginning of the year		10,401	4,513
	Provision made during the year	25	-	5,888
	Balance at end of the year		10,401	10,401

19	PREPAYMENTS	Note	2015 ——— Rupe	2014 es '000 ———
	Prepaid reinsurance premium ceded		437,184	410,516
	Others		9,898	11,131
			447,082	421,647
20	SUNDRY RECEIVABLES			
	Security deposits		8,699	7,089
	Advances to suppliers - unsecured, considered good		1,147	871
	Other receivables - unsecured, considered good	20.1	12,654	17,714
			22,500	25,674

^{20.1} This includes Rs. 0.16 million (2014: 4.24 million) receivable from a related party on account of sale of securities as broker of the Company. The balance is current, unsecured and receivable on demand.

21. FIXED ASSETS		COST	As at 01 January 2014 Additions during the year Disposals Transfers / adjustments	As at 31 December 2014	Additions during the year Disposals	nansies / adjustineins As at 31 December 2015	DEPRECIATION AND AMORTISATION	As at 01 January 2014 Charge for the year Depreciation on disposals	As at 31 December 2014	Charge for the year Depreciation on disposals	As at 31 December 2015	Carrying value as at: - 31 December 2014	- 31 December 2015	
	Furniture and fixtures		18,001 1,293 (301)	18,993	2,020 (3,065)	17,948		10,836 799 (230)	11,405	3,711	12,412	7,588	5,536	
	Computers and office equipment		46,334 2,395 (3,969)	44,760	8,348 (1,936)	51,172		38,999 2,972 (3,834)	38,137	6,683	42,884	6,623	8,288	•
Tangible	Motor vehicles (Owned)		12,462 1,647 (4,552)	9,557	3,703 (2,291)	10,969		7,772 1,025 (3,233)	5,564	2,441	5,858	3,993	5,111	
ible	Motor vehicles (Leased)				45,115	45,115		1 1 1	,	4,878	4,878	1	40,237	
	Tracking devices - Rupees '000 -		53,874	62,451	ca	98,003		27,655 19,166	46,821	16,716	63,537	15,630	34,466	•
	Leasehold		19,846 239 -	20,085	190 (5,850)	14,425		16,466 1,134	17,600	2,350	14,100	2,485	325	(
Intangible	Software		10,122 254 -	10,376	1 1	10,376		5,981	7,914	1,237	9,151	2,462	1,225	
	Capital work in progress		14,191 4,926 -	10,540	29,348	4,336		1 1 1				10,540	4,336	
	Total		174,830 10,754 (8,822)	176,762	88,724 (13,142)	252,344		107,709 27,029 (7,297)	127,441	38,016	152,820	49,321	99,524	

				Note	2015	2014 ees '000 ———
21.1	Depreciation and amortization is allocated	ated as follows:				
	Management expenses General and administration expenses			23 25	27,853 10,163	22,014 5,015
21.2	Detail of disposals of fixed assets du	ring the year			38,016	27,029
	Particulars of assets / buyers	Cost	Accumulated depreciation	Book value	Sale proceeds	Gain / (loss) on sale
	2015			— Rupees '000 -		
	Vehicles *					
	Abdul Waheed ** Riasat Usman Amjad Salman Munir	1,818 179 90 200	1,818 36 90 200	- 143 - -	498 250 140 150	498 107 140 150
	Equipments					
	Rehman Wali Ali Sher Zia ur Rehman Naveed Multitech Computers	204 101 351 354 749	204 101 351 354 749	- - - -	20 36 63 150 91	20 36 63 150 91
	Furniture					
	Sherbaz Khan Askari Cement	1,473 1,527	1,380 1,265	93 262	364 515	271 253
	Leasehold improvements					
	Askari Cement	5,850	5,850	-	301	301
	Aggregate value of other items with individual book value not exceeding Rs. 50,000	246	239	7	66	59
	2015 - Total	13,142	12,637	505	2,644	2,139
	2014 - Total	8,822	7,297	1,525	3,003	1,478

^{*} Vehicles were sold to employees of the Company as per the Company policy.

^{**} Chief Executive of the Company

			2015	2014
		Note	Rupees	'000 ——
22	NET PREMIUM REVENUE			
	Premium revenue (net of reinsurance expense)		1,048,214	931,638
	Administrative surcharge	22.1	43,670	39,812
			1,091,884	971,450
22.1	Net premium revenue includes administrative surcharge as under:			
	Fire and property damage		5,777	5,023
	Marine, aviation and transport		4,957	4,177
	Motor		29,408	25,388
	Accident and health		690	735
	Miscellaneous		2,838	4,489
			43,670	39,812
23	MANAGEMENT EXPENSES			
	Salaries and other benefits	23.1	166,868	163,914
	Rent expense		22,714	22,436
	Communication		8,703	8,696
	Tracker devices		16,145	14,961
	Monitoring of trackers		8,638	8,987
	Printing and stationery		1,388	1,291
	Traveling and entertainment		3,038	2,603
	Depreciation and amortization	21.1	27,853	22,014
	Repair and maintenance		5,391	3,722
	Utilities		7,226	7,926
	Advertisement		99	596
	Inspection expenses		872	1,128
	Bank charges		413	333
	Miscellaneous		1,800	1,692
			271,148	260,299

This includes charges for defined benefit plans, staff compensated absences and defined contribution plans amounting to Rs. 3.82 million (2014: Rs. 3.07 million), Rs. 3.13 million (2014: Rs. 3.52 million) and Rs.4.26 million (2014: Rs. 3.51 million) respectively.

			2015	2014
24	OTHER INCOME - net	Note	Rupees	'000 ———
	From non-financial assets			
	Gain on disposal of fixed assets	21.2	2,139	1,478
	Miscellaneous		2,413	1,689
			4,552	3,167
25	GENERAL AND ADMINISTRATION EXPENSES			
	Salaries and other benefits	25.1	105,427	100,523
	Rent expenses		14,701	10,122
	Communication		3,758	3,819
	Printing and stationery		5,485	4,176
	Traveling and entertainment		2,915	2,303
	Depreciation and amortization	15.1 & 21.1	11,473	6,325
	Repair and maintenance		7,539	3,167
	Legal and professional		4,682	4,673
	Subscription		4,838	4,488
	Utilities		2,987	2,916
	Advertisement		1,147	7,212
	Auditor's remuneration	25.2	1,014	966
	Bank charges		430	314
	Provision against premium due but unpaid	17.2	8,283	-
	Provision against amounts due		•	
	from other insurers / reinsurers	18.1	-	5,888
	Miscellaneous expenses		3,256	1,226
	·		177.935	158.118

25.1 This includes charges for defined benefit plans, staff compensated absences and defined contribution plans amounting to Rs. 2.88 million (2014: Rs. 2.05 million), Rs. 2.36 million (2014: Rs. 2.34 million) and Rs.3.35 million (2014: Rs. 2.96 million) respectively.

		2015	2014
25.2	Auditor's remuneration	———Rupe	ees'000 ———
	Audit fee	477	374
	Half yearly review	184	144
	Other certifications	263	112
	Tax advisory services	90	336
		1,014	966

				2015	2014 es '000 ———
26	General Takaful Operations - OPF			Пирос	33 000
	Wakala fee			295	_
	Management expenses			(511)	_
	Commission expenses			(54)	_
	Mudarib's share of Participant Takaful Fund (PTF) inves	stment income		3	
	Investment income			1,289	
	General and administration expenses			(2,974)	-
	Loss from General Takaful Operations			(1,952)	_
	·			, ,	
				2015	2014
			Note	Rupee	es '000 ——
27	PROVISION FOR TAXATION				
27.1	Taxation charged to profit and loss account				
	Current			83,698	35,553
	Deferred tax			(7,290)	3,248
			27.2	76,408	38,801
27.2	Relationship between tax expense and accounting prof	it		·	·
		2015	2014	2015	2014
			tax rate (%)		es '000
	Profit for the year before taxation			274,916	202,216
	Tax at the applicable rate	32	33	87,974	66,731
	Effect of items that are not considered	32	33	01,514	00,731
	in determining taxable income - net	(2.09)	0.08	(5,743)	165
	Effect of amounts	(2.00)	0.00	(0,7 10)	100
	chargeable to tax at reduced rate	(2.61)	(13.76)	(7,175)	(27,825)
	Effect of change in tax rate	0.49	(0.13)	1,352	(270)
	2.1000 0. 0.14.1.90 1.1 (4.1.14.10	27.79	19.19	76,408	38,801
				· · · · · · · · · · · · · · · · · · ·	•
				2015	2014
27.3	Taxation charged to other comprehensive income			Rupe	es '000 ——
	Current tax income			1,066	1,160
	σαιτοπεταλ πισοπισ			1,000	1,100

27.4 Tax returns for the Tax Years 2009 to Tax Year 2015 were assessed in terms of section 120 of the income Tax Ordinance 2001 however the tax authorities are empowered to amend the assessment within five years (05) years from the end of the financial year in which the Commissioner has issued or treated to have issued the assessment order.

For the year ended 31 December 2015

27.5 The Board of Directors in their meeting held on 21 March 2016 has proposed cash dividend for the year ended 31 December 2015 (refer note - 37.2) which complies with requirements of Section 5A of the Income Tax Ordinance, 2001. Accordingly, no provision for tax on undistributed reserves has been recognized in these financial statements for the year ended 31 December 2015.

28	EARNING PER SHARE - BASIC AND DILUTED		2015	2014
	Profit after taxation	Rupees'000	198,508	163,415
	Weighted average number of ordinary shares	Numbers	38,834,403	38,834,403
	Earnings per share	Rupees	5.11	4.21

28.1 No figure for diluted earnings per share has been presented as the Company has not issued any instrument which would have an impact on earnings per share when exercised.

29 TRANSACTIONS WITH RELATED PARTIES

The related parties comprise of directors, major shareholders, key management personnel, entities under common control, entities with common directors and employees retirement benefit funds. Army Welfare Trust ("AWT") holds directly and indirectly significant portion of the Company's equity, therefore all subsidiaries and associated undertakings of AWT are related parties of the Company.

The amounts due to and due from associated undertakings are disclosed in note 12, 14, 17 and 20 to the financial statements. Remuneration to chief executive, directors and executives under the terms of their employment are disclosed in note 30 to the financial statements. Transactions with related parties during the year are as follows:

	2015	2014
	Rupees '000	
Insurance premium written (including government		
levies administrative surcharge and policies stamps)	104,614	308,825
Premium received during the year	92,110	305,620
Profit on deposit accounts	-	3,211
Bank charges	-	643
Insurance claims paid	14,103	75,019
Purchase of listed securities through		
broker, ASL including brokerage fee	182,145	146,728
Sale of listed securities through broker, ASL including brokerage fee	172,506	152,082
Rent paid	16,408	9,777
Contribution to staff retirement benefit funds	21,250	20,542

For the year ended 31 December 2015

30 REMUNERATION OF CHIEF EXECUTIVE, DIRECTORS AND EXECUTIVES

30.1 The aggregate amounts charged in these financial statements for remuneration, including all benefits, to the Chief Executive, Directors and Executives of the Company are as follows:

	Chief Executive	2015 Directors	Executives
	- CHIOT EXOCUTIVO	- Rupees '000 -	LAGGGGTVO
Remuneration and bonus	10,337	_	37,985
Housing and utilities	4,254	-	9,636
Provident fund	645	_	1,427
Meeting fee	-	586	_
	15,236	586	49,048
No of person(s)	1	8	23
		0014	

		2014		
	Chief Executive	Directors — Rupees '000 –	Executives	
Remuneration and bonus	9,512	-	30,147	
Housing and utilities	3,846	-	6,567	
Provident fund	569	-	988	
Meeting fee	-	559	-	
	13,927	559	37,702	
No of person(s)	1	8	16	

^{30.2} The Chief Executive and Executives are also provided with the Company's maintained car. They are also entitled to gratuity and leave encashment for which the provision is determined by the actuary.

For the year ended 31 December 2015

31 MANAGEMENT OF FINANCIAL AND INSURANCE RISK

31.1 Financial risk

The Company's activities exposes it to a variety of financial risks: credit risk, liquidity risk and market risk (including interest / mark-up rate risk and price risk). The Company's overall risk management program focuses on the unpredictability of financial markets and seeks to minimize potential adverse effects on the financial performance. The Company consistently manages its exposure to financial risk without any material change from previous year in the manner described in notes below.

The Board of Directors has overall responsibility for the establishment and oversight of Company's risk management framework. The Board is also responsible for developing the Company's risk management policies.

i) Credit risk

Credit risk is the risk that arises with the possibility that one party to a financial instrument will fail to discharge its obligation and cause the other party to incur a financial loss. The Company attempts to control credit risk by monitoring credit exposures by undertaking transactions with a large number of counterparties in various industries and by continually assessing the credit worthiness of counterparties.

Concentration of credit risk occurs when a number of counterparties have a similar type of business activities. As a result, any change in economic, political or other conditions would effect their ability to meet contractual obligations in similar manner. The management monitors and limits the Company's exposure to credit risk through monitoring of client's exposure and maintaining conservative estimates of provisions for doubtful assets, if required. The management believes it is not exposed to significant concentration of credit risk as its financial assets are adequately diversified in entities of sound financial standing, covering various industrial sectors.

The carrying amount of financial assets represents the maximum credit exposure, as specified below:

	2015	2014
	Rupe	es '000 ———
Bank deposits	114,166	132,907
Investments	58,403	58,562
Advances to employees	1,488	1,586
Premium due but unpaid	514,021	425,640
Amounts due from other insurers / reinsurers	132,049	149,669
Accrued investment income	2,590	2,583
Reinsurance recoveries against outstanding claims	172,084	146,802
Sundry receivables	22,500	25,674
	1,017,301	943,423

For the year ended 31 December 2015

The Company does not hold any collateral against the above balances. Provision against receivable is written off when the Company expects that it cannot recover the balance due. Except as already provided for in these financial statements, past due balances were not impaired as they relate to a number of policy holders and other insurers / reinsurers for whom there is no recent history of default. The age analysis of gross receivables is as follows:

	Premium due	Amount due from other insurers /	Reinsurance recoveries against outstanding	Sundry	2015	2014
	but unpaid	reinsurers	claims	receivables	Aggregate	Aggregate
			Rupee	s '000 —		
Upto 1 year	467,300	118,102	55,388	22,500	663,290	606,643
1-2 years	48,810	13,162	20,351	-	82,323	96,712
2-3 years	15,231	6,676	10,577	-	32,484	16,404
Over 3 years	-	4,510	85,768	-	90,278	47,454
	531,341	142,450	172,084	22,500	868,375	767,213

a) The credit quality of Company's bank balances can be assessed with reference to external credit ratings as follows:

Rating Financial institution	Rat	ing	agency	2015	
	Short term	Long term		Rupees' 0	00
Advari Dank Limitad	۸ ٠٠.	Λ Λ	ICD VIC	71 004	

A-1+	AA	JCR-VIS	71,064	77,374
A-1	Α	JCR-VIS	39,479	42,404
A-1+	AAA	JCR-VIS	933	655
A1+	AA	PACRA	1,931	1,360
A1+	AA-	PACRA	1	2
A-2	A-	JCR-VIS	1	59
A1+	AA	PACRA	686	1,004
A1	A+	PACRA	56	10,050
A1+	AA+	PACRA	15	-
			114,166	132,908
_	A-1 A-1+ A1+ A1+ A-2 A1+ A1	A-1+ AA A-1 A A-1+ AAA A1+ AA A1+ AA- A-2 A- A1+ AA A1 A+	A-1+ AA JCR-VIS A-1 A JCR-VIS A-1+ AAA JCR-VIS A1+ AAA PACRA A1+ AA- PACRA A-2 A- JCR-VIS A1+ AA PACRA A1+ AA PACRA A1+ AA PACRA A1 A+ PACRA	A-1+ AA JCR-VIS 71,064 A-1 A JCR-VIS 39,479 A-1+ AAA JCR-VIS 933 A1+ AA PACRA 1,931 A1+ AA- PACRA 1 A-2 A- JCR-VIS 1 A1+ AA PACRA 686 A1 A+ PACRA 56 A1+ AA+ PACRA 15

2014

b) Sector wise analysis of gross premiums due but unpaid is as follows:

Financial services	23,817	25,18
Textile and composites	24,168	25,79
Pharmaceuticals	3,940	2,37
Engineering	8,107	2,91
Other manufacturing	16,474	8,18
Construction companies	6,488	4,29
Education	42,036	37,76
Development	21,689	44,97
Telecommunication	6,835	8,34
Logistics	4,607	4,12
Agriculture	8,395	2,3
Other services	171,533	84,48
Poultry Industry	157	2,79
Sugar Industry	51,306	
Miscellaneous	141,789	181,14
	531,341	434,6

For the year ended 31 December 2015

c) The credit quality of amounts due from other insurers / reinsurers and reinsurance recoveries against outstanding claims can be assessed with reference to external credit rating as follows:

		2015		2014
	Amount due from other insurers / reinsurers	Reinsurance recoveries against outstanding claims	Aggregate	Aggregate
		Rupee	es '000 ———	
Rating				
A or above	125,864	172,084	297,948	284,339
Others	6,185	-	6,185	12,132
	132,049	172,084	304,133	296,471

d) The Company has diversified portfolio of investment to mitigate the risk. The major credit risk exposure relates to held to maturity investment which are placed with Government of Pakistan and a financial institution as mentioned in note 14.2 to the financial statements. The Company has also maintained a provision against certain certificates of investments as disclosed in note 14.2 to the financial statements.

ii) Liquidity risk

Liquidity risk is the risk that the Company will not be able to meet its financial obligations when they fall due. Prudent liquidity risk management implies maintaining sufficient cash and marketable securities. Liquidity requirements are monitored by management to ensure that adequate funds are available to meet any obligations as they arise. To guard against risk, the Company has diversified funding sources and assets are managed with liquidity in mind, maintaining a healthy balance of cash and cash equivalents and readily marketable securities.

The table below summarises the maturity profile of the Company's financial liabilities. The contractual maturities of these liabilities at the year end have been determined on the basis of the remaining period at the balance sheet date to the contractual maturity date. Financial liabilities not having a contractual maturity are assumed to mature on the expected date on which these liabilities will be settled.

For the year ended 31 December 2015

		20	15	
	Carrying	Contractual	Up to one year	More than
	amount	cash flows		one year
Financial liabilities –		Rupe	es '000	
Provision for outstanding				
claims (including IBNR)	330,310	330,310	330,310	
Amounts due to other	·	•	·	
insurers / reinsurers	165,073	165,073	165,073	
Accrued expenses	20,234	20,234	20,234	
Other creditors & accruals	146,657	146,657	146,657	
Unclaimed dividend	809	809	809	
Liabilities against assets subject to finance lease	31,474	37,230	8,881	28,34
Other liabilities	17,901	17,901	17,901	
	712,458	718,214	689,865	28,34
		20	14	
	Carrying	Contractual	Up to one year	More than
	amount	cash flows		one year
Financial liabilities —		Rupe	es '000 ———	
Provision for outstanding				
claims (including IBNR)	357,316	357,316	357,316	
Amounts due to other				
insurers / reinsurers	164,534	164,534	164,534	
Accrued expenses	18,985	18,985	18,985	
Other creditors & accruals	119,025	119,025	119,025	
Unclaimed dividend	830	830	830	
0.0 1.1.1.0.0	40.000	40.000	40.000	

iii) Market risk

Other liabilities

a) Market risk is the risk that the fair value or future cash flows of a financial instrument will fluctuate as a result of change in market variable such as interest / mark up rate, foreign exchange rate and equity prices. The objective is to manage and control market risk exposures within acceptable parameters, while optimizing the return. The market risks associated with the Company's business activities are interest / mark up rate risk and price risk.

13,939

674,629

13,939

674,629

13,939

674,629

Interest / mark up rate risk

Interest / mark-up rate risk is the risk that the fair value or future cash flows of financial instruments will fluctuate due to changes in the market interest / mark up rates. The Company invests in securities and has deposits that are subject to interest / mark up rates risk. The Company limits interest / mark up rate risk by monitoring changes in interest / mark up rates in the currencies in which its cash and investments are denominated. The Company's financial liabilities are not exposed to interest / mark up rate risk. At the balance sheet date exposure to interest bearing financial assets is as follows:

For the year ended 31 December 2015

	2015	2014	2015	2014
	Effective in	terest rate (%)	Carrying a	
Fixed rate financial assets				
Deposit accounts	0.25% to 5%	0.25% to 9%	98,080	115,082
Investments	6.5% to 12.5%	8% to 12.5%	58,403	58,562
			156,483	173,644

Sensitivity analysis

The Company does not account for any fixed rate financial assets and liabilities at fair value through profit or loss. Therefore, a change in interest rate will not effect the fair value of any financial instrument.

For cash flow sensitivity analysis of variable rate instruments a hypothetical change of 100 basis points in interest rates at the reporting date would have decreased / increased profit for the year by Nil (2014: Rs. Nil).

It is assumed that the changes occur immediately and uniformly to each category of instrument containing interest rate risk. The analysis assumes that all other variables remain constant actual results might differ from those reflected above.

b) Foreign currency risk

Foreign currency risk is the risk that fair value or future cash flows of financial instruments will fluctuate because of changes in foreign exchange rates. The Company, at present, is not materially exposed to currency risk as majority of the transactions are carried out in Pak Rupees.

c) Price risk

Price risk represents the risk that the fair value of a financial instrument will fluctuate because of changes in the market prices (other than those arising from interest / mark up rate risk or currency risk), whether those changes are caused by factors specific to the individual financial instrument or its issuer, or factors affecting all or similar financial instruments traded in the market. The Company is exposed to price risk since it has investments in quoted securities amounting to Rs. 1,099.53 million (2014: Rs. 874.85 million) at the balance sheet date out of which Rs. 839.96 million (2014: Rs. 749.22 million) are carried at fair value. The Company manages price risk by monitoring exposure in quoted securities and implementing the strict discipline in internal risk management and investment policies.

The carrying value of investments are based on quoted market prices as of the balance sheet date except for investments held to maturity securities which are measured at their amortized cost, investment in associates which are carried under equity method and available for sale equity instruments which are stated at lower of cost or market value (market value being taken as lower if fall is other than temporary) in accordance with the requirements of the S.R.O. 938 issued by the Securities and Exchange Commission of Pakistan (SECP).

Market prices are subject to fluctuation and consequently the amount realized in the subsequent sale of an investment may significantly differ from the reported market value. Furthermore, amount realized in the sale of a particular security may be affected by the relative quantity of the security being sold.

For the year ended 31 December 2015

Sensitivity analysis

A 10% increase / (decrease) in market prices of held for trading investments at the year end, would have increased / (decreased) profit before tax by Rs. 83.99 million (2014: Rs. 74.92 million).

iv) Fair value of financial instruments

Fair value is the amount for which an asset could be exchanged, or a liability settled, between knowledgeable, willing parties in an arm's length transaction. The carrying values of all financial assets and financial liabilities approximate their fair values except for available for sale and held to maturity investments whose fair values are determined for disclosure purpose only and have been disclosed in their respective notes to these financial statements.

The basis for determining the fair values is as follows:

Fair value hierarchy

The table below analysis financial instruments carried at fair value, by valuation method. The different levels are defined as below:

- Level 1: quoted prices (unadjusted) in active markets for identical assets or liabilities.
- Level 2: inputs other than quoted prices included within Level 1 that are observable for the assets or liabilities, either directly (i.e., as prices) or indirectly (i.e., derived from prices).
- Level 3: inputs for the asset or liability that are not based on observable market data (unobservable inputs).

As at the balance sheet date, the Company's investments in fair value through profit or loss of Rs. 839.96 million (2014: Rs. 749.22 million) are carried in the financial statements at their fair values. The fair values for these investments have been determined using the valuation method as described in fair value hierarchy level 1. Fair value of available for sale investments, determined for disclosure purpose only are also determined using the valuation method as described in fair value hierarchy level 1. Fair value of government securities determined for disclosure purpose only are determined using the valuation method as described in fair value hierarchy level 2.

Determination of fair values

Fair values have been determined for measurement / or disclosure purpose based on the following methods:

Investment in fair value through profit and loss account - held for trading

The fair value of held for trading investment is determined by reference to their closing repurchase price / price quoted on the stock exchange at the reporting date.

Available for sale investment

The fair value of available for sale investment is determined by reference to their closing repurchase price / price quoted on the stock exchange at the reporting date. The fair value is determined for disclosure purposes.

Held to maturity investment

Fair value for held to maturity investment is estimated as the present values of future cash flows, discounted at the market rate of interest at the reporting date. The fair values are determined for disclosure purposes.

For the year ended 31 December 2015

Non-derivatives financial assets and liabilities

The fair value is estimated based on the present values of future cash flows, discounted at the market rate of interest at the reporting date. However, since these assets and liabilities are due to be settled within one year, their fair values approximate their carrying values.

v) Capital management

The Company's objectives when managing capital are to safeguard the Company's ability to continue as a going concern so that it can continue to provide returns for shareholders and benefits for other stakeholders and to maintain a strong capital base to support the sustained development of its business. The management closely monitors the return on capital along with the level of distributions to ordinary shareholders. The Company is compliant with the minimum capital requirement under the Insurance Ordinance 2000.

SECP under S.R.O.828 (I) 2015 dated 18th August 2015 has prescribed the following minimum paid up capital requirement for all non life insurers:

20 Juno

21 December

	30 Julie 3) i Decellinei
	Rupees '	000 ———
Year 2015	-	300,000
Year 2016	350,000	400,000
Year 2017	450,000	500,000

The Company has adopted a policy of profit capitalization to meet the regulatory requirements for minimum paid up capital and where required call further capital. There was no change in the Company's approach towards capital management during the year.

31.2 Insurance risk

The risk under any one insurance contract is the possibility that the insured event occurs and the uncertainty of the amount of the resulting claim. By the very nature of an insurance contract, this risk is random and therefore unpredictable. The principal risk that the Company faces under its insurance contracts is that the actual claims exceed the carrying amount of the insurance liabilities. This could occur because the frequency or severity of claims is greater than estimated. Insurance events are random and the actual number and amount of claims will vary from year to year from the level established.

Based on past experience, management is of the view that the larger the portfolio of similar insurance contracts, the smaller the relative variability about the expected outcome is. In addition, a more diversified portfolio is less likely to be affected by a change in any subset of the portfolio. The Company has developed its insurance underwriting strategy to diversify the type of insurance risks accepted and within each of these categories to achieve a sufficiently large population of risks to reduce the variability of the expected outcome.

Factors that aggravate insurance risk include lack of risk diversification in terms of type and amount of risk, geographical location and type of industry covered.

(a) Frequency and severity of claims

Political, environmental, economical and climatic changes give rise to more frequent and severe extreme events (for example, fire, theft, steal, riot and strike, explosion, earthquake, atmospheric damage, hurricanes, typhoons, river flooding, electric fluctuation, terrorism, war risk, damages occurring in inland transit, burglary, loss of cash in safe and cash in transit, travel and personal

For the year ended 31 December 2015

accident, money losses, engineering losses and other events) and their consequences (for example subsidence claims). For certain contracts, the Company has also limited the number of claims that can be paid in any policy year or introduced a maximum amount payable for claims in any policy year.

Insurance contracts which are divided into direct and facultative arrangements are further subdivided into five segments: fire, marine, motor, accident and health and miscellaneous. The insurance risk arising from these contracts is concentrated in the territories in which the Company operates, and there is a balance between commercial and personal properties / assets in the overall portfolio of insured properties / assets. The Company underwrites insurance contract in Pakistan.

The Company manages these risks through its underwriting strategy, adequate reinsurance arrangements and proactive claims handling.

The underwriting strategy attempts to ensure that the underwritten risks are well diversified in terms of type and amount of risk, industry and geography. The Company has the right to re-price the risk on renewal. It also has the ability to impose deductibles and reject fraudulent claims. Insurance contracts also entitle the Company to pursue third parties for payment of some or all costs (for example, subrogation). The claims payments are limited to the extent of sum insured on occurrence of the insured event.

The Company has entered into reinsurance cover / arrangements with local and foreign reinsurers having good credit rating by reputable rating agencies, to reduce its exposure to risks and resulting claims. Keeping in view the maximum exposure in respect of key zone aggregates, a number of proportional and non-proportional facultative reinsurance arrangements are in place to protect the net account in case of a major catastrophe. The effect of such reinsurance arrangements is that the Company recovers the share of claims from reinsurers thereby reducing its exposure to risk. Apart from the adequate event limit which is a multiple of the treaty capacity or the primary recovery from the proportional reinsurance arrangements, any loss over and above the said limit would be recovered under non-proportional treaty which is very much in line with the risk management philosophy of the Company. In compliance of the regulatory requirement, the reinsurance agreements are duly submitted with Securities and Exchange Commission of Pakistan on an annual basis.

The Company has claims department dealing with the mitigation of risks surrounding claims incurred whether reported or not. This department investigates and settles all claims based on surveyor's report / assessment. The unsettled claims are reviewed individually on a periodic basis and adjusted to reflect the latest information on the underlying facts, contractual terms and conditions and other factors. The Company actively manages and pursues early settlements of claims to reduce its exposure to unpredictable developments.

(b) Sources of uncertainty in the estimation of future claim payments

Claims reported and otherwise are analyzed separately. The development of large losses / catastrophes is analyzed separately. The shorter settlement year for claims allows the Company to achieve a higher degree of certainty about the estimated cost of claims including IBNR. However, the longer time needed to assess the emergence of a subsidence claim makes the estimation process more uncertain for these claims.

The estimated cost of claims includes direct expenses to be incurred in settling claims, net of the expected subrogation value, reinsurance and other recoveries. The Company takes all reasonable steps to ensure that it has appropriate information regarding its claims exposures. However, given the uncertainty in establishing claims provisions, it is likely that the final outcome may be different from the original liability established. The liability comprises amount in relations to unpaid reported claims, claims incurred but not reported (IBNR), expected claims settlement costs and a provision for unexpired risks at the end of the reporting year.

Liability in respect of outstanding claims is based on the best estimate of the claims intimated or assessed. In calculating the estimated cost of unpaid claims (both reported and not), the Company estimation techniques are a combination of loss-ratio-

For the year ended 31 December 2015

based estimates (where the loss ratio is defined as the ratio between the ultimate cost of insurance claims and insurance premiums earned in a prior financial years in relation to such claims) and an estimate based upon actual claims experience using predetermined basis where greater weight is given to actual claims experience as time passes.

In estimating the liability for the cost of reported claims not yet paid, the Company considers any information available from surveyor's assessment and information on the cost of settling claims with similar characteristics in previous years. Claims are assessed on a case-by-case basis separately

Statement of age-wise breakup of unclaimed insurance benefit

	Total		Ag	e-wise Break	кир	
	amount	1 to 6	7 to 12	13 to 24	25 to 36	Beyond 36
		months	months	months	months	months
			—— Rupees	s in '000 —		
Particulars						
Claims not encashed	34,406	25,433	4,840	2,408	1,725	-

(c) Sensitivity analysis

The risks associated with the insurance contracts are complex and subject to number of variables which complicate quantitative sensitivity analysis. The Company makes various assumptions and techniques based on past claims development experience. This includes indications such as average claims cost, ultimate claims numbers and expected loss ratios. The Company considers that the liability for insurance claims recognized in the balance sheet is adequate. However, actual experience will differ from the expected outcome.

As the Company enters into short term insurance contracts, it does not assume any significant impact of changes in market conditions on unexpired risks. However, some results of sensitivity testing are set out below, showing the impact on profit before tax net of reinsurance.

	Profit bef	ore tax	Sharehol	ders' equity
	2015	2014	2015	2014
		Rupees ir	ı '000 	
10% Increase in loss				
Fire and property damage	(530)	(1,037)	(355)	(695)
Marine aviation and transport	(960)	(791)	(643)	(530)
Motor	(11,276)	(13,578)	(7,555)	(9,097)
Health	(1,635)	(2,065)	(1,095)	(1,384)
Miscellaneous	(1,423)	(3,582)	(953)	(2,400)
	(15,824)	(21,053)	(10,601)	(14,106)

A 10% decrease would have had equal but opposite effect on the profit and loss account and shareholders' equity.

(d) Concentration of insurance risk

A concentration of risk may also arise from a single insurance contract issued to a particular type of policyholder, within a geographical location or types of commercial business. The Company minimizes its exposure to significant losses by obtaining reinsurance from a number of reinsurers, who are dispersed over several geographical regions.

For the year ended 31 December 2015

To optimize benefits from the principle of average and law of large numbers, geographical spread of risk is of extreme importance. There are a number of parameters which are significant in assessing the accumulation of risks with reference to the geographical location, the most important of which is risk survey. The concentration of risk by type of contracts is summarized below by reference to liabilities.

	Gross sum insured	Reinsurance	Net
2015		Rupees in '000)
Fire and property	220,963,695	179,864,448	41,099,247
Marine, aviation and transport	153,206,528	92,092,444	61,114,084
Motor	36,206,919	818,276	35,388,643
Miscellaneous	54,003,241	34,812,058	19,191,183
	464,380,383	307,587,226	156,793,157
2014			
Fire and property	181,866,000	149,040,000	32,827,000
Marine, aviation and transport	139,079,000	84,282,000	54,797,000
Motor	31,155,000	1,751,000	29,404,000
Miscellaneous	56,301,000	42,102,000	14,199,000
	408,401,000	277,175,000	131,227,000

The Company's class wise major risk exposure is as follows:

	Maximum Gross	Risk Exposure
	2015	2014
	Rupe	es '000
	- 1	
Fire and property	8,899,000	4,933,000
Marine, aviation and transport	4,010,000	8,000,000
Motor	29,000	30,000
Liability	510,000	515,000
Accident and health	3,202,000	901,000
Miscellaneous	3,862,000	1,900,000

Claims development tables

The following table shows the development of fire claims over a year of time. The disclosure goes back to the year when the earliest material claim arose for which there is still uncertainty about the amount and timing of i.e. claims payments. For other classes of business, the uncertainty about the amount and timings of claims payment is usually resolved within a year. In accordance with the guidelines issued by the Securities and Exchange Commission of Pakistan vide Circular No. 4/2010 dated 23 January 2010, the claims where uncertainty about the amount and timings of claims payment is usually resolved within a year are not disclosed in the below table.

Analysis on gross basis

Accident Years	2008	2009	2010	2011	2012	2013	2014	2015	Total
				Rupe	Rupees '000				
Estimate of Ultimate Claim Cost				-					
At the end of accident year	123,448	72,270	29,098	74,829	77,425	80,795	41,226	40,106	569,197
One year later	115,950	76,356	49,985	82,599	65,391	75,292	60,209	•	525,782
Two years later	116,568	73,494	49,325	81,855	609'99	75,296	•	•	463,147
Three years later	115,875	73,717	49,118	81,855	68,150			1	388,715
Four years later	116,510	73,785	49,018	81,811	•		•	•	321,124
Five years later	116,429	73,762	48,943					•	239,134
Six years later	116,429	74,658	1	•				1	191,087
Seven years later	116,429			•	•	•	•	1	116,429
Estimate of cumulative claim	116,429	74,658	48,943	81,811	68,150	75,296	60,209	40,106	565,602
Cumulative payments to date	101,024	74,631	48,942	81,766	67,635	74,608	26,087	26,358	531,051
Liability recognised at the reporting date	15,405	27	-	45	515	889	4,122	13,748	34,551

(e)

For the year ended 31 December 2015

32 CAPITAL MANAGEMENT

The Company's objective when managing capital is to safeguard the Company's ability to continue as a going concern so that it can continue to provide returns for shareholders and benefits for other stakeholders; and to maintain a strong capital base to support the sustained development of its business.

The Company manages its capital structure by monitoring return on net assets and makes adjustments to it in the light of changes in economic conditions.

In accordance with Circular no. 03 of 2007 of SECP, minimum paid-up capital requirement to be complied with by Insurance / Takaful companies at the 31 December 2015 and subsequent year is Rs. 300 million. At 31 December 2015 the Company's paid-up capital is in excess of the prescribed limit.

FAIR VALUE OF FINANCIAL INSTRUMENTS 33

On balance sheet financial instruments

	Held-for- trading	Available-for- sale	Held-to- maturity	Loans and receivables	Other financial liabilities	Total	Level 1	Level 2	Level 3	Total
Financial assets measured at fair value Investment at fair value through profit and loss	839,956	1	1	1	Rupees '000	000 839,956	839,956	ı	1	839,956
Financial assets not measured at fair value				115 26/		115 264	115 264			115.064
casii ailu balin deposits Loans to employees				1,488	1 1	1,488	113,204		1,488	1.488
Investments	•	1	1							
- Government securities	•	•	39,442	•	•	39,442	1	39,442	•	39,442
- Certificates of Investment (COIs)	•	•		18,961	•	18,961	•	18,961	1	18,961
- Quoted equity securities / mutual funds	•	259,569	1		•	259,569	259,569		1	259,569
Premiums due but unpaid*	1		1	514,021	1	514,021	1	ı	514,021	514,021
Amounts due from other insurers / reinsurers*	•	•	1	132,049	•	132,049	1	ı	132,049	132,049
Salvage recoveries accrued*	1	1	1	6,865	1	6,865	1	1	6,865	6,865
Accrued investment income*	1	1	1	2,590	1	2,590	1	1	2,590	2,590
Reinsurance recoveries against outstanding claims*	•	•	1	172,084	•	172,084	•	1	172,084	172,084
Sundry receivables*	1	1	1	22,500	1	22,500	1	1	22,500	22,500
Total assets of Window Takaful										
Operations - Operator's Fund*	1	•	1	50,368	•	50,368	•	•	50,368	50,368
Financial liabilities not measured at fair value										
Provision for outstanding claims (including IBNR)*	1	•	1	1	330,310	330,310	1	1	330,310	330,310
Amounts due to other insurers / reinsurers*	•	•	1	•	165,073	165,073	1	1	165,073	165,073
Accrued expenses*	•	•	1	•	20,234	20,234	•	1	20,234	20,234
Other creditors and accruals*	•	•	1	•	171,772	171,772	•	1	171,772	171,772
Deposits and other payables*	•	1	1	•	17,901	17,901	•	1	17,901	17,901
Unclaimed dividend*	•	1	1	•	808	808	1	•	808	808
Total liabilities of Window Takaful	1	1	1	1						
Operations - Operator's Fund*	ı	ı	•	ı	2,320	2,320	1	1	2,320	2,320
	839,956	259,569	39,442	1,036,190	708,419	2,883,576	1,214,789	58,403	1,610,384	2,883,576

askari general insurance co. ltd | 104

4	$\overline{\Omega}$	
P	\subseteq	
Ì	\sim	
	er	
	욛	
	8	
۵	$\tilde{\triangle}$	
5		
(<u>ر</u> ٠.	
	9	
	$\overline{\mathbb{Q}}$	
	e E	
	38	
	\asymp	
	9	
Ė		
	\succeq	

Annual Report 2015 | 105

For the year ended 31 December 2015

* The Company has not disclosed the fair value of these items because their carrying amounts are a reasonable approximation of fair value.

Fair value is an amount for which an asset could be exchanged, or a liability settled, between knowledgeable willing parties in an arm's length transaction. Consequently, differences may arise between the carrying values and the fair values estimates.

The Company measures fair values using the following fair value hierarchy that reflects the significance of the inputs used in making the measurements:

- Level 1: Fair value measurements using quoted prices (unadjusted) in active markets for identical assets or liabilities.
- Level 2: Fair value measurements using inputs other than quoted prices included within Level 1 that are observable for the asset or liability, either directly (i.e. as prices) or indirectly (i.e. derived from prices).
- Level 3: Fair value measurements using inputs for the asset or liability that are not based on observable market data (i.e. unobservable inputs).

Notes to the Financial Statements For the year ended 31 December 2015

34 SEGMENT REPORTING

Business class wise revenue and results have been disclosed in the profit and loss account prepared in accordance with the requirements of Insurance, 2000 and SEC (Insurance) Rules 2002. The following

Rupees '000

	Fire and properl damage	and property damage	Marine, aviation and transport	iviation Isport	Motor	tor	Accident and Health	nd Health	Miscellaneous	ineous	TOTAL	AL
	2015	2014	2015	2014	2015	2014	2015	2014	2015	2014	2015	2014
Corporate Segment assets - Conventional	302,526	186,809	103,221	83,944	368,991	464,892	350,876	276,189	299,074	239,077	1,424,688	1,250,911
Corporate Segment assets - Takaful OPF	428		190	1	1,823					1	2,441	•
Corporate unallocated assets - Conventional											1,366,645	1,247,039
Corporate unallocated assets - Takaful OPF											47,927	•
Consolidated total assets											2,841,701	2,497,950
Corporate Segment liabilities - Conventional	292,979	211,515	97,294	80,565	615,243	643,292	417,734	372,143	329,150	349,511	1,752,400	1,657,026
Corporate Segment liabilities - Takaful OPF	328		42		421					'	791	'
Corporate unallocated Segment liabilities - Conventional Corporate unallocated Segment liabilities - Takaful OPE	ional OPF										111,204	61,387
Consolidated total liabilities											1,865,924	1,718,413
Capital expenditure	9,532	300	4,708	358	53,487	8,654	12,942	904	8,055	539	88,725	10,754
Depreciation and amortisation - Conventional	1,788	147	883	175	21,243	20,988	2,428	442	1,511	263	27,853	22,014
Non-cash expenses other than depreciation / amortisation	rtisation -	303		361	,	3,766	'	913	1	544	1	5,888
Unallocated Capital expenditure - Takaful OPF											36	1
Inally ordered damentalists and amortization (Conventional	loco;to										11 479	900 9
Unallocated depreciation and amortization - Takaful OPF	OPF										17	0,020,0
Total Depreciation											11,490	6,326

Notes to the Financial Statements

For the year ended 31 December 2015

35 PROVIDENT FUND

Total assets

00	THOUBENTTOND		
		2015	2014
		Rupees'	000 ——
	Size of the fund - total assets	58,899	45,147
	Percentage of investment made (based on fair value)	78%	94%
	Fair value of investments	45,916	42,282

35.1 The cost of above investments amounted to Rs. 45.75 million (2014: Rs. 42.28 million).

35.2 The break-up of fair value of investments is:

	2015	2014	2015	2014
	Perc	entage	Rupees'	000
Pakistan Stock Market Funds	18%	17%	8,297	7,250
Pakistan Investment Bond	77%	83%	35,305	35,032
NIT Islamic Equity Fund	5%	0%	2,314	-
	100%	100%	45,916	42,282

The investments out of provident fund have been made in accordance with the provisions of Section 227 of the Companies Ordinance, 1984 and rules formulated for this purpose.

36	WINDOW TAKAFUL OPERATIONS	2015 Rupees '000
	Assets	Tupeco ooo
	Cash and bank deposits	7,578
	Investments	40,258
	Current assets - others	2,496
	Fixed assets	36

Total liabilities - current	2,320

50,368

Loss from Window Takaful Operations (1,952)

Details of total assets, total liabilities and segment disclosure of Window Takaful Operations are stated in the annexed financial statements.

Notes to the Financial Statements

For the year ended 31 December 2015

37 GENERAL

37.1 Number of employees

Total number of employees at the end of the year were 407 (2014: 386). Average number of employees during the year were 396 (2014: 392).

37.2 Subsequent event

The Board of Directors of the Company in the meeting held on 21 March 2016 have proposed a final dividend of Rs. 1.50 per share, bonus issue of 10% and right share issue of 30%.

37.3 Date of approval

These financial statements have been authorized for issue by the Board of Directors of the Company on 21 March 2016.

Abdul Waheed President & Chief Executive

Brig M. Ibrahim Khan (Retd) Director Lt Gen Khalid Rabbani (Retd) Chairman

Maj Gen Syed Taqi Naseer Rizvi (Retd)

Askari General Insurance Co. Ltd

Window Takaful Operations

For the period from 10 August 2015 to 31 December 2015

askari general insurance co. ltd. - Window Takaful Operations Balance Sheet As at 31 December 2015

		On a rate via Trund	2015	Anguanata
		Operator's Fund	Participants' Takaful Fund	Aggregate
	Notes		— Rupees '000 —	
Operator's Fund				
Statutory Fund		50,000	-	50,000
Accumulated loss		(1,952)	-	(1,952)
		48,048	-	48,048
Waqf/Participants' Takaful Fund				
Cede money		-	1,000	1,000
Accumulated loss		-	(279)	(279)
		-	721	721
Underwriting Provisions				550
Provision for outstanding claims (including IBNR)		-	550	550
Provision for unearned contribution		-	4,713	4,713
Unearned Retakaful rebate		-	183	183
Total underwriting provisions		-	5,446	5,446
Creditors and Accruals				
Contribution received in advance		-	36	36
Amounts due to other Takaful / Retakaful operator			2,660	2,660
Unearned Wakala fee		1,785	-	1,785
Wakala fee payable		-	2,080	2,080
Mudarib fee payable Other creditors and accruals	4	- E2E	3	3
Other creditors and accruais	4	535	248	783
		2,320	5,027	7,347
TOTAL LIABILITIES		2,320	10,473	12,793
TOTAL EQUITY AND LIABILITIES		50,368	11,194	61,562

The annexed notes 1 to 15 form an integral part of these financial statements.

Abdul Waheed President & Chief Executive Brig M. Ibrahim Khan (Retd) Director

			2015	
		Operator's Fund	Participants' Takaful Fund	Aggregate
	Notes		- Rupees '000	
Cash and Bank Deposits				
Cash and other equivalents	5	-	42	42
Current and other accounts	6	7,578	3,297	10,875
Total Cash and Bank		7,578	3,339	10,917
Investments	7	40,258	-	40,258
Current Assets - Others				
Contribution due but unpaid - net		-	2,144	2,144
Amounts due from other Takaful & Retakaful Operators		-	1,286	1,286
Deferred commission expense		323	-	323
Retakaful recoveries against outstanding claims		-	250	250
Wakala fee receivable		2,080	-	2,080
Mudarib fee receivable		3	-	3
Deferred Wakala fee		-	1,785	1,785
Prepayments		-	2,390	2,390
Sundry receivables		90	-	90
		2,496	7,855	10,351
Fixed Assets	8			
Furniture and fixtures		36	-	36
TOTAL ASSETS		50,368	11,194	61,562

Maj Gen Syed Taqi Naseer Rizvi (Retd) Director

Lt Gen Khalid Rabbani (Retd) Chairman

Profit and Loss Account / Statement of Comprehensive Income askari general insurance co. Itd. - Window Takaful Operations

PTF Revenue Account	Note	Fire and Property Damage	Marine, Aviation and Transport Rupees '000	Motor	2015 Aggregate
Net contribution revenue Wakala expense Net claims Retakaful rebate Underwriting Results		(91) (40) (250) 25 (356)	26 (23) - 12 15	336 (232) (50) -	271 (295) (300) 37 (287)
Investment income Mudarib's share					(3)
Loss for the period					(279)
OPF Revenue Account Wakala fee Management expenses Commission expense	o	40 171 (22) 189	23 (49) (14) (40)	232 (633) (18) (419)	295 (511) (54) (270)
Mudarib's share of PTF investment income Investment income General and administration expenses	10				3 1,288 (2,973)
Loss for the period					(1,952)

The annexed notes 1 to 15 form an integral part of these financial statements.

Abdul Waheed President & Chief Executive







askari general insurance co. ltd. - Window Takaful Operations Statement of Cash Flows

For the period from 10 August 2015 to 31 December 2015

Operating activities:	2015 Rupees '000
a) Takaful/underwriting activities	
Contribution received	1,903
Commission paid	(7)
Management expenses paid	(322)
Net cash flows generated from underwriting activities	1,574
b) Other Operating activities:	
Income tax paid	(90)
General and administration expenses paid	(2,831)
Net operating receipts	276
Net cash used in other operating activities	(2,645)
Total cash used in operating activities	(1,071)
Investment activities:	
Profit / return received	1,041
Payment for investments	(40,258)
Proceeds from disposal of investments	258
Fixed capital expenditure	(53)
Total cash used in investing activities	(39,012)
Financing activities:	
Contribution to the Operator's Fund	50,000
Cede money	1,000
Total cash generated from financing activities	51,000
Net cash generated from all activities	10,917
Cash at beginning of the period	-
Cash at end of the period	10,917

The annexed notes 1 to 15 form an integral part of these financial statements.

Abdul Waheed President & Chief Executive Brig M. Ibrahim Khan (Retd) Director

Maj Gen Syed Taqi Naseer Rizvi (Retd) Director

Lt Gen Khalid Rabbani (Retd) Chairman

askari general insurance co. ltd. - Window Takaful Operations Statement of Cash Flows

For the period from 10 August 2015 to 31 December 2015

Reconciliation to Profit and Loss Account:	2015 Rupees '000
Operating cash flows	(1,071)
Depreciation expense	(17)
Increase in assets other than cash	10,351
Increase in liabilities other than running finance	(12,793)
Unrealized gain on investments held for trading	219
Investment income	1,080
Loss for the period	(2,231)
Attributed to	
Operator's Fund	(1,952)
Participants' Takaful Fund	(279)
	(2,231)

Definition of cash:

Cash comprises of cash in hand, bank balances, stamps in hand and short term placements with banks which are readily convertible to cash and which are used in the cash management function on a day-to-day basis.

Cash for the purpose of the statement of cash flows consists of:

Cash and other equivalents	42
Current and other accounts	10,875
	10,917

The annexed notes 1 to 15 form an integral part of these financial statements.

Abdul Waheed

President & Chief Executive

Brig M. Ibrahim Khan (Retd) Director

Lt Gen Khalid Rabbani (Retd) Chairman

Maj Gen Syed Taqi Naseer Rizvi (Retd) Director

askari general insurance co. ltd. - Window Takaful Operations Statement of Changes in Fund

For the period from 10 August 2015 to 31 December 2015

	Operator's Fund				
	Statutory Fund	Accumulated Loss	Total		
Total comprehensive loss for the period		—Rupees '000 ——			
Total comprehensive loss for the period					
Loss for the period	-	(1,952)	(1,952)		
Transaction with operators					
Contribution made during the period	50,000	-	50,000		
Balance as at 31 December 2015	50,000	(1,952)	48,048		

	Pa	rticipants' Takaful Fund	
	Cede Money	Accumulated Loss — Rupees '000 ———	Total
Total comprehensive loss for the period Loss for the period	-	(279)	(279)
Transaction with participants Cede money received	1,000	-	1,000
Balance as at 31 December 2015	1,000	(279)	721

The annexed notes 1 to 15 form an integral part of these financial statements.

Abdul Waheed President & Chief Executive

Brig M. Ibrahim Khan (Retd) Director Lt Gen Khalid Rabbani (Retd) Chairman

Maj Gen Syed Taqi Naseer Rizvi (Retd) Director

askari general insurance co. Itd. - Window Takaful Operations Statement of Contributions

For the period from 10 August 2015 to 31 December 2015

Business Underwritten inside Pakistan										
	Contribution	Unearned Contri	Unearned Contribution reserve	Contribution	Retakaful	Prepaid retakaful	stakaful	Retakaful	2015	
	written	Opening	Closing	earned	ceded	Contribution ceded	n ceded	exbense	Net contribution	
						Opening	Closing		revenue	
					Rupees' 000 —					
Class of Business										
Direct and facultative										
Fire and property damage	996	ı	851	115	1,607		1,401	206	(91)	
Marine, aviation and transport	225	ı	152	73	135	ı	88	47	26	
Motor	4,283		3,710	573	1,138		901	237	336	
Grand total	5,474	,	4,713	761	2,880		2,390	490	271	

The annexed notes 1 to 15 form an integral part of these financial statements.

M. Cry

Brig M. Ibrahim Khan (Retd)
Director

eeer

Maj Gen Syed Taqi Naseer Rizvi (Retd) Director

Lt Gen Khalid Rabbani (Retd) Chairman

> Abdul Waheed President & Chief Executive

askari general insurance co. Itd. - Window Takaful Operations Statement of Claims

For the period from 10 August 2015 to 31 December 2015

Business Underwritten inside Pakistan									
	Claims	Outstanding claims	ıg claims	Claims	Retakaful	Retakaful and other	ind other	Retakaful	2015
	paid	Opening	Closing	exbense	and other	recoveries in respect of	respect of	and other	Net claims
					recoveries	outstanding claims	g claims	recoveries	expense
					received	Opening	Closing	revenue	
Class of Business									
					- Rupees '000				
Direct and facultative									
Fire and property damage	1		200	200	1	•	250	250	250
Marine, aviation and transport	•	ı	1	1	ı	1	ı	1	1
Motor	•	1	20	20	•	•	•	•	20
Grand total	1		250	550	1		250	250	300

The annexed notes 1 to 15 form an integral part of these financial statements.

Brig M. Ibrahim Khan (Retd) Director

Abdul Waheed President & Chief Executive

Maj Gen Syed Taqi Naseer Rizvi (Retd) Director



askari general insurance co. Itd. - Window Takaful Operations Statement of Expenses - PTF

For the period from 10 August 2015 to 31 December 2015

Business Underwritten inside Pakistan

	Gross	Deferred Wakala fee	/akala fee	Net	PTF	Retakaful	Unearned reta	Unearned retakaful rebate	Rebate	Net PTF
	Wakala fee	Opening	Closing	expense	Direct	Rebate	Opening	Closing	from	expense
					expenses	Income			retakaful	2015
									operators	
						Rupees '000				
Class of Business										
Direct and facultative										
Fire and property damage	295	1	255	40	1	186	1	161	25	15
Marine, aviation and transport	69	ı	46	23	1	34	1	22	12	11
Motor	1,716	1	1,484	232	ı	1	ı	1	1	232
Grand total	2,080	1	1,785	295	1	220	1	183	37	258

The annexed notes 1 to 15 form an integral part of these financial statements.

Mr Chan (Retd)
Director

Maj Gen Syed Taqi Naseer Rizvi (Retd) Director



Lt Gen Khalid Rabbani (Retd) Chairman

Abdul Waheed President & Chief Executive

askari general insurance co. Itd. - Window Takaful Operations Statement of Expenses - 0PF

For the period from 10 August 2015 to 31 December 2015

Business Underwritten inside Pakistan

	Commission	Deferred commission	commission	Net commission	Other	Net OPF
	Paid or payable	Opening	Closing	expense	management	expenses
					expenses	2015
			Bupee Rupee	Rupees '000		
Class of Business						
Direct and facultative						
Fire and property damage	163		141	22	(171)	(149)
Marine, aviation and transport	39	•	25	14	49	63
Motor	175		157	18	633	651
Grand total	377		323	54	511	565

The annexed notes 1 to 15 form an integral part of these financial statements.

12 / S

Brig M. Ibrahim Khan (Retd) Director

Maj Gen Syed Taqi Naseer Rizvi (Retd) Director

Lt Gen Khalid Rabbani (Retd) Chairman

askari general insurance co. ltd. - Window Takaful Operations Statement of Investment Income For the period from 10 August 2015 to 31 December 2015

Income from non-trading investments	2015 Rupees '000
Participants' Takaful Fund (PTF)	
Profit on Bank deposits	11
	11
Mudarib's fee	(3)
Net investment income	8
Operator's Fund	
Profit on bank deposits	1,030
Income from trading investments Gain on trading	39
Unrealized profit on re-measurement of investments held for trading	219
	1,288

The annexed notes 1 to 15 form an integral part of these financial statements.

Abdul Waheed President & Chief Executive

Maj Gen Syed Taqi Naseer Rizvi (Retd)

Lt Gen Khalid Rabbani (Retd) Chairman

For the period from 10 August 2015 to 31 December 2015

1 Status and nature of business

askari general insurance company limited ("the Operator") has been allowed to undertake Window Takaful Operations (WTO) on 10 August 2015 by Securities and Exchange Commission of Pakistan under SECP Takaful Rules 2012 to carry on General Window Takaful Operations in Pakistan.

For the purpose of carrying on the takaful business, the Operator has formed a Waqf/ Participants' Takaful Fund (PTF) under the Waqf deed. The Waqf deed governs the relationship of Operator and participants for management of takaful operations.

2 Basis of preparation

These financial statements have been prepared in line with the format issued by SECP through SEC (Insurance) Rules, 2002, and SECP circular no 25 of 2015 dated 9 July 2015.

These financial statements reflect the financial position and results of operations of both the Operator's Fund (OPF) and Participants' Takaful Fund (PTF) in a manner that the assets, liabilities, income and expenses of the Operator and PTF remain separately identifiable. These are the first set of financial statements of the askari general insurance co. ltd. - Window Takaful Operations.

2.1 Statement of compliance

These financial statements of the WTO for the period from 10 August 2015 to 31 December 2015 have been prepared in accordance with the requirements of accounting standards as applicable in Pakistan. Approved accounting standards which comprise of such International Financial Reporting Standards (IFRS) issued by the International Accounting Standards Board as are notified under the Companies Ordinance, 1984, provisions of and directives issued under the Companies Ordinance, 1984, the Insurance Ordinance, 2000 and SEC (Insurance) Rules, 2002 and SECP Takaful Rules, 2012. In case where requirements differ, the provisions and directives of the Companies Ordinance, 1984, Insurance Ordinance, 2000, the SEC (Insurance) Rules, 2002 and SECP Takaful Rules, 2012 shall prevail.

The Securities and Exchange Commission of Pakistan (SECP) has allowed the insurance companies to defer the application of International Accounting Standard - 39 (IAS-39) "Financial Instruments: Recognition and Measurement" in respect of valuation of 'available-for-sale investments'. Accordingly, the requirements of IAS-39, to the extent allowed by SECP as aforesaid, have not been considered in the preparation of these financial statements.

2.2 Basis of measurement

This financial information has been prepared under the historical cost basis.

2.3 Functional and presentation currency

These financial statements are presented in Pak Rupees which is the Operator's functional and presentation currency. All financial information presented in Pak Rupees has been rounded to the nearest thousand.

2.4 Significant Accounting estimates and judgments

The preparation of financial statements in conformity with approved accounting standards requires management to make

For the period from 10 August 2015 to 31 December 2015

judgments, estimates and assumptions that affect the application of policies and reported amounts of assets and liabilities, income and expenses.

The judgments, estimates and assumptions are based on historical experience, current trends and various other factors that are believed to be reasonable under the circumstances, the results of which form the basis of making the estimates about carrying values of assets and liabilities that are not readily apparent from other sources.

Actual results may differ from these estimates. The estimates and underlying assumptions are reviewed on an ongoing basis. Revisions to accounting estimates are recognised in the period in which the estimate is revised if the revision affects only that period or in the future periods if the revision affects both current and future periods.

In particular, the matters involving a higher degree of judgment or complexity, or areas where assumptions and estimates are significant to the financial statements are:

		Note	
-	Provision for unearned contribution	3.3	
-	Contribution deficiency reserve	3.4	
-	Provision for outstanding claims (including IBNR)	3.6	
-	Useful lives of fixed assets	8	

3 Summary of significant accounting policies

3.1 Takaful contracts

Takaful contracts are those contracts where the Participants' Takaful Fund (PTF) has accepted significant Takaful risk from another party (the participants) by agreeing to compensate the participants if a specified uncertain future event adversely affects the policyholders.

Once a contract has been classified as a Takaful contract, it remains a Takaful contract for the remainder of its lifetime, even if the Takaful risk reduces significantly during this period, unless all rights and obligations are extinguished or expired.

The Operator underwrites non-life takaful contracts that can be categorised into Fire and Property Damage, Marine, Aviation and Transport, Motor, Health and Accident and Miscellaneous contracts. Contracts may be concluded for a fixed term of one year, for less than one year and in some cases for more than one year. However, most of the contracts are for twelve months duration. Takaful contracts entered into by the Operator under which the contract holder is another Takaful Operator (inwards retakaful) of a facultative nature are included within the individual category of takaful contracts, other than those which fall under Treaty. The takaful risk involved in these contracts is similar to the contracts undertaken by the Operator as takaful operator.

Fire and Property damage takaful contracts mainly compensate the customers for damage suffered to their property. Customers who undertake commercial activities on their premises could also receive compensation for the loss of earnings caused by the inability to use the covered properties in their business activities (business interruption cover).

Marine, Aviation and Transport class of business provides coverage against loss and damage to goods in transit by any means of conveyance, physical loss or damage to aircraft, ships, and liabilities to third parties and passengers arising from their use.

Motor takaful covers physical loss or damage to the vehicle and liabilities to third parties as provided under the requirements of the Motor Vehicle Ordinance, 1965.

For the period from 10 August 2015 to 31 December 2015

All other takaful contracts like cash in hand, cash in transit, personal accident, infidelity, public liabilities, crop, livestock, travel, bankers and other financial institutions packages, product liabilities, professional indemnity, workers compensation etc. are included under Miscellaneous takaful cover.

3.2 Contribution

For all the takaful contracts, Contributions including administrative surcharge received/ receivable under a takaful policy are recognized as written at the time of issuance of policy. Where Contribution for a policy are payable in installments, full Contribution for the duration of the policy is recognised as written at the inception of the policy and related assets set up for Contribution receivable at a later date. Contributions are stated gross of commission payable to intermediaries and exclusive of taxes and duties levied on Contributions.

3.3 Provision for unearned Contribution

The unearned Contribution reserve is the unexpired portion of the Contribution including administrative surcharge which relates to business in force at the balance sheet date. Unearned Contribution have been calculated by applying 1/24th method as specified in the SEC (Insurance) Rules, 2002.

3.4 Contribution deficiency reserve (liability adequacy test)

At each balance sheet date, liability adequacy tests are performed separately for each class of business to ensure the adequacy of the unearned contribution liability for that class. It is performed by comparing the expected future liability, after retakaful, from claims and other expenses, including retakaful expense, commissions and other underwriting expenses, expected to be incurred after balance sheet date in respect of policies in force at balance sheet date with the carrying amount of unearned contribution liability. Any deficiency is recognised by establishing a provision (contribution deficiency reserve) to meet the deficit.

No provision has been made as the unearned contribution reserve for each class of business as at the balance sheet date is adequate to meet the expected future liability, after retakaful, from claims and other expenses, including retakaful expenses, commissions and other underwriting expenses, expected to be incurred after balance sheet date in respect of takaful contracts in force at balance sheet date.

The expected ultimate net claim ratios for the unexpired periods of policies in force at balance sheet date for each class of business is as follows:

Fire and property damage	36%
Marine, aviation and transport	45%
Motor	50%

3.5 Claims

Claims are charged to PTF as incurred based on estimated liability for compensation owed under the takaful contracts. It includes claims handling costs that are directly related to the processing and settlement of claims, a reduction for the value of salvage and other recoveries and any adjustments to claims outstanding from previous years.

For the period from 10 August 2015 to 31 December 2015

3.6 Provision for outstanding claims (including IBNR)

A liability for outstanding claims is recognized in respect of all claims incurred up to the balance sheet date which is measured at the undiscounted value of expected future payments. Provision for outstanding claims include amounts in relation to claims reported but not settled, claims incurred but not reported (IBNR) and expected claims settlement costs. Retakaful recoveries against outstanding claims are recognised as an asset and measured at the amount expected to be received.

3.7 Retakaful contracts

Retakaful Contribution is recognised as an expense at the time the retakaful is ceded. Rebate from retakaful is recognised in accordance with the policy of recognising contribution revenue.

Retakaful assets represent balances due from retakaful operators and retakaful recoveries against outstanding claims. Retakaful liabilities represent balances due to retakaful operators and are primarily retakaful contribution payable for retakaful contracts and are recognised at the same time when retakaful Contribution are recognised as an expense.

3.8 Commission

3.8.1 Commission expense

Commission expense incurred in obtaining and recording policies is deferred and recognised as an expense in accordance with pattern of recognition of contribution revenue by applying 1/24th method.

3.8.2 Rebate from retakaful operators

Rebate from retakaful operators is deferred and recognised as revenue in accordance with the pattern of recognition of retakaful contribution to which it relates.

3.9 Wakala fees

The Operator manages the general takaful operations for the participants and charges 30% for Fire and Property damage, 30% for Marine, Aviation and Transport, 40% for Motor, 20% for Accident and Health, 35% for miscellaneous, of gross contribution written as wakala fee against the services.

Wakala fee is recognised on the same basis on which the related revenue is recognised. Unexpired portion of Wakala fee is recognised as an asset of OPF and a liability of PTF.

3.10 Revenue recognition

3.10.1 Participants' Takaful Fund (PTF)

3.10.1.1 Contribution

The revenue recognition policy for Contribution is given under note 3.1

3.10.1.2 Rebate from retakaful operators

The revenue recognition policy for rebate from retakaful operators is given under note 3.7 askari general insurance co. ltd | 126

For the period from 10 August 2015 to 31 December 2015

3.10.2 Operator's Fund (OPF)

The revenue recognition policy for wakala fee is given under note 3.8

3.10.3 PTF/OPF

Investment Income

Return on investments, profit on profit and loss sharing accounts and bank deposits are recognised on accrual basis.

3.11 Provisions

Provisions are recognised when the Operator has a legal or constructive obligation as a result of a past event and it is probable that outflow of resources embodying economic benefits will be required to settle the obligation and a reliable estimate can be made of the amount of obligation. However, the provision are reviewed at balance sheet date and adjusted to reflect current best estimates.

3.12 Fixed assets

Tangible

These are stated at cost less accumulated depreciation and impairment losses, if any, except for capital work in progress which is stated at cost less impairment losses, if any. Depreciation is charged on depreciable amount over the estimated useful life.

Depreciation is charged on monthly basis where full depreciation is charged in the month of addition and no depreciation is charged in the month of disposal.

Subsequent costs are included in the asset's carrying amount or recognised separate asset, as appropriate, only when it is probable that future economic benefits associated with the items will flow to the Operator and the cost of the item can be measured reliably. All other repair and maintenance costs are charged to the profit and loss account in the year in which they are incurred. The gain or loss on disposal or retirement of an asset represented by the difference between the sale proceeds and the carrying amount of the asset is recognised as an income or expense.

3.13 Financial instruments

3.13.1 Non-derivative financial assets

These are initially recognised on the date that they are originated i.e. on the trade date, which is the date that the WTO becomes a party to the contractual provisions of the instrument. Investments are recognised on settlement date.

A financial asset is derecognised when the contractual rights to the cash flows from the asset expire, or when the WTO transfers the rights to receive the contractual cash flows in a transaction in which substantially all the risks and rewards of ownership of the financial asset are transferred. Any interest in such transferred financial assets that is created or retained by the WTO is recognised as a separate asset or liability.

For the period from 10 August 2015 to 31 December 2015

Non-derivative financial assets are classified into the following categories: held to maturity, financial assets at fair value through profit or loss, available for sale investments and loans and receivables.

b) Investments at fair value through profit and loss - Held for trading

These financial assets are acquired principally for the purpose of generating profit from short-term fluctuation in prices or are part of a portfolio for which there is a recent actual pattern of short-term profit taking. Subsequent to initial recognition these are measured at fair value by reference to quoted market prices with the resulting gain or loss is included in net profit or loss for the year in which it arises.

c) Available for sale

Available for sale investments are those non-derivative investments that are designated as available for sale or are not classified in any other category. These are primarily those investments that are intended to be held for an undefined period of time or may be sold in response to the need for liquidity are classified as available for sale. Subsequent to initial recognition at cost, quoted investments are stated at lower of cost or market value (market value being taken as lower if the fall is other than temporary) in accordance with the requirements of S.R.O 938 issued by the Securities and Exchange Commission of Pakistan on 12 December 2002. Had WTO adopted IAS 39 "Financial Instruments: Recognition and Measurement" the investments available for sale as of 31 December 2015 would have been higher by Rs. 31,000 with the corresponding increase in operator's fund by the same amount. WTO's available for sale investments represent investment in mutual funds. Investment in the units of these funds is valued at their respective redemption/ repurchase price.

d) Loans and receivables

Loans and receivables comprise cash and bank deposits, contribution due but unpaid, amounts due from other Takaful & Retakaful operators, Wakala fee receivable, Mudarib fee receivable and sundry receivables.

Cash and cash equivalents

Cash and cash equivalents comprise cash and bank balances, stamps in hand and call deposits with maturities of three months or less from the acquisition date that are subject to an insignificant risk of changes in their fair value, and are used by the Operator in the management of its short-term commitments.

All other loans and receivables

These are stated initially at the fair value, subsequent to initial recognition these are stated at their fair value as reduced by appropriate provision for impairment. Known impaired receivables are written off, while receivables considered doubtful of recovery are fully provided for.

The allowance for doubtful accounts is based on WTO's assessment of the collectability of counterparty accounts. WTO regularly reviews its debts and receivables that remain outstanding past their applicable payment terms and establishes allowance and potential write-offs by considering factors such as historical experience, credit quality, age of the accounts receivable balances, and current economic conditions that may affect a customer's ability to pay.

3.13.2 Non-derivative financial liabilities

These are initially recognised on the date that they are originated or the date that WTO becomes a party to the contractual

For the period from 10 August 2015 to 31 December 2015

provisions of the instrument. WTO derecognises a financial liability when its contractual obligations are discharged, canceled or expired.

These financial liabilities are recognised initially at fair value less any directly attributable transaction costs. Subsequent to initial recognition, these financial liabilities are measured at amortised cost using the effective interest method. Non derivative financial liabilities comprise amounts due from other takaful/re takaful Mudarib fee payable and other creditors and accruals.

3.13.3 Offsetting of financial assets and financial liabilities

Financial assets and liabilities are offset and the net amount presented in the balance sheet when, and only when, WTO has a legal right to offset the amounts and intends either to settle them on a net basis or to realise the asset and settle the liability simultaneously.

3.14 Management Expenses

Management expenses have been allocated to various revenue accounts on equitable basis.

3.15 Cash and cash equivalents

For the purpose of cash flow statement, cash and cash equivalents include cash at bank in current and saving accounts, cash and stamps in hand and bank deposits.

3.16 Foreign currencies

Revenue transactions in foreign currencies are recorded at the rates prevailing on the date of the transactions.

3.17 Impairment

The carrying amount of the Operator's assets are reviewed at each balance sheet date to determine whether there is any indication of impairment loss. If any such indication exists, recoverable amount is estimated in order to determine the extent of impairment loss, if any. An impairment loss is recognised whenever the carrying amount of an asset exceeds its recoverable amount. Provisions for impairment are reviewed at each balance sheet date and adjusted to reflect the current best estimates.

3.18 Operating segments

An operating segment is a component of the Operator that engages in business activities from which it may earn revenues and incur expenses. The Operator presents segment reporting of operating results using the classes of business as specified under the Insurance Ordinance, 2000, Takaful Rules 2012 and the SEC (Insurance) Rules, 2002 as the primary reporting format.

The Operator has five primary business segments for reporting purposes namely, fire and property, marine, motor, health and accident and miscellaneous. The nature and business activities of these segments are disclosed in note no. 3.1.

Assets, liabilities and capital expenditures that are directly attributable to segments have been assigned to them while the carrying amount of certain assets used jointly by two or more segments have been allocated to segments on a reasonable

For the period from 10 August 2015 to 31 December 2015

basis. Those assets and liabilities which cannot be allocated to a particular segment on a reasonable basis are reported as unallocated corporate assets and liabilities.

3.19 New accounting standards and IFRIC interpretations that are not yet effective

The following standards, amendments and interpretations of approved accounting standards will be effective for accounting periods beginning on or after 01 January 2016:

- Amendments to IAS 38 Intangible Assets and IAS 16 Property, Plant and Equipment (effective for annual periods beginning on or after 1 January 2016) introduce severe restrictions on the use of revenue-based amortization for intangible assets and explicitly state that revenue-based methods of depreciation cannot be used for property, plant and equipment. The rebuttable presumption that the use of revenue-based amortization methods for intangible assets is inappropriate can be overcome only when revenue and the consumption of the economic benefits of the intangible asset are 'highly correlated', or when the intangible asset is expressed as a measure of revenue. The amendments are not likely to have an impact on WTO's financial statements.
- Investment Entities: Applying the Consolidation Exception (Amendments to IFRS 10 Consolidated Financial Statements and IAS 28 Investments in Associates and Joint Ventures) [effective for annual periods beginning on or after 1 January 2016) clarifies (a) which subsidiaries of an investment entity are consolidated; (b) exemption to present consolidated financial statements is available to a parent entity that is a subsidiary of an investment entity; and (c) how an entity that is not an investment entity should apply the equity method of accounting for its investment in an associate or joint venture that is an investment entity. The amendments are not likely to have an impact on WTO's financial statements.
- Accounting for Acquisitions of Interests in Joint Operations Amendments to IFRS 11 'Joint Arrangements' (effective for annual periods beginning on or after 1 January 2016) clarify the accounting for the acquisition of an interest in a joint operation where the activities of the operation constitute a business. They require an investor to apply the principles of business combination accounting when it acquires an interest in a joint operation that constitutes a business. The amendments are not likely to have an impact on WTO's financial statements.
- Amendment to IAS 27 'Separate Financial Statements' (effective for annual periods beginning on or after 1 January 2016) allows entities to use the equity method to account for investments in subsidiaries, joint ventures and associates in their separate financial statements. The amendment is not likely to have an impact on WTO's financial statements.
- Agriculture: Bearer Plants [Amendment to IAS 16 and IAS 41] (effective for annual periods beginning on or after 1 January 2016). Bearer plants are now in the scope of IAS 16 Property, Plant and Equipment for measurement and disclosure purposes. Therefore, an Operator can elect to measure bearer plants at cost. However, the produce growing on bearer plants will continue to be measured at fair value less costs to sell under IAS 41 Agriculture. A bearer plant is a plant that: is used in the supply of agricultural produce; is expected to bear produce for more than one period; and has a remote likelihood of being sold as agricultural produce. Before maturity, bearer plants are accounted for in the same way as self-constructed items of property, plant and equipment during construction. The amendments are not likely to have an impact on WTO's financial statements.
- Annual Improvements 2012-2014 cycles (amendments are effective for annual periods beginning on or after 1 January 2016). The new cycle of improvements contain amendments to the following standards:

For the period from 10 August 2015 to 31 December 2015

- IFRS 5 Non-current Assets Held for Sale and Discontinued Operations. IFRS 5 is amended to clarify that if an entity changes the method of disposal of an asset (or disposal group) i.e. reclassifies an asset from held for distribution to owners to held for sale or vice versa without any time lag, then such change in classification is considered as continuation of the original plan of disposal and if an entity determines that an asset (or disposal group) no longer meets the criteria to be classified as held for distribution, then it ceases held for distribution accounting in the same way as it would cease held for sale accounting.
- IFRS 7 'Financial Instruments- Disclosures'. IFRS 7 is amended to clarify when servicing arrangements on continuing involvement in transferred financial assets in cases when they are derecognized in their entirety are in the scope of its disclosure requirements. IFRS 7 is also amended to clarify that additional disclosures required by 'Disclosures: Offsetting Financial Assets and Financial Liabilities (Amendments to IFRS7)' are not specifically required for inclusion in condensed interim financial statements for all interim periods.
- IAS 19 'Employee Benefits'. IAS 19 is amended to clarify that high quality corporate bonds or government bonds used in determining the discount rate should be issued in the same currency in which the benefits are to be paid.
- IAS 34 'Interim Financial Reporting'. IAS 34 is amended to clarify that certain disclosures, if they are not included in the notes to interim financial statements and disclosed elsewhere should be cross referred.
- Securities and Exchange Commission of Pakistan through its circular No 9 of 2016 dated 09 March 2016 has issued Guidelines for Estimation of Incurred but not Reported (IBNR) Claims Reserve, 2016 ("The Guidelines") for non-life insurance companies. These Guidelines prescribe method for estimating IBNR reserve and are effective from 01 July 2016. The management is currently assessing the impact of these Guidelines on the WTO's financial statements.

The above amendments are not likely to have an impact on WTO's financial statements.

4	Other creditors and accruals - PTF	2015 Rupees '000
	Federal takaful fee payable	54
	Fedral excise duty payable	194
		248

askari general insurance co. ltd. - Window Takaful Operations Notes to the Financial Statements For the period from 10 August 2015 to 31 December 2015

5	Cash	and	other	equivalents
J	Gasii	anu	Oute	cyuivaiciiis

				2015	
		Note	Operator's Fund	Participants' Takaful Fund — Rupees '000—	Carrying/Market value
	Stamps in hand		-	42	42
			-	42	42
6	Current and other accounts				
	Saving account	6.1	7,578	3,297	10,875

6.1 The rate of profit on profit and loss sharing accounts from various banks ranges from 2.60% to 2.87% per annum depending on the size of average deposits

7 Investments

		2015	
N	Operator's Fund	Participants' Takaful Fund Rupees '000—	Carrying/Market value
		. Imposo occ	
Investment at fair value through profit and			
loss - Held for trading	32,758	-	32,758
Available for sale	7,500	-	7,500
	40,258	-	40,258

7.1 Fair value through profit and loss - held for trading Investments

					2015	
Num	ber of Fa	ace value	Investee Name	Operator's	Participants'	Carrying/Market
units	2015	per unit		Fund	Takaful Fund	value
		Rupees	_		Rupees '000	
7	'3,521	100	Alfalah GHP Islamic income Fund	7,537	-	7,537
4	6,045	100	JS Islamic Government Securities Fund	7,562	-	7,562
4	4,243	100	Al-Ameen Islamic Aggressive Income Fur	nd 7,559	-	7,559
1,02	25,546	10	NAFA Islamic Aggressive Income Fund	10,100	-	10,100
				32,758	-	32,758

7.2 Available for sale investments

				2015	
Number of units 2015	Face value per unit Rupees	Investee Name	Operator's Fund	Participants' Takaful Fund Rupees '000	Carrying/Market value)
39,096	50	Alfalah GHP Islamic Stock Fund	2,500	-	2,500
26,438	100	JS Islamic Fund	2,500	-	2,500
21,369	100	Al-Ameen Shariah Stock Fund	2,500	-	2,500
		Carrying value	7,500	-	7,500
		Market value	7,531	-	7,531

askari general insurance co. ltd. - Window Takaful Operations Notes to the Financial Statements For the period from 10 August 2015 to 31 December 2015

8	Fixed assets - tangible	Note	2015
	Cost		Furniture and fixtures Rupees '000
	As at 10 August 2015		-
	Additions during the period Disposals		53 -
			53
	Depreciation and amortisation		
	Charge for the period		17
	Depreciation on disposals		_
			17
	Carrying value as at: - 31 December 2015		36
	Useful life (years)		10
9	Management Expenses - OPF		
	Salaries and other benefits	9.1	511
			511
9.1	These include Rs.20.02 thousand being contribution for employees' provident fur	nd.	
10	General and administration expenses		
	Salaries and other benefits	10.1	1,801
	Communication		31
	Printing and stationery		120
	Depreciation Park Charges		17
	Bank Charges		1 000
	Cede money		1,000
			2,973

These include Rs.41.32 thousand being contribution for employees' provident fund. 10.1

For the period from 10 August 2015 to 31 December 2015

11 Management of takaful and financial risk

The principal risk that is faced under takaful contracts is the possibility that the covered event occurs, the uncertainty of the amount of the resulting claims i.e. the frequency and severity of claims and that the actual claims payments exceed the carrying amount of the takaful liabilities. By the very nature of the takaful contract, this risk is random and therefore unpredictable. The objective of the Operator is to ensure that sufficient reserves are available to cover these liabilities.

The Operator manages these risks through its underwriting strategy, adequate retakaful arrangements and proactive claims handling. The underwriting strategy aims to minimise takaful risks with a balanced mix and spread of business classes and by observing underwriting guidelines and limits. The Operator underwrites mainly fire and property damage, motor, marine cargo and transportation and other miscellaneous business. These classes of takaful are generally regarded as short term takaful contracts where claims are normally intimated and settled within a short time span, usually one year. This helps to mitigate takaful risk.

Underwriting limits are in place to enforce appropriate risk selection criteria. For example, the Operator has the right not to renew individual policies, it can impose deductibles and it has the right to reject the payment of a fraudulent claim. For large risks, particularly in property segment of business, risk inspections are carried out before accepting the risks. Similarly, in case of large risks, annual renewals are also preceded by on-site surveys. Where needed, risk mitigation measures are identified and communicated to the clients to improve the risk to an acceptable level.

Retakaful arrangements in place include treaty and facultative arrangements, on proportional and non-proportional basis and also include catastrophe cover. The effect of such retakaful arrangements is that the PTF may not suffer ultimate net takaful losses beyond the PTF's risk appetite in any one year.

The Operator's arrangement of retakaful is diversified such that it is neither dependent on a single retakaful operator nor the operations of the Operator are substantially dependent upon any single retakaful contract. The Operator obtains retakaful cover only from companies with sound financial health.

11.1 Frequency and severity of claims

The frequency and severity of claims can be affected by several factors like political violence, environmental and economical, atmospheric disturbances, natural disasters, concentration of risks, civil riots etc. The Operator manages these risk through the measures described above. The Operator has limited its exposure to catastrophic and riot events by use of retakaful arrangements.

The Operator also monitors concentration of risk by evaluating multiple risks covered in the same geographical location. For fire and property risk a particular building and neighboring buildings, which could be affected by a single claim incident, are considered as a single location. For earthquake risk, a complete city is classified as a single location. Similarly, for marine risk, multiple risks covered in a single vessel voyage are considered as a single risk while assessing concentration of risk. The Operator evaluates the concentration of exposures to individual and cumulative takaful risks and establishes its retakaful policy to reduce such exposures to levels acceptable to the Operator.

The Operator's class wise major gross risk exposure is as follows:

Class of business	2015 Rupees'000
Fire and property damage	333,500
Marine, aviation and transport	42,075
Motor	120,000

Since the Operator operates in Pakistan only, hence, all the takaful risks relate to policies written in Pakistan.

For the period from 10 August 2015 to 31 December 2015

11.2 Sources of uncertainty in estimation of future claim payments

The key source of estimation uncertainty at the balance sheet date relates to valuation of outstanding claims, whether reported or not, and includes expected claims settlement costs. Considerable judgment by management is required in the estimation of amounts due to policyholders arising from claims made under takaful contracts. Such estimates are necessarily based on assumptions about several factors involving varying and possibly significant degrees of judgment and uncertainty and actual results may differ from management's estimates resulting in future changes in estimated liabilities. Qualitative judgments are used to assess the extent to which past trends may not apply in the future, for example one-off occurrence, changes in market factors such as public attitude to claiming and economic conditions. Judgment is further used to assess the extent to which external factors such as judicial decisions and government legislation affect the estimates.

In particular, estimates have to be made both for the expected ultimate cost of claims reported at the balance sheet date and for the expected ultimate cost of claims incurred but not reported (IBNR) at the balance sheet date. The details of estimation of outstanding claims (including IBNR) are given under note 3.6.

11.3 Sensitivity analysis

The Operator believes that the claim liabilities under takaful contracts outstanding at the period end are adequate. However, these amounts are not certain and actual payments may differ from the claims liabilities provided in the financial statements. The impact on the PTF surplus of the changes in the claim liabilities net of retakaful is analysed below. The sensitivity to changes in claim liabilities net of retakaful is determined separately for each class of business while keeping all other assumptions constant.

		2015
	PTF	Participants'
	Revenue	Takaful Fund
10% increase in loss	—— R	upees '000
Fire and property damage	(25)	(17)
Marine aviation and transport	· ,	-
Motor	(5)	(3)
	(30)	(20)

A 10% decrease would have had equal but opposite effect on the profit and loss account and shareholders' equity.

11.4 Financial risk

The Operator's activities expose it to a variety of financial risks: credit risk, liquidity risk and market risk (comprising of currency risk, profit rate risk and other price risk). The Operator's overall risk management policy focuses on the unpredictability of financial markets and seeks to minimise potential adverse effects on the Operator's financial performance.

The Board of Directors has overall responsibility for establishment and over sight of the Operator's risk management framework. There are Board Committees and Management Committees for developing and monitoring the risk management policies.

For the period from 10 August 2015 to 31 December 2015

11.5 Credit risk

Credit risk is the risk, which arises with the possibility that one party to a financial instrument will fail to discharge its obligation and cause the other party to incur a financial loss. The management monitors exposure to credit risk through regular review of credit exposure, undertaking transactions with a large number of counter parties in various industries and by continually assessing the credit worthiness of counter parties.

Concentration of credit risk arises when a number of counterparties have a similar type of business activities. As a result, any change in economic, political or other conditions would affect their ability to meet contractual obligations in similar manner. Due to the nature of financial assets, the Operator believes it is not exposed to any major concentration of credit risk.

The carrying amounts of the following financial assets represent the Operator's maximum exposure to credit risk:

		2015	
	Operator's	Participants'	Aggregate
	Fund	Takaful Fund	
		— Rupees '000 -	
Bank deposits	7,578	3,297	10,875
Investments	40,258	-	40,258
Contribution due but unpaid	-	2,144	2,144
Amount due from other Takaful & Retakaful Operators	-	1,286	1,286
Retakaful recoveries against outstanding claims	-	250	250
Wakala fees receivable	2,080	-	2,080
Mudarib fees receivable	3	-	3
Sundry receivables	90	-	90
	50,009	6,977	56,986

The credit quality of Operator's bank balances and deposits can be assessed with reference to external credit ratings as follows:

Financial institution	Ra	iting	Rating agency	20	15
	Short term	Long term		Operator's	Participants'
				Fund	Takaful Fund
				Rupe	es '000
Askari Islamic Bank	A-1+	AA	JCR-VIS	7,578	-
Meezan Bank	A-1+	AA	JCR-VIS	-	3,297
				7,578	3,297

The management monitors exposure to credit risk in contribution receivable from customers through regular review of credit exposure and prudent estimates of provisions for doubtful receivables.

The credit quality of amount due from other takaful & retakaful operators and retakaful recoveries against outstanding claims can be assessed with reference to external credit ratings as follows:

	Amount due from other Takaful & Retakaful Operators	Retakaful recoveries against Outstanding claims	
		— Rupees '000 —	
A or above	-	225	225
Others	1,286	25	1,311
	1,286	250	1,536

For the period from 10 August 2015 to 31 December 2015

11.6 Liquidity risk

Liquidity risk is the risk that the Operator will encounter difficulty in meeting its obligations associated with financial liabilities. In respect of major loss event, there is also a liquidity risk associated with the timing differences between gross cash outflows and expected retakaful recoveries.

The objective of the Operator's liquidity management process is to ensure, as far as possible, that it will always have sufficient liquidity to meet its claim and other liabilities when due under both normal and stressed conditions without incurring unacceptable losses or risking damage to the Operator's reputation. It includes measuring and monitoring the future cash flows on daily, monthly and quarterly basis, maintaining sufficient cash reserves in bank accounts and a portfolio of highly marketable financial assets that can be easily liquidated in the event of an unforeseen interruption to cash flows.

The table below provides the maturity analysis of the Operator's liabilities as at balance sheet date. The contractual maturities of these liabilities at the year end have been determined on the basis of the remaining period at the balance sheet date to the contractual maturity date. Financial liabilities not having a contractual maturity are assumed to mature on the expected date on which these liabilities will be settled.

		20	15	
	Carrying amount	Contractual cash flows	Up to one vear	More than one year
			es '000 ——	one year
Financial Liabilities - OPF		Парос	33 000	
Other creditors and accruals	535	535	535	-
		20	115	
	Carrying	Contractual	Up to one	More than
	amount	cash flows	year	one year
		Rupe	es '000 ———	-
Financial Liabilities - PTF				
Provision for outstanding claims (including IBNR)	550	550	550	-
Amounts due to other takaful / retakaful operator	2,660	2,660	2,660	-
Wakala fees payable	2,080	2,080	2,080	-
Mudarib fees payable	3	3	3	-
Other creditors and accruals	248	248	248	-
	5,541	5,541	5,541	-

11.7 Market risk

Market risk is the risk that the fair value or future cash flows of a financial instrument will fluctuate as a result of change in market prices such as profit rates, foreign exchange rates and equity prices.

The Operator limits market risk by maintaining a diversified portfolio and by continuous monitoring of developments in Government securities, equity and term finance certificates' markets. In addition, the Operator actively monitors the key factors that affect the underlying value of these securities.

For the period from 10 August 2015 to 31 December 2015

Profit rate risk

Profit rate risk is the risk that the fair value or future cash flows of financial instrument will fluctuate because of changes in market profit rates. The Operator has securities and deposits that are subject to profit rate risk. The Operator limits profit rate risk by monitoring changes in profit rates in the currencies in which its financial assets are denominated.

The Operator's financial liabilities are not exposed to profit rate risk. The information about Operator's exposure to profit rate risk based on contractual reprising or maturity dates whichever is earlier is as follows:

		2015	
	Profit rate /	Carrying	amounts
	markup bearing	Operator's Fund	Participants'
	(%)		Takaful Fund
Financial assets			
Deposit accounts	2.60% to 2.87%	7,578	3,297
Investments	4.11% to 5.98%	40,258	-
		47,836	3,297

Sensitivity analysis

As on 31 December 2015, the Operator had no financial instruments valued at fair value through profit or loss.

Foreign currency risk

Foreign currency risk is the risk that the fair value of future cash flows of financial instrument will fluctuate because of changes in foreign exchange rates. The Operator, at present is not materially exposed to currency risk as majority of the transactions are carried out in Pakistani Rupees.

11.8 Price risk

Price risk is the risk that the fair value or future cash flows of financial instrument will fluctuate because of changes in market prices (other than those arising from profit rate risk or currency risk), whether those changes are caused by factors specific to the individual financial instrument or its issuer, or factors affecting all similar financial instruments traded in the market.

11.9 Fair value

The fair value of all major financial assets is estimated to be not significantly different from their carrying values.

For the period from 10 August 2015 to 31 December 2015

FAIR VALUE OF FINANCIAL INSTRUMENTS 12

On balance sheet financial instruments

^{*} The Operator has not disclosed the fair value of these items because their carrying amounts are a reasonable approximation of fair value.

the and Fair value is an amount for which an asset could be exchanged, or a liability settled, between knowledgeable willing parties in an arm's length transaction. Consequently, differences may arise between the carrying values

fair

The Operator measures fair values using the following fair value hierarchy that reflects the significance of the inputs used in making the measurements:

Level 1: Fair value measurements using quoted prices (unadjusted) in active markets for identical assets or liabilities

Level 2. Fair value measurements using inputs other than quoted prices included within Level 1 that are observable for the asset or liability, either directly (i.e. as prices) or indirectly (i.e. derived from prices).

Level 3: Fair value measurements using inputs for the asset or liability that are not based on observable market data (i.e. unobservable inputs).

For the period from 10 August 2015 to 31 December 2015

13 Operating segment

13.1 Operator's Fund	Fire and property damage	Marine, aviation and transport	Motor	TOTAL
		2015 Runaes '000		
Wakala Fee	40	23	232	295
Segment Result	189	(40)	(419)	(270)
Investment income Unallocated general and administration expenses				1,288 (2,973)
Loss for the period				(1,955)
Corporate segment assets Corporate unallocated assets Total assets	423	187	1,795	2,405 47,963 50,368
Corporate segment liabilities Corporate unallocated liabilities Total liabilities	328	42	421	791 1,529 2,320
Capital expenditures	7	4	42	53
Segment depreciation	2	-	14	17
13.2 Participants' Takaful Fund				
Net contribution revenue	(91)	26	336	271
Corporate segment assets Corporate unallocated assets Total assets	754	463	6,638	7,855 3,339 11,194
Corporate segment liabilities Corporate unallocated liabilities Total liabilities	(176)	656	9,993	10,473

askari general insurance co. ltd | 140

For the period from 10 August 2015 to 31 December 2015

14 Related party transactions

The related parties comprise of directors, major shareholders, key management personnel, entities under common control, entities with common directors and employees retirement benefit funds. The transactions with related parties are carried out at commercial terms and conditions except for compensation to key management personnel which are on employment terms.

Transactions and balances with related parties for the period from 10 August, 2015 to 31 December 2015 are as follows:

2015 Rupees'000

Contribution written (including government levies and stamp duties)	1,188
Balance as at period end	1,188

15 General

Being the first financial statements of Window Takaful Operations there were no comparative figures to report.

These financial statements were authorised for issue by the Board of Directors on its meeting held on 21 March 2016.

Abdul Waheed President & Chief Executive

Lt Gen Khalid Rabbani (Retd) Chairman

Brig M. Ibrahim Khan (Retd) Director Maj Gen Syed Taqi Naseer Rizvi (Retd) Director

Pattern of Shareholding As at 31 December 2015

NO. OF SHAREHOLDERS	From	То	SHARES HELD
291	1	100	10024
673	101	500	190499
186	501	1000	140065
270	1001	5000	713983
60	5001	10000	472939
20	10001	15000	255740
21	15001	20000	396633
12	20001	25000	274959
11	25001	30000	311092
7	30001	35000	228154
5	35001	40000	189012
6	40001	45000	257407
2	45001	50000	97502
2	50001	55000	109626
3	55001	60000	171422
2	60001	65000	127018
3	70001	75000	220500
1	80001	85000	81559
3	85001	90000	266500
2	90001	95000	190000
2	95001	100000	195287
1	100001	105000	100500
2	105001	110000	218044
1	120001	125000	125000
1	125001	130000	125884
1	135001	140000	137000
1	140001	145000	144000
1	155001	160000	156000
1	165001	170000	166000
1	180001	185000	182000
5	195001	200000	999500
1	215001	220000	216571
1	220001	225000	224000
1	270001	275000	275000
1	275001	280000	275528
1	320001	325000	324894
1	345001	350000	348819
1	495001	500000	500000
1	570001	575000	575000
1	1350001	1355000	1351000
1	1560001	1565000	1563200
1	2945001	2950000	2949646
1	22975001	22980000	22976896
1,609		Total	38,834,403

Pattern of Shareholding As at 31 December 2015

Categories of Shareholders	No. of Shareholders	Shares Held	Percentage
Associated companies, undertakings & related parties Army Welfare Trust	4	22,981,715	59.18%
Askari Securities Limited	1	117	0.00%
NIT/ICP	-	-	
Directors, CEO, their spouse & minor children Lt Gen Khalid Rabbani (Retd) Maj Gen Syed Taqi Naseer Rizvi (Retd) Maj Gen Hamid Mahmud (Retd) Brig M. Ibrahim Khan (Retd) Brig M. Aslam Khan (Retd) Malik Riffat Mehmood Mr. Abdul Hai Mahmood Bhaimia Mr. Shahid Hussain Syed	1 1 1 1 1 1 1	1,904 1,904 500 1,904 1,904 500 2,475 500	0.00% 0.00% 0.00% 0.00% 0.00% 0.00% 0.01% 0.00%
Executives	-	-	-
Public Sector Companies and Corporations (other than specified above)	-	-	-
Banks, Development Financial Institutions, Non Banking Financial Institutions, Insurance Companies, Modarabas & pension funds (other than specified above)			
Escorts Investment Bank Limited	1	36,558	0.09%
Mutual Funds	-	-	-
Shareholders holding five percent or more voting rights in the Company			
Muhammad Iqbal	1	2,949,646	7.60%
Individuals - local - foreign	1,551 17	8,547,192 105,423	22.01% 0.27%
Others	26	4,202,161	10.82%
Total	1,609	38,834,403	100.00%

There was no trading in shares of the Company by the Directors, Chief Executive, Chief Financial Officer, Company Secretary and their spouses and minor children.

Branch Network

1) Head Office

Askari general insurance co ltd 3rd Floor, AWT Plaza, The Mall, Rawalpindi Tel No. 051-9028101-2 Fax No. 051-9272424 agicoho@agico.com.pk

2) Abbottabad

Askari general insurance co ltd Room No. 10 & 11, 2nd Floor Silk Plaza, Mansehra Road, Abbottabad Tel No. 0992-342439 Fax No. 0992-342440 agicoabt@agico.com.pk

3) Bahawalpur

Askari general insurance co ltd 2nd Floor, Shahab Plaza, Chowk One Unit, Bahawalpur Tel No. 062-2284201 Fax No. 062-2284203 agicobwp@agico.com.pk

4) Faisalabad -I

Askari general insurance co ltd 2nd Floor, Platinum Centre, Kotwali Road, Faisalabad Tel No. 041-2412302-5 Fax No. 041-2412301 agicofsd@agico.com.pk

5) Faisalabad-II

Askari general insurance co ltd Office No. 13-16, 1st Floor, Kohinoor One Plaza Jaranwala Road, Faisalabad Tel No. 041-8501862-4 Fax No. 041-8501861 agicofsd2@agico.com.pk

6) Faisalabad-III

Askari general insurance co ltd Office No. 401, 3rd Floor, Business Center Civil lines, Faisalabad Tel No. 041-2408561-2 Fax No. 041-2408563 Agicofsd3@agico.com.pk

7) Gujranwala

Askari general insurance co ltd 1st Floor, Al-Azhar Plaza, Opp. Iqbal High School Ghallah Mandi, GT Road, Gujranwala Tel No. 055-3856324 Fax No. 055-3856325 agicogrw@agico.com.pk 8) Hyderabad

Askari general insurance co ltd 1st Floor, Gul Centre, Thandi Sarak, Hyderabad Tel No. 022-2729689 Fax No. 022-2783976 agicohyd@agico.com.pk

9) Islamabad

Askari general insurance co ltd 11-West Jinnah Avenue, Blue Area, Islamabad Tel No. 051-2270471-3 Fax No. 051-2279566 agicoisb@agico.com.pk

10) Karachi-l

Askari general insurance co ltd Office No. G-167, Mezzanine Floor, Marium Center Khalid Bin Waleed Road, Karachi Tel No. 0213-4306701-6 Fax No. 0213-4306709 agicokch@agico.com.pk

11) Karachi-II & Corporate

Askari general insurance co ltd 3rd Floor, AWT Plaza, I.I. Chundrigar Road, Karachi Tel No. 0213-2273513-5 Fax No. 0213-2214332 agicokch2@agico.com.pk

12) Karachi-II

Askari general insurance co ltd 401, 4th Floor, Shaheen Centre Near Schone Circle, Clifton, Karachi Tel No. 0213-5308112-4 Fax No. 0213-5308114

13) Lahore-1

Askari general insurance co ltd 2nd Floor, Usman Block, Awami Complex, New Garden Town, Lahore Tel. No. 0423-5860871-5 Fax No. 0423-5940136 agicolhr@agico.com.pk

14) Lahore-II

Askari general insurance co ltd Office No. 106, 1st Floor, Lateef Centre, Ichra 100-Ferozpur Road, Lahore Tel No. 0423-7502327-9 Fax No. 0423-7502330 Agicolhr3@agico.com.pk 15) Multar

Askari general insurance co ltd Golden Heights, Nusrat Road, Multan Tel No. 061-4547842 Fax No. 061-4547862 agicomtn@agico.com.pk

16) Peshawar

Askari general insurance co ltd 6th Floor, State Life Building The Mall, Peshawar Cantt Tel No. 091-5272058 Fax No. 091-5284769 agicopsc@agico.com.pk

17) Rawalpindi-II

Askari general insurance co ltd 2nd Floor, National Business Centre, Murree Road Shamsabad, Rawalpindi Tel No. 051-929082-5 Fax No. 051-9292086 agicorwp@agico.com.pk

18) Rawalpindi-III

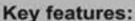
Askari general insurance co ltd 1st Floor, Feroz Sons Building Harding Road Saddar, Rawalpindi Tel No. 051-9273661-3 Fax No. 051-9273660 agicorwp3@agico.com.pk

19) Sialkot

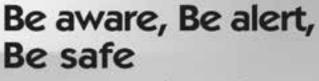
Askari general insurance co ltd 1st Floor, Oberoi Cooperative Building, Paris Road, Sialkot Tel No. 052-4582381 Fax No. 052-4582382 agicoslt@agico.com.pk







- Licensed Entities Verification
- Scam meter*
- Jamapunji games*
- Company Verification
- Insurance & Investment Checklist
- 39? FAQs Answered



"Say No to Corruption"

Learn about investing at www.jamapunji.pk

- Stock trading simulator (based on live feed from KSE)
- III Knowledge center
- Risk profiler*
- Financial calculator
- Subscription to Alerts (event notifications, corporate and regulatory actions)
- Jamapunji application for mobile device
- Online Quizzes

jamapunji.pk

@jamapunji_pk



Jame Puril is an Investor Education initiative of Securities and Exchange Commission of Pakistan

"Mobile apps are also available for download for android and ios devices

عسکری جنر ل انشورنس نمینی لم بیٹر پراکسی فارم

	يي/ہم
	ساكن
لىيىڭە بذرىعەپلامىسىىلىرىنىڭ ئالىرىيىلىدىنىڭ ئالىرىنىيىلىرىنىڭ ئالىرىنىڭ ئالىرىنىڭ ئالىرىنىڭ ئالىرىنىڭ	بحثیت ممب <i>رعسر</i> ی جز ل انشورنس
	ساكن
ت میں مسمی	کو یاان کی عدم دستیا بی کی صور
	ساکن ساکن
پرائسی مقرر کرر ہا/رہی ہوں تا کہ وہ بدھے۲ اپریل ۲۰۱۱ء یوفت • • :۱۱ بجے سیح منعقد ہونے والے ۲۱ ویں سالانہ اجلاس بیری/ ہماری حیکہ شرکت کرےاورووٹ ڈالے۔	
ارخ ۲۰۱۲	يشخط بروز بت
	گوامان:
	- وستخط:
	نام:نا پيته:
نېر کمېران) کے دستخط	سی این آئی سی یا پاسپدورت
شیئر ہولڈر کا فولیونمبراور/ پاسی ڈی سی	ا۔ رستخط:
 يارئيسپينــُ کا آ ئی ڈی نمبر	نام:
 اورذیلی ا کاؤنٹ نمبر	: ;پتر:
·	سى اين آئىسى يا پاسپورپ

اہم نوٹ<u>:</u>

پراکسی کا بیفارم جو ہرطرح سے مکمل ہو، لازماً کمپنی کے رجٹر ڈ آفس واقع پی اوبکس نمبر 843، تھرڈ فلور، AWT پلازہ ، دی مال ،راولپنڈی میں اجلاس کے طے شدہ وقت سے کم از کم ۴۸ گھنے قبل جمع کرادیا جائے۔

سی ڈیسی شیئر ہولڈرز اوران کے پراکسیز سے درخواست ہے کہ ہرایک اپنے کمپیوٹرائز ڈقومی شاختی کارڈ (سی این آئیس) یا پاسپورٹ کی مصدقہ نقل کمپنی کو پراکسی فارم جمع کرانے سے قبل اس کے ساتھ نسلک کرے۔

س ڈی می شیئر ہولڈرزیا ان کے پراکسیزے درخواست ہے کہ اپنے اصل کمپیوٹرائز ڈومی شاختی کارڈیا پاسپورٹ بشمول پارٹیسپیٹ کا آئی ڈی نمبراوران کے اکا وَنٹ نمبراین شاخت میں سہولت کی غرض سے سالانہ اجلاس عام میں شرکت کے وقت ہمراہ لائیں۔

Form	of	Proxy
-------------	----	-------

I/We o	[:] being
Member(s) of askari general insurance co. ltd, holding	ordinary shares, hereby appoint
Mr./Mrs./Miss o	f or
failing him/hero	f who is
also a member of the Company, as my/our proxy to vo	e for me/us, and on my/our behalf at the 21 st Annual
General Meeting of the Company to be held on Wedne	sday 27 th April 2016 at 11 am and at any adjournment
thereof.	

Folio No.	CDC Account No.	
	Participant ID	Account No.


Signature on Rs. 5.00 Revenue Stamp

(Signature should agree with the specimen signature registered with the Company)

As we witness my/our hand	this day of		
Witness:	1	2	
Signature			
Name			
Address			_
CNIC No./ Passport No.			

Notes:

- 1. A Member entitled to attend and vote at the General Meeting is entitled to appoint a proxy to attend and vote for him/her. No person shall act as proxy, who is not a member of the Company except Government of Pakistan/Corporate entity may appoint a person who is not a member of the Company. If the member is corporate entity (other than Government of Pakistan) its common seal should be affixed on the instrument.
- 2. The instrument appointing a proxy duly completed, together with Power of Attorney, if any, under which it is signed or a notarially certificate copy thereof, should be deposited with the Company Secretary, askarigeneral insurance company limited 3rd Floor AWT Plaza, The Mall Rawalpindi, not later than 48 hours before the time of holding the meeting.
- 3. CDC account holders will further have to comply with the guidelines as laid down by the Circular No.1 dated January 26, 2000, issued by Securities and Exchange Commission of Pakistan.
- 4. If a member appoints more than one proxy, and more than one instruments of proxy, are deposited by a member with the Company, all such instruments of proxy shall be rendered invalid.



Head Office: 3rd Floor, AWT Plaza, The Mall,

Rawalpindi, Pakistan

UAN: 111-444-687

 Ph:
 +92-51-9272425-7

 Fax:
 +92-51-9272424

 Email:
 info@agico.com.pk