



Contents

Corporate Profile	02
Our Vision and Our Mission	03
Financial Highlights	04
Informational Message	05
Six Years at a Glance	06
Directors'Report	07
Statement of Compliance With Best Practices of Corporate Governance	10
Review Report on Statement of Compliance of Corporate Governance	12
Notice of Book Closure & Annual Review Meeting	13
Pattern of Certificate Holders	14
Categories of Certificate Holders	15
Auditors' Report	17
Annual Shari'ah Advisor's Report	19
Balance Sheet	20
Profit and Loss Account	21
Cash Flow Statement	22
Statement of Comprehensive Income	23
Statement of Changes in Equity	24
Notes to the Financial Statements	25

Corporate Profile

Board of Directors

Punjab Modaraba Services (Pvt.) Ltd.

Khalid Siddiq Tirmizey Chairman

Aamir Malik Chief Executive

Khawaja Farooq Saeed Director Nadeem Amir Director

Tariq Maqbool Director The Bank of Punjab Mahboob-ul-Hassan Director Bank Alfalah Limited

Chief Financial Officer & Company Secretary

Mudassar Kaiser Pal

Audit Committee

Khawaja Farooq Saeed Chairman Nadeem Amir Member Mahboob-ul-Hassan Member

Human Resource Committee

Mahboob-ul-Hassan Chairman Nadeem Amir Member Aamir Malik Member

Auditors of the Modaraba

Ernst & Young Ford Rhodes Sidat Hyder Chartered Accountants

Auditors of the Management Company

Hameed Chaudhry & Co. Chartered Accountants

Bankers

Registrar

Hameed Majeed Associates (Pvt) Ltd.

H.M. House, 7-Bank Square,

The Mall, Lahore

Tel:(+92-42) 37235081-2

Registered Office

BOP Tower, 1st Floor, 10-B Block E-II, Main Boulevard, Gulberg III, Lahore. Postal Code No.

54600

PABX: (+92-42) 35783676

Fax: (+92-42) 35784068

E-mail: info@punjabmodaraba.com.pk

URL: www.punjabmodaraba.com.pk



Our Vision

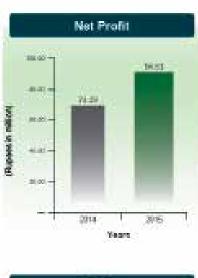
Connect the Community to Islamic Mode of Financing.



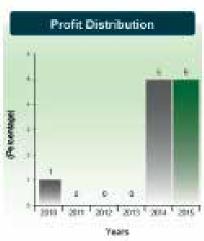
Our Mission

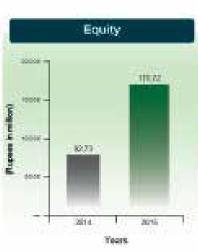
We have committed to progressively enhance fully researched Islamic Financing Products and shall continue to meet our customers' needs.

Financial Highlights



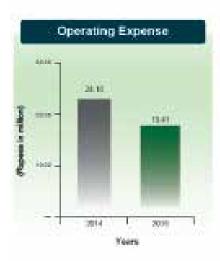


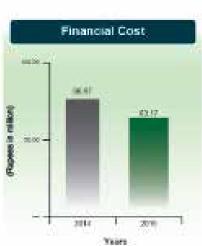


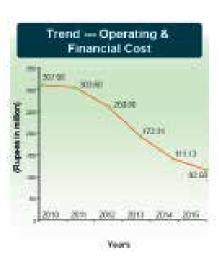
















Key features:

- Licensed Entities Verification
- Co Scam meter*
- Jamapunji games*
- Company Verification
- Insurance & Investment Checklist
- 297 FAQs Answered

Be aware, Be alert, Be safe

Learn about investing at www.jamapunji.pk

- Stock trading simulator (based on live feed from KSE)
- Knowledge center
- Risk profiler*
- Financial calculator
- Subscription to Alerts (event notifications, corporate and regulatory actions)
- Jamapunji application for mobile device
- Online Quizzes







Six Years at a Glance

					(Amo	unts in '000)
	June-10	June-11	June-12	June-13	June-14	June-15
BANALNCE SHEET	500.000	500.000	500.000	500.000	500.000	500.000
Authorized Capital	500,000	500,000	500,000	500,000	500,000	500,000
Equity:						
Issued, Subscribed & Paid Up Capital	340,200	340,200	340,200	340,200	340,200	340,200
Reserves	114,199	114,199	128,065	127,366	151,347	198,613
Loss on re-valuation of Investment	- (84,370)	- (1E7 OE 4)	- (325,567)	- (436,490)	- (700 017)	(769,006)
Un-appropriated Profit	370.030	(157,954) 296,446		, , ,	(398,817)	(368,096)
Total	370,030	270,440	142,698	31,076	92,730	170,717
Liabilities:						
Redeemable Capital	693,688	1,046,762	429,715	301,000	100,000	100,000
Musharikah Arrangements	885,036	878,487	1,041,532	971,664	896,954	734,133
Morabaha Arrangements	102,000	38,810	17,296	-	-	-
Diminishing Musharikah	160,000	-	-	-	-	<u>-</u>
Accrued, Deferred & Other Liabilities	454,344	367,849	279,438	264,214	234,733	200,890
Total	2,295,069	2,331,908	1,767,981	1,536,879	1,231,687	1,035,024
Total Equity & Liabilities	2,665,098	2,628,354	1,910,680	1,567,955	1,324,417	1,205,741
	,,	,,	,,	, ,		
Operating Assets:						
ljarah Assets	1,447,816	1,187,331	721,624	519,560	351,330	203,641
Defferred tax asset	-	-	-	-	25,373	38,175
Musharikah Investment	45,175	91,328	78,305	89,689	131,704	127,510
Morabaha Investment	686,743	677,414	497,785	477,384	378,566	364,378
Sub Total	2,179,734	1,956,072	1,297,714	1,086,633	886,973	733,704
Other Assets:						
Assets in own use	54,532	57,156	67,610	53,051	10,584	9,914
Shares-Available for sale	,	2.7.22	51,515	9,351	9,353	9,816
Deposits, Prepayments & other receive	ables 388,585	432,715	486,846	328,401	353,343	340,397
Cash & Bank Balances	42,247	182,411	58,509	90,519	64,166	111,910
Sub Total	485,364	672,281	612,965	481,322	437,444	472,037
Total Assets	2,665,098	2,628,354	1,910,680	1,567,955	1,324,417	1,205,741
	_,,,,,,,,		,,,,,,,,,,,	.,,	72237	7
PROFIT & LOSS ACCOUNT						
Operating Income	939,756	831,529	571,751	339,695	263,244	339,520
Other Income	50,510	22,203	45,603	7,558	34,291	13,685
Total Income	990,266	853,732	617,354	347,252	297,535	353,205
Operating Expenses	701,441	652,924	567,876	318,611	148,518	187,461
Financial Charges	281,013	270,990	217,091	139,612	86,972	63,171
Management Fee	781	-	-	-	3,102	4,103
Total Expenses	983,235	923,914	784,967	458,223	238,592	254,735
	-				-	
Profit before Taxation	7,031	(70,182)	(167,613)	(110,970)	58,943	98,470
Taxation	=	=	-	(651)	15,353	(3,938)
Profit for the year	7,031	(70,182)	(167,613)	(111,621)	74,296	94,531
DISTRIBUTION:						
Cash Dividend(%)	1.00	_	_	_	5	5
Bonus (%)	-	-	-	-	-	-
· ,						
RATIOS:						
Breakup Value (Rs.)	10.88	8.71	4.19	0.91	2.73	5.02
Earning per Certificate (Rs.)	0.21	(2.06)	(4.93)	(3.28)	2.18	2.78
Return on Equity (%)	1.90	(23.67)	(117.46)	(359.19)	80.12	55.37

Directors' Report

The Board of Directors of Punjab Modaraba Services (Pvt.) Limited, the Management Company of First Punjab Modaraba (the Modaraba) is pleased to present the 22nd Directors' Report of the Modaraba, together with audited financial statements and auditors' report for year ended June 30, 2015.

Economic Outlook and Future Prospects

With the implementation of stabilization policies during the past two years, and ensuing marked improvement in macroeconomic indicators in this fiscal year, Pakistan's economy is set to embark on a higher growth trajectory. At the same time, the persistence of structural problems remains a risk to economic outlook. The recent positive developments and improving business sentiments have created much needed room for the policy makers to focus on a comprehensive growth strategy. Therefore, there is a need to capitalize on this opportunity by taking tough measures to promote sustainable economic growth.

For Modaraba, consistent and sustainable growth by booking of fresh assets and recovery of non-performing assets will remain key objectives along with improvement in its market perception, while the continued support of the parent bank will remain the hallmark in future as well.

The capacity building for procurement of fresh assets has already been done by hiring new Business and Marketing team which will be further strengthened as per future requirements. The business is gaining momentum and with support of efficient risk management function and stringent procedures, it is expected the Modaraba will be able to add quality assets to its portfolio.

To accomplish the other key objective of recovery, a proper remedial / follow up system has been adopted based on case to case approach. Depending upon the circumstances of each case, Management is prepared to make amicable settlement or take legal action including civil as well as criminal prosecution with the objective of making maximum recovery in minimum span of time.

Review of Operations

By the grace of Almighty Allah, it is second consecutive profitable year which provided the much needed sustainability to the Modaraba. A net profit of Rs.94.531 million during the year resulted in recording earning per certificate of Rs.2.78 against earning per certificate of Rs.2.18 last year while the breakup value per certificate increased to Rs.5.02 from Rs.2.73 last year.

It is heartening to note that the Management was able to make considerable progress in recovery of non-performing assets by way of cash recovery of Rs.295.00 million during the year. The proceeds of recoveries were utilized to adjust outstanding borrowings and booking of fresh assets.. The lower level of borrowings helped achieve reduction in financial cost whereas the subsidized profit rate charged by The Bank of Punjab on its financing lines was another factor contributing towards total reduction of Rs.23.802 million in financial cost during the year. The administrative cost was also kept under control leading to decrease of 20% as compared to previous year.

The phenomenal performance during the year under review enabled the Modaraba to remove doubts on its ability to continue as a going concern resulting in withdrawal of emphasis of matter paragraph by the statutory auditors. The up gradation of credit rating by PACRA from BBB & A3 to BBB+ & A2 during the year is also the result of all the positive developments in the Modaraba.



Financial Results

The financial results of the Modaraba are summarized below:

	2015	2014
	Rupees	Rupees
Profit / (Loss) for the year	94,531,424	74,296,458
Un-appropriated Profit – Brought Forward	(415,826,791)	(436,489,928)
Other comprehensive income	464,856	524,908
Profit available for appropriation	94,531,424	74,296,458
Appropriations:		
Transfer to statutory reserve	47,265,712	37,148,229
Final dividend @ 5.00% (2014: 5.00%)	17,010,000	17,010,000
Un-appropriated profit / (loss) – Carried Forward	(385,106,223)	(415,826,791)
Earning per certificate - Rs.	2.78	2.18

Profit Distribution and transfer to reserves

The Board at its meeting held on September 18, 2015 has approved cash dividend of Rs.0.50 per certificate and transfer of Rs. 47,265,712 to statutory reserve for the year ended June 30, 2015, out of the profit earned during the year.

FPM Financial Strength Rating

The Pakistan Credit Rating Agency (Pvt.) Limited (PACRA) has upgraded long term rating from "BBB" to "BBB+" and short term rating from "A3" to "A2".

Corporate and Financial Reporting Framework

- The financial statements, prepared by the Management of the Modaraba, present fairly its state of affairs, the result of its operations, cash flows and changes in equity.
- Proper books of account of the Modaraba have been maintained.
- Appropriate accounting policies have been consistently applied in preparation of financial statements and accounting estimates are based on reasonable and prudent judgment.
- International Financial Reporting Standards, as applicable in Pakistan, have been followed in the preparation of financial statements.
- The system of internal control is sound in design and has been effectively implemented and monitored.

- There are no significant doubts upon the Modaraba's ability to continue as a going concern.
- There has been no material departure from the best practices of corporate governance, as detailed in the listing regulations.
- Key operating and financial data of the Modaraba for the last six years in summarized form is annexed.
- There are no outstanding demands of statutory payments on account of taxes, duties, levies and charges as at 30 June 2015, except for those disclosed in financial statements.
- The value of investments of the staff provident fund, based on audited accounts, was Rs.1,658,750/- as at 30 June, 2015.
- During the year, five meetings of the Board of Directors were held. Attendance by each director was as follow:

Name of Directors	No. of Meetings Attended
Mr.Khalid Siddiq Tirmizey	3
Khawaja Farooq Saeed	4
Mr. Nadeem Amir	5
Mr. Tariq Maqbool	4
Mr. Mahboob-ul Hassan	5
Mr. Aamir Malik	5

During the year, five meetings of the Audit Committee were held. Attendance by each member was as follow:

Name of Directors	No. of Meetings Attended
Khawaja Farooq Saeed	2
Mr. Nadeem Amir	5
Mr. Mahboob-ul-Hassan	5
Mr. Tariq Maqbool	2

- During the year Khawaja Farooq Saeed joined the Committee as Chairman while Mr. Tariq Maqbool resigned from the Committee.
- An amount of Rs.110,000/- was paid to one of the directors for attending meetings of the Board of Directors and Audit Committee.
- ✓ The pattern of the holding by the certificate holders is included in this annual report.
- No trades in certificates of the Modaraba were carried out by the Directors, Executives or their spouses and minor children during the year ended June 30, 2015.

Role of Certificate-Holders

The Board aims to ensure that the Modaraba's certificate holders are kept informed about major developments affecting the Modaraba's state of affairs. To achieve this objective, information is communicated to certificate holders through quarterly, half-yearly and annual reports. The Board appreciates certificate-holders' active participation at annual review meeting to ensure high level of accountability.

Auditors

The present auditors M/s. Ernst & Young Ford Rhodes Sidat Hyder, Chartered Accountants, being eligible for appointment and upon their consent to act as auditors, have been appointed auditors of the Modaraba for financial year ending June 30, 2016, subject to the approval of Registrar Modaraba.

Compliance with the Code of Corporate Governance

The requirements of the Code of Corporate Governance set out by the Karachi, Lahore, and Islamabad stock exchanges in their listing regulations, relevant for year ended June 30, 2015 have been duly complied with and any exceptions have been disclosed in the Statement of Compliance with the Best Practices of Corporate Governance.

Statement of Ethics and Business Practices

The Board has adopted a Code of Conduct that sets out core values relating to lawful and ethical conduct of business. All employees have a copy of this code of conduct and are expected to observe high standards of integrity and fair dealing in relation to customers, staff and regulations. This forms a part of the Modaraba's compliance structure.

Social, Ethical and Environmental Responsibilities

The Board is conscious of social, ethical and environmental matters and is planning for its continued participation in these areas of public interest.

Acknowledgments

The Board acknowledges the invaluable guidance and support of Registrar Modarabas and the Securities & Exchange Commission of Pakistan during the year and wishes to be its beneficiary in future as well.

For and on behalf of the Board

Am

Aamir Malik

Chief Executive

Lahore: September 18, 2015



Statement of Compliance

With the Best Practices of Corporate Governance to the Certificate Holders

9.

This statement is being presented to comply with the Code of Corporate Governance (the Code) in accordance with the requirements of listing regulations of the Karachi, Lahore and Islamabad Stock Exchanges for the purpose of establishing a framework of good governance, whereby a listed company is managed in compliance with the best practices of corporate governance.

The Modaraba applies principles contained in the Code in the following manner:

1. The Modaraba encourages representation of independent non-executive directors on its board of directors. At present the board includes:

		Non	
	Executive	Executive	Independent
Khalid Siddiq Tirmizey		\checkmark	
Khawaja Farooq Saeed	b	\checkmark	\checkmark
Nadeem Amir		\checkmark	
Tariq Maqbool		\checkmark	
Mahboob-ul-Hassan		\checkmark	
Aamir Malik	√		

The independent director meets the criteria of independence under clause I (b) of the Code.

- 2. The directors have confirmed that none of them is serving as a director in seven or more listed companies, including the management company.
- 3. All the directors of the management company are registered as tax payers and to the best of our knowledge none of them have defaulted in payment of any loan to a banking company, a DFI or an NBFI or, being a member of a stock exchange has been declared as a defaulter by that stock exchange.
- 4. The casual vacancies occurring in the Board were filled up by the directors within the stipulated time.
- 5. A Statement of Ethics and Business Practices has been adopted by the Modaraba, which has been duly signed by all the directors of the Management

Company and employees of the Modaraba.

- The Board has developed a vision/mission statement, overall corporate strategy and policies of the Modaraba. However, the Modaraba policies, procedures and systems are reviewed for updating/ revision wherever required.
 - All the powers of the Board have been duly exercised and decisions on material transactions, including appointment and determination of remuneration and terms and conditions of employment of the CFO/Company Secretary and Head of Internal Audit have been taken by the Board.
- 8. The Meetings of the Board were presided over by the Chairman and in his absence by a director elected by the Board for this purpose and the Board met at least once in every quarter, written notices of the Board meetings, along-with agenda and working papers, were circulated.
 - The directors are fully aware of the relevant laws applicable to the Modaraba, its policies and procedures and provisions of the Memorandum and Articles of Association to manage the affairs of the Modaraba on behalf ofthe certificate holders. Modaraba did not conduct any orientation course during theyear. However, Chairman of the Board is exempt from orientation course under prescribed criteria while one of the members of the Board is certified under directors Training Program conducted by the Institute of Chartered Accountants of Pakistan.
- 10. The Directors' report for this year has been prepared in compliance with the requirements of the Code and fully describes the salient matters required to be disclosed.
- 11. The Financial statements of the Modaraba were duly endorsed by the CEO and CFO before approval of the Board.

- 12. The CEO, directors and executives do not hold any interest in the certificates of the Modaraba other than those disclosed in the pattern of certificate holding.
- 13. The Modaraba has complied with all the corporate and financial reporting requirements of the Code.
- 14. The Board has formed an Audit Committee. It comprises three members, who are non-executive directors of the Management Company and the chairman of the committee is an independent director.
- 15. The meetings of the Audit Committee were held at least once every quarter prior to approval of interim and final results of the Modaraba and as required by the Code. The terms of reference of the Committee have been formed and advised to the Committee for compliance.
- 16. The Board has employed adequate personnel for internal audit function to ensure the establishment and maintenance of sound and effective internal controls, compliance and review policies and procedures.
- 17. The Board has formed a Human Resource & Remuneration Committee.It comprises three members with majority of non-executive directors of the Management Company including the Chairman of the Committee.
- 18. The statutory auditors of the Modaraba have confirmed that they have been given a satisfactory rating under the quality control review program of the Institute of Chartered Accountants of Pakistan (ICAP), that they or any of the partners of the firm, their spouses and minor children do not hold certificates of the Modaraba and that the firm and all its partners are in compliance with International Federation of Accountants (IFAC) guidelines on code of ethics as adopted by the ICAP.

- 19. The statutory auditors or the persons associated with them have not been appointed to provide other services except in accordance with the listing regulations and the auditors have confirmed that they have observed IFAC guidelines in this regard.
- 20. All material information, as described in clause(xx) of the code is disseminated to the stock exchanges and Securities and Exchange Commission of Pakistan in a timely fashion.
- 21. The Modaraba has complied with requirements as stipulated in the clause (x) relating to related party transactions.
- 22. We confirm that all other material principles contained in the Code have been complied with except that there is no mechanism in place for the evaluation of Board of Directors.

For and on behalf of the Board

Yhm

Aamir Malik

Chief Executive

Lahore: September 18, 2015

Review Report to the Certificate Holders

on Statement of Compliance with Best Practices of Code of Corporate Governance

We have reviewed the Statement of Compliance with the best practices (the Statement) contained in the Code of Corporate Governance (the Code) for the year ended 30 June 2015 prepared by the Board of Directors of Punjab Modaraba Services (Private) Limited (the Management Company) of First Punjab Modaraba (the Modaraba) to comply with the Listing Regulation No. 35 of the Karachi Stock Exchange Limited and Lahore Stock Exchange Limited, where the Modaraba is listed.

The responsibility for compliance with the Code is that of the Board of the Management Company. Our responsibility is to review, to the extent where such compliance can be objectively verified, whether the Statement reflects the status of the Management Company's compliance with the provisions of the Code in respect of the Modaraba and report if it does not. A review is limited primarily to inquiries of the Management Company's personnel and review of various documents prepared by the Management Company to comply with the Code.

As part of our audit of financial statements we are required to obtain an understanding of the accounting and internal control systems sufficient to plan the audit and develop an effective audit approach. We are not required to consider whether the Board's statement on internal control covers all risks and controls, or to form an opinion on the effectiveness of such internal controls, the Management Company's corporate governance procedures and risks.

Further, Listing Regulations of the Karachi Stock Exchange Limited and Lahore Stock Exchange Limited requires the Management Company to place before the Board for their consideration and approval of related party transactions, distinguishing between transactions carried out on terms equivalent to those that prevail in arm's length transactions and transactions which are not executed at arm's length price recording proper justification for using such alternate pricing mechanism. Further, all such transactions are also required to be separately placed before the Audit Committee. We are only required and have ensured compliance of requirement to the extent of approval of related party transactions by the Board and placement of such transactions before the Audit Committee. We have not carried out any procedures to determine whether the related party transactions were undertaken at arm's length price or not.

Based on our review nothing has come to our attention, which causes us to believe that the Statement does not appropriately reflect the status of the Management Company's compliance, in all material respects, with the best practices contained in the Code in respect of the Modaraba for the year ended **30 June 2015.**

Further, we have highlighted below instances of non-compliance with the requirements of the Code as reflected in the paragraph references where these are stated in the Statement:

Paragraph Refer	ence Description
9	The Modaraba did not carry out orientation courses for their directors to acquaint them with this Code, applicable laws, their duties and responsibilities to enable them to effectively manage the affairs of the Company .
22	There is no mechanism for annual evaluation of the Board's performance as per requirements of the Code of Corporate Governance .

Lahore: September 18 2015

Ernst & Young Ford Rhodes Sidat HyderChartered Accountants
Audit Engagement Partner: Farooq Hameed

Notice of Book Closure & Annual Review Meeting

The Certificate Holders are hereby notified that the Certificate Transfer Books shall remain closed from 20-10-2015 to 26-10-2015 (both days inclusive), for the purpose of entitlement of Cash Dividend and attending Annual Review Meeting. All transfers received in order upto the close of business hours on October 19, 2015 with our Registrars' office, M/s. Hameed Majeed Associates (Pvt.) Ltd., H.M House, 7-Bank Square, The Mall, Lahore, will be considered in time.

The Annual Review Meeting of the Certificate holders will be held at 3.00 pm on Monday, October 26, 2015 at Noorjahan Banquet Hall, 10-A, Aibak Block, Main Boulevard New Garden Town, Lahore to review the performance of the Modaraba for the year ended June 30, 2015 in terms of Prudential Regulation No.11, Part IV for Modarabas.

The annual audited financial statements of the Modaraba for year ended June 30, 2015 are also available on Modaraba's website: www.punjabmodaraba.com.pk.

By the Order of Board of Directors

Mudassar Kaiser Pal Company Secretary

Request To Certificate Holders

In order to comply with the directives of SECP vide their SRO 831(1) 2012 dated July 5, 2012, the Registrar Office will withhold the dispatch of Dividend Warrant under section 251(2)(a) of the Companies Ordinance, 1984 of those Certificate Holders who fail to submit the copy of CNIC before the close of Certificate transfer books for entitlement of dividend for the year ended June 30, 2015 announced by the Board of Directors at their meeting held on September 18, 2015.

Therefore, all those physical Modaraba Certificate Holders who have not yet submitted their CNIC copies are hereby requested to immediately send valid copy of CNIC at below mentioned address of Shares Registrar.

Hameed Majeed Associates (Pvt) Ltd. H.M. House, 7-Bank Square, The Mall, Lahore. Tel: (+92-42) 37235081-2



Pattern of Certificate Holders

as at June 30, 2015

Number of	Certific	cate Holding	Total No. of	Percentage of		
Certificate holders	From	То	Certificate Held	Total Capital		
				'		
921	1 -	100	41,783	0.1228		
1443	101 -	500	402,179	1.1822		
1120	501 -	1000	917,391	2.6966		
669	1001 -	5000	1,549,050	4.5534		
133	5001 -	10000	1,007,470	2.9614		
38	10001 -	15000	472,695	1.3895		
34	15001 -	20000	628,830	1.8484		
21	20001 -	25000	474,296	1.3942		
11	25001 -	30000	308,053	0.9055		
7	30001 -	35000	225,418	0.6626		
5	35001 -	40000	183,068	0.5381		
2	40001 -	45000	90,000	0.2646		
10	45001 -	50000	497,628	1.4628		
2	50001 -	55000	104,000	0.3057		
4	55001 -	60000	233,422	0.6861		
4	65001 -	70000	273,550	0.8041		
2	70001 -	75000	147,020	0.4322		
3	75001 -	80000	235,500	0.6922		
1	80001 -	85000	85,000	0.2499		
1	85001 -	90000	87,500	0.2572		
1	90001 -	95000	95,000	0.2792		
8	95001 -	100000	797,500	2.3442		
1	105001 -	110000	106,786	0.3139		
1	110001 -	115000	115,000	0.3380		
2	115001 -	120000	234,423	0.6891		
1	125001 -	130000	130,000	0.3821		
1	130001 -	135000	135,000	0.3968		
1	135001 -	140000	140,000	0.4115		
2	145001 -	150000	296,000	0.8701		
1	150001 -	155000	151,000	0.4439		
2	175001 -	180000	358,000	1.0523		
1	185001 -	190000	188,000	0.5526		
3	195001 -	200000	597,644	1.7567		
1	220001 -	225000	225,000	0.6614		
3	295001 -	300000	900,000	2.6455		
1	300001 -	305000	302,000	0.8877		
1	320001 -	325000	325,000	0.9553		
1	365001 -	370000	367,500	1.0802		
1	570001 -	575000	572,500	1.6828		
1	600001 -	605000	603,500	1.7740		
1	640001 -	645000	642,223	1.8878		
1	710001 -	715000	710,100	2.0873		
1	1265001 -	1270000	1,265,777	3.7207		
1	3475001 -	3480000	3,477,500	10.2219		
1	13320001 -	13325000	13,320,694	39.1555		
4,470			34,020,000	100.00		
-						

Categories of Certificate Holders as at June 30, 2015

Categories of Certificates Holders	Categories Wise No. of Certificates Holder	Certificates Held s	Percentage
INDIVIDUALS	4,399	14,423,770	42.3978
ASSOCIATED COMPANIES, UNDERTAKING	G 2		
AND RELATED PARTIES			
PUNJAB MODARABA SERVICES (PVT) LTI	D.	13,320,694	39.1555
THE BANK OF PUNJAB		4,788	0.0141
		13,325,482	39.1696
MUTUAL FUNDS	2		
SECURITY STOCK FUND LTD.		3,100	0.0091
PRUDENTIAL STOCKS FUND LIMITED		100	0.0003
		3,200	0.0094
JOINT STOCK COMPANIES	1	400	0.0012
BANKS, DEVELOPMENT FINANCIAL INSTI	TUTIONS,		
NON BANKING FINANCIAL INSTITUTIONS	5 ,		
INSURANCE COMPANIES, TAKAFUL, MOD	ARABAS		
AND PENSION FUNDS.	19	1,500,587	4.4109
OTHERS	47	4,766,561	14.0111
GRAND TOTAL	4,470	34,020,000	100.0000



Financial Statements

as at June 30, 2015



Auditor's Report to the Certificate Holders

We have audited the annexed balance sheet of First Punjab Modaraba (the Modaraba) as at 30 June 2015 and the related profit and loss account, statement of comprehensive income, cash flow statement and statement of changes in equity together with the notes forming part thereof (hereinafter referred to as the financial statements), for the year then ended and we state that we have obtained all the information and explanations which, to the best of our knowledge and belief, were necessary for the purposes of our audit.

These financial statements are the Modaraba management company's (Punjab Modaraba Services (Private) Limited) responsibility who is also responsible to establish and maintain a system of internal control, and prepare and present the above said statements in conformity with the approved accounting standards as applicable in Pakistan and the requirements of the Modaraba Companies and Modaraba (Floatation and Control) Ordinance, 1980 (XXXI of 1980), and the Modaraba Companies and Modaraba Rules, 1981. Our responsibility is to express an opinion on these statements based on our audit.

We conducted our audit in accordance with the auditing standards as applicable in Pakistan. These standards require that we plan and perform the audit to obtain reasonable assurance about whether the financial statements are free of any material misstatement. An audit includes examining on a test basis, evidence supporting the amounts and disclosures in the financial statements. An audit also includes assessing the accounting policies and significant estimates made by the modaraba company, as well as, evaluating the overall presentation of the financial statements. We believe that our audit provides a reasonable basis for our opinion and, after due verification, we report that:

- (a) in our opinion, proper books of accounts have been kept by the modaraba company in respect of First Punjab Modaraba as required by the Modaraba Companies and Modaraba (Floatation and Control) Ordinance, 1980 (XXXI of 1980), and the Modaraba Companies and Modaraba Rules, 1981;
- (b) In our opinion:
 - (i) the balance sheet and profit and loss account together with the notes thereon have been drawn up in conformity with the Modaraba Companies and Modaraba (Floatation and Control) Ordinance, 1980 (XXXI of 1980) and the Modaraba Companies and Modaraba Rules, 1981, and are in agreement with the books of accounts and are further in agreement with accounting policies consistently applied, except for the changes as stated in note 3.1, with which we concur;
 - the expenditure incurred during the year was for the purpose of the Modaraba's business;and
 - (iii) the business conducted, investments made and the expenditure incurred during the year were in accordance with the objects, terms and conditions of the Modaraba;
- (c) in our opinion and to the best of our information and according to the explanations given to us, the balance sheet, profit and loss account, statement of comprehensive income, cash flow statement and statement of changes in equity together with the notes forming part thereof conform with approved accounting standards as applicable in Pakistan, and, give the information required by the Modaraba Companies and Modaraba (Floatation and Control) Ordinance, 1980 (XXXI of 1980), and the Modaraba Companies and Modaraba Rules, 1981, in the manner so

required and respectively give a true and fair view of the state of the Modaraba's affairs as at 30 June 2015 and of the profit, its comprehensive income, cash flows and changes in equity for the year then ended; and

(d) in our opinion, Zakat deductible at source under the Zakat and Ushr Ordinance, 1980 (XVIII of 1980), was deducted by the Modaraba and deposited in the Central Zakat Fund established under section 7 of that Ordinance.

Lahore: September 18, 2015 **Ernst & Young Ford Rhodes Sidat Hyder**Chartered Accountants
Audit Engagement Partner: Farooq Hameed

Annual Shari'ah Advisor's Report

I have conducted the Shari'ah review of First Punjab Modaraba managed by Punjab Modaraba Services (Pvt.) Limited for the financial period ended June 30, 2015 in accordance with the requirements of the Shari'ah Compliance and Shari'ah Audit Mechanism for Modarabas and report that in my opinion

- i. the Modaraba has introduced a mechanism which has strengthened the Shari'ah compliance in letter and spirit and the systems, procedures and polices adopted by the Modaraba are in line with the Shari'ah principles;
- ii. the agreements(s) entered into by the Modaraba are Shari'ah compliant and the financing agreements(s) have been executed on the formats as approved by the Religious Board and all the related conditions have been met;
- iii. on the basis of documents and explanations given by management, the business transactions undertaken by the Modaraba and all other matters incidental thereto are in conformity with the Shari'ah requirements as well as the requirements of the Prospectus, Islamic Financial Accounting Standards as applicable in Pakistan and the Shari'ah Compliance and Shari'ah Audit Regulations for Modarabas;
- iv. the Modaraba management has arranged certification in Islamic mode of finance for new hires and existing employees to acquaint and update them with Shari'ah guidelines and principles that will cover all major areas of Islamic mode of finance;
- v. the earnings on account of means prohibited by Shari'ah have been donated to the approved charitable organizations.



Mufti Muhammad iftikhar Baig Sharlah Adviser First Punjab Medaraba 1st Floor, BOP Tower, 10-8, Block-E Gulberg III, Lahore

August 20, 2015



Balance Sheet

As at 30 June 2015

ASSETS	Note	2015 Rupees	2014 Rupees
Non current assets			
Tangible fixed assets - Ijarah assets - Assets in own use Intangible assets Shares available for sale Long term musharikah investment - secured Long term deposits Deferred tax	5 5 6 7 8 9 10	203,640,995 914,226 9,000,000 9,816,099 42,253,252 79,972,445 392,500 38,175,509	351,329,549 1,324,919 9,258,858 9,351,243 61,425,668 - 192,500 25,373,531
Current assets		384,165,026	458,256,268
Short term morabaha investment - secured Current maturity of long term investments Advances, deposits, prepayments and other receivables Tax refundable Cash and bank balances	12 13 5 14	248,946,260 120,715,765 337,185,138 2,818,437 111,910,154	378,565,903 70,278,925 352,709,165 440,426 64,165,836
		821,575,754	866,160,255
TOTAL ASSETS		1,205,740,780	1,324,416,523
EQUITY AND LIABILITIES			
Capital and reserves			
Certificate capital Reserves	16 17	340,200,000 (169,483,114)	340,200,000 (247,469,394)
Non current liabilities		170,716,886	92,730,606
Security deposits Long term musharikah finance secured	18 19	91,812,411 734,133,213	112,132,073 896,953,577
Current liabilities		825,945,624	1,009,085,650
Current maturity of non current liabilities Deferred morabaha income Redeemable capital - participatory and unsecured Profit payable Trade and other payables Unclaimed profit Provision for taxation	20 21 22 23	51,397,830 20,432,857 100,000,000 12,864,844 11,038,513 13,344,226	60,410,480 4,344,028 100,000,000 17,674,685 18,027,543 12,123,172 10,020,359
Contingencies and commitments	24	209,078,270	222,600,267
TOTAL EQUITY AND LIABILITIES		1,205,740,780	1,324,416,523

The annexed notes from 1 to 40 form an integral part of these financial statements.

Profit and Loss Account

For the Year Ended 30 June 2015

	Note	2015 Rupees	2014 Rupees
Income		•	
ljarah rentals	25.1	160,837,235	222,445,532
Profit on morabaha investment	25.2	14,850,240	24,910,933
Profit on musharikah investment	25.3	7,281,095	15,886,672
Gain on disposal of fixed assets	25.4	156,551,479	22,791,444
Other income	26	13,685,201	11,500,393
		353,205,250	297,534,974
Expenses			
Operating expenses	27	19,413,908	24,164,263
Depreciation on Ijarah assets	5.1	144,776,065	180,287,991
Finance cost	28	63,170,576	86,972,010
		227,360,549	291,424,264
Operating profit before provision and impairment		125,844,701	6,110,710
Reversal of provision for morabaha investment Impairment loss on ijarah assets	12.3 5.1	(917,762) 16,780,341	(85,886,950) 14,234,934
Impairment loss on intangibles	6	-	26,648,757
(Reversal) / Impairment loss on musharikah investment		7,599,907	(11,124,610)
(Reversal) / Other provisions	14.4	(189,881)	193,015
		23,272,605	(55,934,854)
Operating profit after provision and impairment		102,572,096	62,045,564
Modaraba Company's management fee	29	(4,102,884)	(3,102,278)
		98,469,212	58,943,286
Taxation	30	(3,937,788)	15,353,172
Profit for the year		94,531,424	74,296,458
Earnings per certificate - basic and diluted	31	2.78	2.18

The annexed notes from 1 to 40 form an integral part of these financial statements.

Chief Executive

Punjab Modaraba Services (Private) Limited **Director**Punjab Modaraba Services
(Private) Limited

DirectorPunjab Modaraba Services
(Private) Limited

Cash Flow Statement

For the Year Ended 30 June 2015

Cash flow from operating activities	Note	2015 Rupees	2014 Rupees
Cash generated from operations	35	362,673,512	355,550,986
Profit on redeemable capital paid Profit paid on morabaha / musharikah finances Income tax paid Net cash generated from operating activities		(7,398,918) (60,581,499) (29,138,136) 265,554,959	(19,442,065) (74,438,042) (87,488) 261,583,391
Cash flow from investing activities		203,334,333	201,303,331
Proceeds from disposal of fixed assets Fixed capital expenditure Investment in musharikah - net Net cash used in investing activities		(337,000) (38,864,331) (39,201,331)	18,953,905 (288,540) (30,891,034) (12,225,669)
Cash flow from financing activities			
Finances under musharikah arrangements Redeemable capital Profit distribution to certificate holders		(162,820,364) - (15,788,946)	(74,710,859) (201,000,000) (258)
Net cash used in financing activities		(178,609,310)	(275,711,117)
Net increase / (decrease) in cash and cash equivale	nts	47,744,318	(26,353,395)
Cash and cash equivalents at the beginning of the year	ear	64,165,836	90,519,231
Cash and cash equivalents at the end of the year	15	111,910,154	64,165,836

The annexed notes from 1 to 40 form an integral part of these financial statements.

Chief Executive
Punjab Modaraba Services
(Private) Limited

DirectorPunjab Modaraba Services
(Private) Limited

DirectorPunjab Modaraba Services
(Private) Limited

Statement of Comprehensive IncomeFor the Year Ended 30 June 2015

	2015 Rupees	2014 Rupees
Profit for the year	94,531,424	74,296,458
Other comprehensive income for the year Transferred from surplus on account of incremental depreciaiton Gain on revaluation of available for sale investment	- 464,856	524,908
Total comprehensive Income for the year	94,996,280	74,821,366

The annexed notes from 1 to 40 form an integral part of these financial statements.

Chief Executive

Punjab Modaraba Services (Private) Limited

Director Punjab Modaraba Services (Private) Limited

Punjab Modaraba Services (Private) Limited

Annual Report 2015 / Page 22

Statement of Changes in Equity

For the Year Ended 30 June 2015

	Certificate Capital	Capital Reserves	Accumulated Loss	Total
	Rupees	Rupees	Rupees	Rupees
Balance as at 1 July 2013	340,200,000	127,366,169	(436,489,928)	31,076,241
Profit for the year	-	-	74,296,458	74,296,458
Other comprehensive income	_	(524,908)	524,908	-
Total comprehensive income for the year	_	(524,908)	74,821,366	74,296,458
Statutory reserve	-	37,148,229	(37,148,229)	-
Revaluation surplus reversed	-	(12,642,093)	-	(12,642,093)
Balance as at 30 June 2014	340,200,000	151,347,397	(398,816,791)	92,730,606
:				
Profit for the year	_	_	94,531,424	94,531,424
Other comprehensive income	_	-	464,856	464,856
Total comprehensive income for the year	-	-	94,996,280	94,996,280
Statutory reserve	-	47,265,712	(47,265,712)	-
Final dividend for the year ended				
30 June 2014 @ Rs. 0.5 per certificate	-	-	(17,010,000)	(17,010,000)
Balance as at 30 June 2015	340,200,000	198,613,109	(368,096,223)	170,716,886

The annexed notes from 1 to 40 form an integral part of these financial statements.

Chief Executive
Punjab Modaraba Services
(Private) Limited

DirectorPunjab Modaraba Services
(Private) Limited

DirectorPunjab Modaraba Services
(Private) Limited

Notes to the Financial Statements

For the year ended June 30, 2015

1. Status and Nature of Business

First Punjab Modaraba (the Modaraba) was formed under the Modaraba Companies and Modaraba (Flotation and Control) Ordinance, 1980 and rules framed there under and is managed by Punjab Modaraba Services (Private) Limited (wholly owned subsidiary of The Bank of Punjab), a company incorporated in Pakistan. The registered office of the Modaraba is situated at 1st Floor, BOP Tower, 10-B, Block-E-II, Gulberg III, Lahore. The Modaraba commenced its operations from 23 December 1992. The Modaraba is listed on all stock exchanges in Pakistan.

The Modaraba is a perpetual and multi-dimensional Modaraba and is primarily engaged in the business of Ijarah, Musharikah and Morabaha financing, equity investment and other related businesses in accordance with the injunctions of Islam.

2. Basis of Preparations

2.1 Statement of compliance

These financial statements have been prepared in accordance with approved accounting standards as applicable in Pakistan. Approved accounting standards comprise of such International Financial Reporting Standards (IFRS) issued by the International Accounting Standards Board and Islamic Financial Accounting Standards (IFAS) issued by the Institute of Chartered Accountants of Pakistan as notified under the Companies Ordinance, 1984, provisions of and directives issued under the Modaraba Companies and Modaraba (Floatation and Control) Ordinance, 1980 and Modaraba Companies and Modaraba Rules, 1981 and Companies Ordinance, 1984. In case requirements differ, the provisions of or directives issued under the Modaraba Companies and Modaraba (Floatation and Control) Ordinance, 1980, Modaraba Companies and Modaraba Rules, 1981 and Companies Ordinance, 1984 shall prevail.

The SECP has issued directive (vide SRO 431 (1) / 2007 dated 22 May 2007) that Islamic Financial Accounting Standard 2 (IFAS-2) shall be followed in preparation of the financial statements by Companies and Modarabas while accounting for Ijarah (Lease) transactions as defined by the said standard. The Modaraba has adapted the said standard.

2.2 Basis of measurement

These financial statements have been prepared under the historical cost convention except for the office premises which are carried at fair value.

2.3 Functional and presentation currency

These financial statements are presented in Pakistan Rupees which is also the Modaraba's functional currency. All financial information presented in Pakistan Rupees has been rounded to the nearest rupee.

3. Initial application of new standards, interpretations or amendments to existing standards and forthcoming requirements

3.1 Standards, interpretations and amendments to published approved accounting standards effective in 2015

The accounting policies adopted in the preparation of these financial statements are consistent with those of the previous financial year except as described below:

New / Revised Standards, Interpretations and Amendments

The Modaraba has adopted the following revised standards, amendments and interpretation of IFRSs which became effective for the current year:

IAS 19 - Employee Benefits – (Amendment)

- Defined Benefit Plans: Employee Contributions

IAS 32 - Financial Instruments: Presentation – (Amendments)

- Offsetting Financial Assets and Financial Liabilities.

IAS 36 - Impairment of Assets - (Amendment)

- Recoverable Amount Disclosures for Non-Financial Assets.

IAS 39 - Financial Instruments: Recognition and Measurement - (Amendment)

- Novation of Derivatives and Continuation of Hedge Accounting. IFRIC 21 - Levies.

Improvements to Accounting Standards Issued by the IASB

- IFRS 2 Share based Payment Definitions of vesting conditions
- IFRS 3 Business Combinations Accounting for contingent consideration in a business combination
- IFRS 3 Business Combinations Scope exceptions for joint ventures
- IFRS 8 Operating Segments Aggregation of operating segments.
- IFRS 8 Operating Segments Reconciliation of the total of the reportable segments' assets to the entity's assets
- IFRS 13 Fair Value Measurement Scope of paragraph 52 (portfolio exception)
- IAS 16 Property, Plant and Equipment- Revaluation method proportionate restatement of accumulated depreciation.
- IAS 38 Intangible Assets Revaluation method proportionate restatement of accumulated amortization
- IAS 24 Related Party Disclosures Key management personnel
- IAS 40 Investment Property- Interrelationship between IFRS 3 and IAS 40 (ancillary services)

The adoption of the above amendments, revisions, improvements to accounting standards and interpretations did not have any effect on the financial statements.

3.2 New / revised accounting standards, amendments to published accounting standards, and interpretations that are not yet effective

The following amendments and interpretations with respect to the approved accounting standards as applicable in Pakistan would be effective from the dates mentioned below against the respective standard or interpretation:

Standard or Interpretation	Effective date (annual periods Beginning on or after)
IFRS 10 - Consolidated Financial Statements	01 January 2015
IFRS 10 - Consolidated Financial Statements, IFRS 12 Disclosure of Interests in Other Entities and IAS 27 Separate Financial Statements – Investment Entities (Amendment)	01 January 2016
IFRS 10 - Consolidated Financial Statements, IFRS 12 Disclosure of Interests in Other Entities and IAS 27 Separate Financial Statements – Investment Entities: Applying the Consolidation Exception (Amendment)	
IFRS 10 - Consolidated Financial Statements and IAS 28 Investment in Associates and Joint Ventures - Sale or Contribution of Assets between an Investor and its	01 January 2016
Associate or Joint Venture (Amendment)	01 January 2016
IFRS 11 - Joint Arrangements	01 January 2015
IFRS 11 - Joint Arrangements Accounting for Acquisition of Interest in Joint Operation (Amendment)	01 January 2016
IFRS 12 - Disclosure of Interests in Other Entities	01 January 2015
IFRS 13 - Fair Value Measurement	01 January 2015
IAS 1 - Presentation of Financial Statements - Disclosure Initiative (Amendment)	01 January 2016
IAS 16 - Property, Plant and Equipment - Clarification of Acceptable Method of Depreciation (Amendment)	01 January 2016
IAS 38 - Intangible assets - Clarification of Acceptable Method of Amortization (Amendment)	01 January 2016
IAS 41 - Agriculture - Bearer Plants (Amendment)	01 January 2016
IAS 27 - Separate Financial Statements - Equity Method in Separate Financial Statements (Amendment)	01 January 2016



The Company expects that the adoption of the above amendments and interpretation of the standards will not affect the Company's financial statements in the period of initial application.

In addition to the above standards and interpretations, amendments to various accounting standards have also been issued by the IASB. Such improvements are generally effective for accounting periods beginning on or after 01 July 2016. The Company expects that such improvements to the standards will not have any impact on the Company's financial statements in the period of initial application.

Further, following new standards have been issued by IASB which are yet to be notified by the SECP for the purpose of applicability in Pakistan.

Standard or Interpretation	IASB Effective date (annual periods Beginning on or after)
IFRS 9 - Financial Instruments: Classification and Measurement	01 January 2018
IFRS 14 - Regulatory Deferral Accounts	01 January 2016
IFRS 15 - Revenue from Contracts with Customers	01 January 2017

4. SIGNIFICANT ACCOUNTING POLICIES

4.1 Tangible fixed assets

Assets in own use

Fixed assets except freehold land and office premises are stated at cost less accumulated depreciation and any identified impairment loss. Freehold land is stated at cost less any identified impairment loss. Office premises is stated at revalued amount, being its fair value at the date of the revaluation less any subsequent accumulated depreciation and subsequent accumulated impairment losses.

Depreciation on all fixed assets is charged to profit on "straight line method", so as to write off the historical cost of an asset over its estimated useful life at annual rates mentioned in note 5.

Residual values and the useful lives of the assets are reviewed at least at each financial year end and adjusted if impact on depreciation is significant.

The Modaraba assesses at each balance sheet date whether there is any indication that fixed asset may be impaired. If such indication exists, the carrying amounts of such assets are reviewed to assess whether they are recorded in excess of their recoverable amount. Where carrying values exceed the respective recoverable amount, assets are written down to their recoverable amounts and the resulting impairment loss is recognized in income currently. The recoverable amount is the higher of an asset's fair value less costs to sell and value in use. Where an impairment loss is recognized, the depreciation charge is adjusted in the future periods to allocate the asset's revised carrying amount over its estimated useful life.

Subsequent costs are included in the asset's carrying amount or recognized as a separate asset, as appropriate, only when it is probable that future economic benefits associated with the item will flow to the Modaraba and the cost of the item can be measured reliably. All other repair and maintenance costs are charged to income during the period in which they are incurred.

The gain or loss on disposal or retirement of an asset represented by the difference between the sale proceeds and the carrying amount of the asset is recognized as an income or expense.

Ijarah Assets

Assets leased out under Ijarah are stated at cost less accumulated depreciation and accumulated impairment losses, if any. Assets under Ijarah are depreciated over the period of lease term. However, in the event the asset is expected to be available for re-ijarah, depreciation is charged over the economic life of asset using straight line basis.

Ijarah income is recognized on an accrual basis as and when the rental becomes due.

4.2 Impairment

The carrying amount of Modaraba's assets is reviewed at each balance sheet date to determine whether there is any indication of impairment. If any such indication exists, the asset's recoverable amount is estimated and impairment losses are recognized.

4.3 Cards and rooms

These are stated at cost less impairments, if any. The carrying amounts are reviewed at each balance sheet date to assess whether these are recorded in excess of their recoverable amounts, and where carrying value is in excess of recoverable amount, these are written down to their estimated recoverable amount.

4.4 Cash and cash equivalents

Cash and cash equivalents are carried in the balance sheet at cost. For the purpose of cash flow statement, cash and cash equivalents comprise cash in hand and cash with banks in current, savings and deposit accounts.

4.5 Financial instruments

Financial assets

Significant financial assets include short and long term investments, long term deposits, advances and receivables and cash and bank balances. Finances and receivables from clients are stated at their nominal value as reduced by provision for doubtful finances and receivables, while other financial assets are stated at cost except for investments, which have been revalued as per accounting policies.

Financial liabilities

Financial liabilities are classified according to the substance of the contractual arrangements entered into. Significant financial liabilities include short term borrowings, certificates of musharikah, deposits against lease arrangements, trade and other payables and dividends payable. Profit based financial liabilities are recorded at gross proceeds received. Other liabilities are stated at their nominal value.

Recognition and derecogniton

All the financial assets and financial liabilities are recognized at the time when the Modaraba becomes party to the contractual provisions of the instrument. Financial assets are derecognized when the Modaraba loses control of the contractual rights that comprise the financial assets. Financial liabilities are derecognized when they are extinguished i.e. when the obligation specified in the contract is discharged, cancelled or expires. Any gain or loss on derecogniton of the financial assets and financial liabilities is taken to income currently.

Offsetting of financial assets and financial liabilities

Financial assets and liabilities are offset and the net amount reported in the financial statements when there is a legally enforceable right to set off the recognized amounts and there is an intention to settle on net basis, or realize the asset and settle the liabilities simultaneously.

4.6 Provisions

Provisions are recognized when the Modaraba has a legal or constructive obligation as a result of past events, and it is probable that an outflow of resources embodying economic benefits will be required to settle the obligation and a reliable estimate of the amount can be made. Provisions are reviewed at each balance sheet date and are adjusted to reflect the current best estimate.

4.7 Staff retirement benefit

Defined contribution plan

The Modaraba operates a recognized provident fund for all eligible employees. Equal monthly contributions @ 8.33% of the basic salary are made to the fund both by the Modaraba and employees.

4.8 Provision against non performing financing (Suspense income)

The Modaraba reviews its overdue Ijarah rentals at each reporting date to assess whether provision should be recorded in profit and loss account, in addition to the mandatory provisions required in accordance with the Prudential Regulations issued by the SECP. In particular, judgment by management is required in the estimation of the amount and the timing of future cash flows when determining the level of provision required. Such estimates are based on assumptions about a number of factors and actual results may differ, resulting in future changes to the provisions.

4.9 Revenue recognition

ljarah

Ijarah rentals are recognized as income on accrual basis, as and when rentals become due. Documentation charges, front-end fee and other Ijarah income are recognized as income on receipt basis. Unrealized lease income pertaining to non-performing leases is held in suspense account, where necessary, in accordance with the requirements of the Prudential Regulations.

Morabaha transaction

Profit on morabaha transaction is recognized over the period the payment becomes due. The unearned portion is reflected as deferred morabaha revenue.

Musharikah Finance

Profit on musharikah arrangement is recognized under the effective profit rate based on the amount outstanding.

Return on bank deposits are recognized on accrual basis, using the effective profit rate method.

Capital gain or losses on sale of investment

Capital gain / loss on investment is recognized on sale of the respective investments.

Dividend income

Dividend income is recognized when the right to receive payment is established.

Commission income

Commission income is recognized on accrual basis.

4.10 Trade date accounting

All 'regular way' purchases and sales of quoted equity securities are recognized on the trade date i.e. the date that the Modaraba commits to purchase/sell the asset. 'Regular way' purchases or sales of quoted investments require delivery within three working days after the transaction date as per stock exchange regulations.

4.11 Ijarah rentals and Musharikah investments

Ijarah rentals and Musharikah investments are stated net of provision and suspense income. Provision is recognized for Ijarah rentals receivable and musharikah investment, in accordance with the Prudential Regulations for Modarabas issued by Securities and Exchange Commission of Pakistan (SECP). Bad debts are written-off when identified.

4.12 Finance arrangements including Certificates of Musharikah

These are carried on the balance sheet at principal amount.

Profits on these arrangements are recognized as expense in the period in which they incurred.

Profit on Musharikah finance is accounted for on the basis of the projected rate of profit. The effect of adjustments, if any, between actual rate and projected rate of profit is accounted for at the end of each year after determination of the actual rate.

4.13 Profit distribution and appropriations

Profit distribution and appropriation to reserves are recognized as liability in the financial statements in the period in which these are approved. Transfer to statutory reserve and any of the mandatory appropriations, as may be required by law, are recognized in the period to which these relate.

4.14 Taxation

Current

Provision for current taxation is made on taxable income at the prevailing rates of tax after taking into account tax credits available, if any. The income of non-trading modarabas is exempt from tax provided that not less than 90% of their profits are distributed to the certificate-holders.

Deferred

The Modaraba accounts for deferred taxation using the liability method arising between the amounts attributed to assets and liabilities for financial reporting purposes and financial statements used for taxation purposes. However, deferred tax liability has not been provided in these financial statements as the management believes that the timing differences will not reverse in the foreseeable future due to the fact that the Modaraba intends to continue availing the tax exemption.

4.15 Morabaha Investments

Morabaha investments are stated net of provision. Provision is recognized for Morabaha Investments in accordance with the Prudential Regulations for Modarabas issued by the Securities and Exchange Commission of Pakistan. Bad debts are written off when identified.

Morabaha receivable are recorded by the Modaraba at the invoiced amount and disclosed as such in the balance sheet.

Purchase and sales under Morabaha and the resultant profit are accounted for on the culmination of Morabaha transaction.

The profit on that portion of sales revenue not due for payment are deferred by accounting for a debit to "Unearned Morabaha Income" account with the corresponding credit to "Deferred Morabaha Income" account and shown in the balance sheet as a liability.

5 Tangible fixed assets

5.1 Ijarah assets						2 0	2015							
		COST	.			DEPRECIATION	ATION			IMPAIR	IMPAIRMENT	Ä	NET BOOK VALUE	J.
Description	As at 1 July 2014	Additions Transi	Transfer	As at 30 June 2015	As at 1 July 2014	Charge for the year	Transfer	As at 30 June 2015	As at 1 July 2014	Charge for the year	Transfer Note 14.3.1	As at 30 June 2015	As at 30 June 2015	Depreciation Rate - %
Plant and machinery	1,437,084,966	1,437,084,966 805,000 (395,503,855) 1,042,386,111 1,134,381,205 109,805,497 (370,423,251) 873,763,451 50,963,840	95,503,855)	1,042,386,111	1,134,381,205	109,805,497	(370,423,251)	873,763,451	50,963,840		13,495,341 (14,815,153)	49,644,028 118,978,632 As per term	118,978,632	As per term
Vehicle	220,129,146	220,129,146 31,747,000 (73,229,000)		178,647,146	178,647,146 120,110,498	34,970,568	34,970,568 (62,200,680) 92,880,386	92,880,386	1,104,397	3,285,000	3,285,000 (3,285,000)	1,104,397	84,662,363	1,104,397 84,662,363 As per term
Cessna aircraft	13,552,604	•	'	13,552,604	13,552,604	'	1	13,552,604	,	1	1	'	1	As per term
Consumer products	6,333,861	1	(6,333,861)	1	5,658,484	'	(5,658,484)	1	,	1	1	'	1	- As per term
	1,677,100,577	,677,100,577 32,552,000 (475,066,716) 1,234,585,861 1,273,702,791 144,776,065 (438,282,415) 980,196,441 52,068,237	75,066,716) 1,	,234,585,861	1,273,702,791	144,776,065	(438,282,415)	980,196,441	52,068,237	16,780,341 (18,100,153)		50,748,425 203,640,995	203,640,995	
						2 0	2 0 14							ı
		COST	E.			DEPRECIATION	ATION			IMPAIF	IMPAIRMENT	Ä	NET BOOK VALUE	UE
Description	Asat	Additions Transf	Transfer	As at	As at	Charge	Transfer	As at	Asat	Charge	Transfer	Asat	Asat	Depreciation
	1 July			30 June	1 July	for the		30 June	1 July	for the	Note	30 June	30 June	Rate - %
	2013			2014	2013	Vear		2014	2013	Vear	14.3.1	2014	2014	

5.1.Transfers represent the assets disposed through negotiation after expiry/termination of ljarah. However, in view of large number of disposals, detail of each disposal has not been given.

1,843,081,606 52,097,000 (218,078,029) 1,677,100,577 1,277,716,244 180,287,991 (184,301,444) 1,273,702,791 45,805,769 14,234,934 (7,972,466) 52,068,237 351,329,549

13,552,604

63,780

6,333,861 5,594,704

13,552,604

Cessna aircraft

- 13,552,604 13,552,604

50,963,840 251,739,921 As per term 1,104,397 98,914,251 As per term

(6,217,053)

12,844,903

44,335,990

35,083,374 (66,720,764) 120,110,498

1,571,662,695 10,094,500 (144,672,229) 1,437,084,966 1,106,821,048 145,140,837 (117,580,680) 1,134,381,205

251,532,446 42,002,500 (73,405,800) 220,129,146 151,747,888

675,377 As per term



5.2 Assets in own use

ı		1905	5	2015		MOITA IORIGIA			YOU HE	
		3	<u>-</u>		5				VALUE	
Description	As at 1 July 2014	Additions	Disposal / Adjustment	As at 30 June 2015	As at 1 July 2014	Charge for the year	Disposal / Adjustment	As at 30 June 2015	As at 30 June 2015	Depreciation Rate - %
Office equipment	2,836,173	267,100	ı	3,103,273	2,419,582	310,976	ı	2,730,558	372,715	15% & 30%
Furniture and fixtures	869,542	1	1	869,542	456,501	118,486	1	574,987	294,555	15%
Vehicles	1,556,988	006'69	(2,800)	1,624,088	1,061,701	318,231	(2,800)	1,377,132	246,956	20
Leasehold improvement	4,075,752	1	(4,075,752)	1	4,075,752	1	(4,075,752)	•	•	As per term
I	9,338,455	337,000	(4,078,552)	5,596,903	8,013,536	747,693	(4,078,552)	4,682,677	914,226	
I				2014	4					
I		COST	ST		10	DEPRECIATION			NET BOOK	
Description	As at 1 July 2013	Additions	Disposal / Adjustment	As at 30 June 2014	As at 1 July 2013	Charge for the year	Disposal	As at 30 June 2014	As at 30 June 2014	Depreciation Rate - %
Office premises	20,384,114	1	(20,384,114)	1	7,061,453	561,364	(7,622,817)	1	1	10%
Office equipment	3,081,145	86,400	(331,372)	2,836,173	2,292,577	403,891	(276,886)	2,419,582	416,591	15% & 30%
Furniture and fixtures	1,527,116	202,140	(859,714)	869,542	1,005,172	153,800	(702,471)	456,501	413,041	15%
Vehicles	4,386,701	ı	(2,829,713)	1,556,988	3,176,760	504,568	(2,619,627)	1,061,701	495,287	20%
Leasehold improvement	4,075,752	ı	ı	4,075,752	3,034,606	1,041,146	ı	4,075,752	ı	As per term
1 1	33,454,828	288,540	288,540 (24,404,913)	9,338,455	16,570,568	2,664,769	(11,221,801)	8,013,536	1,324,919	

6	Intangible assets	Note	2015 Rupees	2014 Rupees
	Trading Rights Entitlement Certificate Room at Lahore Stock Exchange	6.1 6.2	26,648,757 9,000,000	26,648,757 9,000,000
			35,648,757	35,648,757
	Less: Impairement		<u>(26,648,757)</u> 9,000,000	<u>(26,648,757)</u> 9,000,000
	Computer software	6.3	-	258,858
			9,000,000	9,258,858

- **6.1** This represents Trading Rights Entitlement Certificates (TREC) received against membership card pursuant to demutualization of the Lahore Stock Exchange (LSE).
- 6.2 As per the requirements of Stock Exchange (Corporatization, Demutualization and Integration) Act 2012, the Modaraba was required to either register itself as broker or transfer / sell TREC within 2 years from the date of demutualization i.e. 27 August 2014. The management plans to use the TREC for its brokerage business and had accordingly applied to LSE for registration as broker before the lapse of the said period which was declined subsequently. The management is in process of filling a writ petition against the said order in Lahore High Court.

		Note	2015 Rupees	2014 Rupees
6.2.1	Movement of Impairment		Rupees	Nupees
	Opening balance		26,648,757	-
	Impairment charged during the year		-	26,648,757
	Closing balance		26,648,757	26,648,757
Comp	outer software			
	arrying value as at 01 July tization charged	27	258,858 (258,858)	517,716 (258,858)
Balan	nce as at 30 June (NBV)		-	258,858

20%

20%

6.3

Rate of amortization



	Grace Correling value	Note	2015 Rupees	2014 Rupees
	Gross Carrying value Cost Accumulated amortization		1,295,000 (1,295,000)	1,295,000 (1,036,142)
	Net book value		<u>-</u>	258,858
7	Shares- available for sale			
	Lahore Stock Exchange Limited Gain on remeasurement	7.1	9,351,243 464,856	9,351,243
			9,816,099	9,351,243

7.1 This represents 843,975 shares of Lahore Stock Exchange Limited at Rs. 10 each with a total face value of Rs. 8,439,750. Out of total shares issued by LSE, the Modaraba has received 40% equity shares i.e 337,590 shares in CDC account. The remaining 60% shares have been transferred to CDC sub account in Modaraba's name under the LSE's participant with the CDC which will remain blocked until these are divested / sold to strategic investors, general public and financial institutions and proceeds are paid to the Modaraba.

In absence of active market, these have been measured at breakup value determined on the basis of financial statements of LSE for the year ended 30 June 2014.

		Note	2015 Rupees	2014 Rupees
8	Long term musharikah investment - secured			
	Musharikah investment Less:	8.1	141,219,665	137,814,212
	Current portion of long term musharika investment Provision against musharikah investment	13 8.2	(85,256,887) (13,709,526)	(70,278,925) (6,109,619)
			42,253,252	61,425,668

8.1 The profit charged on these facilities ranged from 10.00% to 20.00% per annum (2014: 10.00% to 18.27% per annum). These facilities are secured by way of personal guarantees and mortgage of properties.

	8.2	Impairment loss on musharikah investment	Note	2015 Rupees	2014 Rupees
		Opening balance		6,109,619	17,234,229
		Additions during the year			
		Specific provision General provision		2,599,907 5,000,000	2,664,890
		Reversed during the year		7,599,907 -	2,664,890 (13,789,500)
		Closing balance		13,709,526	6,109,619
9	Lon	g term morabaha investment - secured			
		g term morabaha investment : Unearned morabaha income	9.1 9.2	104,735,408 19,495,915	8,800,000
	Less	s: Current maturity	13	124,231,323 (35,458,878) 88,772,445	8,800,000 - 8,800,000
	Less	s: Provision for doubtful morabaha investment	9.3	(8,800,000)	(8,800,000)
	Long	g term morabaha investment net		79,972,445	
	91	These are secured against mortgage of prop	arties by	nothecation and r	alodge of stocks

^{9.1} These are secured against mortgage of properties, hypothecation and pledge of stocks, personal guarantees and demand promissory notes. The rate of profit on morabaha finances ranges from 13.64% to 15% per annum (2014: Nil.).

9.2 These represent receivables against morabaha transactions on deferred payment basis at a specified profit margin.

	9.3	Provision for doubtful morabaha investm	Note ent	2015 Rupees	2014 Rupees
		Opening balance Charge during the year		8,800,000 -	8,800,000
		Closing balance		8,800,000	8,800,000
10	Long	term deposits			
	_	term deposits : Current maturity of long term deposits	14	498,944 (106,444)	498,944 (306,444)
				392,500	192,500

11 Deferred tax

This represents deferred tax asset created against brought forward losses and Alternate Corporate Tax (ACT) available for use in future. The management is confident that sufficient taxable profits will be available to set off these losses. Further, the management does not intend to avail exemption under clause 100 of Part 1 Second Schedule to the Income Tax Ordinance, 2001.

12	Short term morabaha investment - secured	Note	2015 Rupees	2014 Rupees
	Short term morabaha investment Add: Unearned morabaha income	12.1 12.2	485,709,199 936,942	612,839,518 4,344,028
			486,646,141	617,183,546
	Less: Provision for doubtful morabaha investment	12.3	(237,699,881)	(238,617,643)
	Short term morabaha investment net		248,946,260	378,565,903

- **12.1** These are secured against mortgage of properties, hypothecation and pledge of stocks, personal guarantees and demand promissory notes. The rate of profit on morabaha finances ranges from 10.75% to 22.99% per annum (2014: 10.75% to 22.99% per annum).
- **12.2** These represent receivables against morabaha transactions on deferred payment basis at a specified profit margin.

	12.3 Provision for doubtful morabaha inve	Note estment	2015 Rupees	2014 Rupees
	Opening balance		238,617,643	324,504,593
	Addition during the year Reversal during the year		- (917,762)	4,543,089 (90,430,039)
			(917,762)	(85,886,950)
	Closing balance		237,699,881	238,617,643
13	Current maturity of long term investments			
	Musharikah investment Morabaha investment	8 9.3	85,256,887 35,458,878	70,278,925
			120,715,765	70,278,925

				Note	2015 Rupees	2014 Rupees
14	Adva	ances,	deposits, prepayments and other re	ceivables		
	Mor		vable investment h investment	14.1 14.2	1,236,632 1,454,551	10,353,161 3,666,822
					2,691,183	14,019,983
	Prep Adva	aymen ances	l receivables ts turity of long term deposits	14.3 10	288,535,659 476,551 3,940,662 106,444	296,406,472 297,446 122,250 306,444
	Othe	er recei	vables		49,244,843	51,009,773
	Less	: Provis	sion for non performing assets	14.4	344,995,342 (7,810,204)	362,162,368 (9,453,203)
					337,185,138	352,709,165
	14.1	Moral	baha profit receivable			
		Moral	oaha profit receivable		31,300,714	47,900,339
		Less:	Income transferred to suspense	14.1.1	(30,064,082)	(37,547,178)
					1,236,632	10,353,161
		14.1.1	Income transferred to suspense			
			Opening balance Reversals during the year Suspension written off	25.2	37,547,178 (2,708,760) (4,774,336)	40,372,215 (2,825,037) -
			Closing balance		(30,064,082)	37,547,178
	14.2	Mush	arikah profit receivable			
			arikah profit receivable Income transferred to suspense	14.2.1	13,967,949 (12,513,398)	12,500,210 (8,833,388)
					1,454,551	3,666,822
		14.2.1	•			
			Opening balance Addition during the year Suspension written off	25.3	8,833,388 3,680,010 -	20,825,928 2,408,089 (14,400,629)
			Closing balance		12,513,398	8,833,388
	14.3	ljarah	n rental receivables			
		•	rental receivables Income transferred to suspense	14.3.1	485,019,302 (196,483,643)	476,042,886 (179,636,414)
					288,535,659	296,406,472
Report	t 2015 <i>i</i>	/ _{Page 38}				



		Note	2015 Rupees	2014 Rupee
14.3.1	Income transferred to suspense			
	Opening balance Additions during the year Transfers during the year Write off during the year Reversals during the year	25.1 25.1	179,636,414 7,435,511 18,100,153 (3,699,156) (4,989,279)	162,040,315 14,014,829 7,972,466 - (4,391,196)
	Closing balance		196,483,643	179,636,414

14.3.2 Future Ijarah rentals receivable

Aggregate amount of future Ijarah rentals receivable on the basis of agreements executed upto 30 June 2015 are as follows:

		Note	2015 Rupees	2014 Rupee
	Up to one year Above one year and up to five year		66,761,735 47,158,279	157,518,919 122,175,652
			113,920,014	279,694,571
14.4	Provision for non performing assets			
	Opening balance		9,453,203	12,006,031
	Additions during the year Write off during the year Reversed during the year		- (1,453,118) (189,881)	592,016 (2,745,843) (399,001)
			(1,642,999)	(2,552,828)
	Closing balance		7,810,204	9,453,203

15	Cash and bank balances	Note	2015 Rupees	2014 Rupee
	Cash at banks Current accounts Deposit accounts Savings accounts Current account with State Bank of Pakistan	15.1 15.2 & 15.3 15.3 15.4	51,814,711 10,000,000 50,073,401 1,041	31,096,561 33,000,000 57,067 7,700
			111,889,153	64,161,328
	Cash in hand		21,001	4,508 64,165,836

- **15.1** The balance of Rs. 50.3 million (2014: Rs. 1.208 million) is maintained with The Bank of Punjab (the holding Company of the Modaraba's Management Company).
- **15.2** Under the terms and condition for the issuance of certificates of musharikah (both long and short term), the Modaraba is required to maintain a Redemption Reserve Fund equal to at least 5% of the contribution received, which may be utilized for redemption purposes. The balance has been placed in liquid, shariah compliant instruments to comply with the requirement.
- **15.3** The rate of profit on deposit and saving accounts ranges between 5% to 9.25% per annum (2014: 6% to 9.25% per annum).
- **15.4** This account has been opened for payment of online charges of the Credit Information Bureau of State Bank of Pakistan.

16	Certificate capital	2015 Rupees	2014 Rupee
	Authorized certificate capital 50,000,000 modaraba certificates of Rs.10 each	500,000,000	500,000,000
	Issued, subscribed and paid-up certificate capital 20,000,000 modaraba certificates of Rs. 10 each fully paid up in cash	200,000,000	200,000,000
	14,020,000 modaraba certificates of Rs. 10 each issued as fully paid bonus certificates	140,200,000	140,200,000
		340,200,000	340,200,000

16.1 As at 30 June 2015, The Punjab Modaraba Services (Private) Limited (the management company) held 13,320,694 (2014: 13,320,694) certificate each.



17	Reserves	Note	2015 Rupees	2014 Rupee
	Capital reserve			
	Statutory reserve	17.1	198,613,109	151,347,397
	Revenue reserves			
	Accumulated loss		(368,096,223)	(398,816,791)
			(169,483,114)	(247,469,394)

17.1 This represents profit set aside to comply with the Prudential Regulations for Modarabas issued by Securities and Exchange Commission of Pakistan requiring Modaraba to transfer not less than 20% and not more than 50% of its profits after tax in such manner that reserves equal 100% of the paid up capital. Thereafter a sum not less than 5% of the profit after tax is to be set aside.

		Note	2015	2014
10	Consultant demonstra		Rupees	Rupee
18	Security deposits Long term security deposits against ljarah Less: Current maturity of security deposits	18.1 20	143,210,241 (51,397,830)	172,542,553 (60,410,480)
			91,812,411	112,132,073

18.1 This includes security deposit amounting to Rs. 82.7 million (2014: Rs. 82.7 million) against those ljarah where the customers have defaulted payment of rentals and the Modaraba has filed suits for recovery. The Modaraba expects the settlement of these security deposits after one year subject to the decision of court cases and therefore classified these security deposits as long term.

		Note	2015 Rupees	2014 Rupee
19	Long term musharikah finance secured			
	Opening balance		896,953,577	971,664,436
	Additions during the year		424,929,125	1,314,048,162
	Less: Paid during the year		(587,749,489)	(1388,759,021)
			(162,820,364)	(74,710,859)
		19.1	734,133,213	896,953,577

19.1 The Modaraba has availed musharikah finance facilities from The Bank of Punjab having approved limits of Rs. 1,060 millions (2014: Rs. 1,060 million) maturing latest by 31 July 2017. These facilities are secured by way of first pari passu charge over present and future fixed assets of Modaraba for amount of Rs. 860 million and first pari passu charge over present and future current assets of Modaraba for an amount of Rs. 1,040 million. The estimated share of profit payable on musharikah facilities is 7.5% per annum (2014: 7.5% per annum).

20 Current maturity of non current liabilities	Note	2015 Rupees	2014 Rupee
Security deposits	18	51,397,830	60,410,480
		51,397,830	60,410,480
21 Redeemable capital - participatory and unsec	cured		
Opening balance Issued during the year		100,000,000	301,000,000
Less: Redeemed during the year		-	(201,000,000)
Closing balance	21.1	100,000,000	100,000,000
21.1 The share of profit payable is 7.5% per and	num (2014: 7. Note	5% per annum). 2015	2014
		Rupees	Rupee
22 Profit payable			
Musharikah finances Redeemable capital		12,257,753 607,091	17,168,673 506,012
		12,864,844	17,674,685
23 Trade and other payables			
Accrued expenses Ijarah participation money Tax deducted at source Advances against Ijarah / Morabaha / Mushari Management fee payable Other payables	kah 23.1	533,500 40,500 108,941 5,059,472 4,102,884 1,193,216	489,930 40,500 8,455 12,865,343 3,102,278 1,521,037
		11,038,513	18,027,543

23.1 These include Rs. Nil (2014: Rs.476,750) charged as penalty at the rate of Rs. 0.05 per thousand rupees on daily product basis on amount not paid by the clients in time, as required by the provisions of morabaha agreements. This amount shall be utilized for charitable and religious purposes as recognized by the Shari'ah. During the year, penalties received from customers for delayed payments were paid as donations to the following entities:



	2015 Rupees	2014 Rupee
Shaukat Khanum Memorial Cancer Hospital Edhi Foundation Layton Rehmatullah Benevolent Trust Kaukab Mir Memorial Welfare Trust	26,000 26,356 26,000 -	75,000 241,363 315,000 75,000
	78,356	706,363

24 Contingencies and commitments

24.1 Contingencies

- 24.1.1 The assessing officer, while finalizing assessments for the years 1997-98 and 1998-99, made add backs out of profit and loss account. The Modaraba had filed an appeal before the Commissioner of Income Tax (Appeals) (CIT-(A)), who rejected the appeals. The Modaraba filed an appeal, against the order of CIT-(A), before the honorable Income Tax Appellate Tribunal, which has been decided in favor of Modaraba, however Income Tax Department has filed appeal before honorable Lahore High Court. Modaraba management company expects a favourable outcome of the case.
- 24.1.2 Additional Commissioner Inland Revenue (ACIR) issued order under section 122 (5A) of the Income Tax Ordinance, 2001, (the Ordinance) for tax year 2003 while rejecting the exemption claimed from tax under Clause 100 of Part I of Second Schedule to the Ordinance and made additions on account of provision for bad debts, which resulted in a tax liability of Rs. 27,410,608. The Modaraba filed a rectification application under section 221 of the Ordinance for reducing the tax rate from 35% to 25%, resultantly the rectification order passed by the tax department and reduced the tax liability to Rs. 14,580,110. The Modaraba also filed an appeal before the CIR (Appeals) for tax year 2003 against the order of ACIR. In this regard, after hearing of the appeal, the CIR (Appeals) by accepting the claim of exemption has issued a favorable order to the Modaraba while deleting the tax liability of Rs. 14,580,110 vide order No. 31 dated 27 June 2009. The income tax department has filed an appeal before Appellate Tribunal Inland Revenue against the order of CIR (Appeals) which is pending for adjudication. Modaraba management company expects a favourable outcome of the case.
- 24.1.3 Additional Commissioner Inland Revenue (ACIR) issued order under section 122 (5A) of the Income Tax Ordinance, 2001, (the Ordinance) for tax year 2005 while rejecting the exemption claimed from tax under Clause 100 of Part I of Second Schedule to the Ordinance in an arbitrary manner and assessing the taxable income at Rs. 49,845,335 and tax liability at Rs. 17,667,886. The Modaraba filed a rectification application under section 221 of the Ordinance for reducing the tax rate from 35% to 25%. Further, the Modaraba filed an appeal before the CIR (Appeals) for tax year 2005 against this order. In this regard, after hearing of the appeal, the CIR (Appeals) by accepting the claim of exemption issued a favorable order to the Modaraba while deleting the tax liability of Rs. 17,667,886. The income tax department has filed an appeal before Appellate Tribunal Inland Revenue against the order of CIR (Appeals) which is pending for adjudication. Modaraba management company expects a favourable outcome of the case.

24.1.4 Legal suits against Modaraba

Suit for rendition of account Rs. 22.5 million filed by a defaulter against the Modaraba. The management is of the view that case has no merit and would be disposed off in favor of the Modaraba.

24.2 Commitments

24.2.1 Musharikah commitments approved but not disbursed as on balance sheet date amount to Rs. 11.475 million (2014 : Nil).

25	•	rating income	Note	2015 Rupees	2014 Rupee
	25.1	Ijarah rentals			
		Ijarah income Less: Rentals suspended Add: Reversal of rentals suspended	14.3.1 14.3.1	163,283,467 (7,435,511) 4,989,279	232,069,165 (14,014,829) 4,391,196
		Total income from Ijarah		160,837,235	222,445,532
	25.2	Profit on Morabaha investment			
		Morabaha investment Add: Reversals of suspension	14.1.1	12,141,480 2,708,760	22,085,896 2,825,037
		Total income from Morabaha investment		14,850,240	24,910,933
	25.3	Profit on Musharikah investment		_	
		Musharikah investment Less: Suspension	14.2.1	10,961,105 (3,680,010)	18,294,761 (2,408,089)
		Total Income from Musharikah investment		7,281,095	15,886,672
	25.4	Gain on disposal of fixed assets			
		Gain on disposal of owned assets Gain on disposal of Ijarah assets	25.4.1	- 156,551,479	18,412,886 4,378,558
		Total gain on disposal of assets		156,551,479	22,791,444

25.4.1 This includes Rs.155,712,000 received being Modaraba's share on sale of assets through Court.



26	Other income	Note	2015 Rupees	2014 Rupees
	Income from financial assets Profit on bank deposits		1,320,934	1,326,882
	Income from other than financial assets Processing fee Creditor written back Miscellaneous income		9,676,524 - 2,687,743	2,700,821 2,434,494 5,038,196
	inscettaneous income		12,364,267	10,173,511
			13,685,201	11,500,393
27	Operating expenses	Note	2015 Rupees	2014 Rupees
	Salaries, wages and other benefits Depreciation on fixed assets - owned Amortization of computer software Travelling and conveyance Legal and professional Printing and stationery Insurance Fee and subscription Auditors' remuneration Repair and maintenance Vehicle running and maintenance Power and utilities Entertainment Advertisement Telephone and postage Corporate expenses Rent, rates and taxes Security charges Miscellaneous	27.1 5.2 6.3	11,435,329 747,693 258,858 117,960 840,895 629,670 212,753 1,014,825 480,000 176,644 1,473,408 47,474 257,268 158,996 380,537 612,915 92,287 132,932 343,464 19,413,908	11,494,655 2,664,769 258,858 154,448 2,330,016 631,810 171,822 2,001,690 502,500 651,164 1,807,026 103,967 226,309 123,300 482,854 46,605 213,647 168,360 130,463

^{27.1} Salaries and other benefits include Rs. 0.315 million (2014: Rs.0.459 million) on account of provident fund contribution.

	27.2	Auditors' remuneration	2015 Rupees	2014 Rupee
		Audit fee	250,000	250,000
		Half yearly review and others	200,000	200,000
		Out of pocket expenses	30,000	52,500
			480,000	502,500
28	Fina	nce cost		
	Profi	t on musharikah finances	55,627,668	69,515,738
	Profi	t on redeemable capital	7,499,997	17,433,009
	Bank	and other charges	42,911	23,263
			63,170,576	86,972,010

29 Management fee

Management fee is payable to Punjab Modaraba Services (Private) Limited. This has been calculated at 4% of profit before tax (2014: 5%).

30	Taxation		2015 Rupees	2014 Rupees
	Current tax - Current year		16,739,766	10,020,359
	DeferredRelating to origination and reversal of temporary differences		(12,801,978)	(25,373,531)
			3,937,788	(15,353,172)
31	Earning per certificate - basic and diluted			
	Profit for the year	Rupees	94,531,424	74,296,458
	Weighted average number of ordinary certificates	Numbers	34,020,000	34,020,000
	Earning per certificate	Rupees	2.78	2.18

32 Transactions with related parties

The related parties and associated undertakings comprise of The Bank of Punjab and Punjab Modaraba Services (Private) Limited. Transactions with related parties and associated undertakings other than remuneration and benefits to key management personnel under the term of employment are as follows:

				2015 Rupees	2014 Rupees
	32.1	Balance outstanding at the end of peri	od	Каросо	rapees
		32.1.1 The Bank of Punjab (Holding com Modaraba's Management Company)	pany of the		
		Musharikah finances Profit payable on musharikah finances Net book value of the Ijarah assets give Ijarah security deposits Certificates of musharikah Profit payable on certificates of mushar		734,133,213 12,257,753 s 1,694,118 902,230 100,000,000 607,091	896,953,577 17,168,673 1,694,118 902,230 100,000,000 506,012
	32.2	Transactions during the year			
	32.2.	1 The Bank of Punjab (Holding company Modaraba's Management Company)	of the		
		Ijarah rentals income Profit charged on finances Profit charged on certificates of musha Sale proceeds on disposal of assets Transaction fee paid Assignment and transfer of loan portfo		1,244,616 55,627,668 7,499,997 - - -	1,283,610 69,515,738 17,433,009 17,249,237 1,000,000 76,137,000
33	Rem	uneration of officers and executives		2015	
			Officers	Other employees	Total
			Rupees	Rupees	Rupees
	Med Utili Prov	nuneration ical allowance ty allowance rident fund contribution enses reimbursed	8,517,477 599,968 599,968 310,695 1,092,090	266,592 19,044 19,044 10,451	8,784,069 619,012 619,012 321,146 1,092,090
		<u> </u>	11,120,198	315,131	11,435,329
		nber of employees at the year end rage number of employees during the year	14 ar 12	2 3	16 15

	Officers	2014 Other employees	Total
	Rupees	Rupees	Rupees
Remuneration	8,786,976	810,348	9,597,324
Medical allowance	551,090	35,860	586,950
Utility allowance	551,090	35,391	586,481
Provident fund contribution	421,264	38,592	459,856
Expenses reimbursed	264,044	-	264,044
_	10,574,464	920,191	11,494,655
Number of employees at the year end	6	2	8
Average number of employees during the year	ar 10	4	14

34 Financial instruments

The Modaraba has exposure to the following risks from its use of financial instruments:

- Credit risk
- Liquidity risk
- Market risk

The Board of Directors of the management company has overall responsibility for the establishment and oversight of Modaraba's risk management framework.

34.1 Credit risk

Credit risk is the risk that the counterparty to a financial instrument will cause a financial loss for the Modaraba by failing to discharge an obligation. The risk is generally limited to the carrying to principal amounts and accrued profit thereon, if any. The Company's policy is to enter into financial contracts in accordance with the internal risk management policies and the requirements of the Prudential Regulations. The carrying amount of the following financial assets represents the maximum credit exposure at the reporting date:

	2015 Rupees	2014 Rupees
Bank balances Musharikah investment	111,889,153 127,510,139	64,161,328 131,704,593
Morabaha investment	414,175,592	378,565,903
Advances, deposits and other receivables Long term deposits	336,602,143 498,944	351,685,579 498,944
	990,675,971	926,616,347

34.1.1 Bank balances

The Modaraba kept its surplus funds with banks having good credit rating. Currently the surplus funds are kept with banks having medium to long term rating from AAA to A and short term rating from A1+ to A1.

34.1.2 Description of Collateral held

The Modaraba's Ijarah are secured against Ijarah assets personal guarantees. In a few Ijarah additional collateral is also obtained in the form of mortgaged property.

Morabaha investments are secured by way of personal guarantees of the Directors, pledge of stocks, mortgage of properties and charge on the assets varying from case to case.

Musharikah investments are secured by way of personal guarantees and mortgage of properties.

34.1.3 Aging Analysis of Morabaha receivable

January Sis of Floradan	a receivable	20	015	
Past due	Carrying Amount	Amount on which no suspension recognized Ru	Amount on which suspension recognized pees	Suspension recognized
0 days 1 day - 179 days 180 days - 364 days 1 year - less than 2 year 2 year - less than 3 year 3 year or more	1,236,632 - - - - - -	1,236,632 - - - - - -	- - - - - 30,064,082	- - - - - 30,064,082
Total	1,236,632	1,236,632	30,064,082	30,064,082
Past due	Carrying Amount	Amount on which no suspension recognized	O14 Amount on which suspension recognized pees	Suspension recognized
O days 1 day - 179 days 180 days - 364 days 1 year - less than 2 year 2 year - less than 3 year 3 year or more	10,353,049 112 - - - -	10,353,049 112 - - -	- - - 402,950 - 37,144,228	- - - 402,950 - 37,144,228
Total	10,353,161	10,353,161	37,547,178	37,547,178

Suspension is recognized by the Modaraba on the basis of requirements given under the Prudential Regulations for Modarabas and subjective evaluation carried out on an ongoing basis.

34.1.4 Aging Analysis of Morabaha investment

	2015					
Past due	Carrying Amount	Amount on which no provision recognized	Amount on which provision recognized	provision recognized		
		Ru	pees			
O days 1 day -179 days 180 days- 364 days 1 year - less than 2 year 2 year - less than 3 year	- 117,747,361 12,136,945 - - -	- 117,747,361 12,136,945 - -	- - - - - - -	- - - - - -		
3 year or more	234,493,277	103,000,000	369,193,065	246,499,780		
Total	364,377,583	232,884,306	369,193,065	246,499,780		

	2014				
Past due	Carrying Amount	Amount on which no provision recognized	Amount on which provision recognized	provision recognized	
		Rup	ees		
0 days	137,280,262	137,280,262	-	-	
1 day-179 days	-	-	-	-	
180 days - 364 days	-	-	-	-	
1 year - less than 2 year	-	-	-	-	
2 year - less than 3 year	8,190,000	-	14,000,000	5,810,000	
3 year and above	233,095,641	80,750,000	380,809,163	241,607,643	
Total	378,565,903	218,030,262	394,809,163	247,417,643	

Provision is recognized by the Modaraba on the basis of provision requirements given under Prudential Regulations for Modarabas and subjective evaluation carried out on an ongoing basis.

34.1.5 Aging Analysis of Ijarah receivable

3 3 3 3		20)15	
Past due	Carrying Amount	Amount on which no suspension recognized	Amount on which suspension recognized	Suspension recognized
		Ru _l	oees	
O days 1 day -179 days 180 days - 364 days 1 year - less than 2 year 2 year - less than 3 years 3 year or more	11,703,691 3,164,240 10,134,452 22,151,378 68,872,041 172,509,853	11,703,691 3,164,240 9,203,410 16,737,203 51,243,468	931,042 5,414,175 10,949,818 179,188,608	931,042 5,414,175 10,949,818 179,188,608
Total	288,535,655	92,052,012	196,483,643	196,483,643



		20	14	
Past due	Carrying	Amount on	Amount on	Suspension
	Amount	which no suspension recognized	which suspension recognized	recognized
		Rup	ees	
0 days	9,070,639	9,070,639	_	-
1 day -179 days	25,366,950	22,328,032	3,038,918	3,038,918
180 days - 364 days	7,332,927	-	7,332,927	1,361,002
1 year - less than 2 year	37,563,838	-	37,563,838	2,877,999
2 year - less than 3 years	14,574,047	-	14,574,047	5,173,793
3 year or more	382,134,485	-	382,134,485	167,184,702
Total	476,042,886	31,398,671	444,644,215	179,636,414

Suspension is recognized by Modaraba on the basis of requirements given under the Prudential Regulations for Modarabas and subjective evaluation carried out on an ongoing basis.

2015

34.1.6 Aging Analysis of Musharikah receivable

Past due	Carrying Amount	Amount on which no suspension recognized	Amount on which suspension recognized	Suspension recognized
		Ru _l	oees	
0 days 1 day -179 days	601,681.98 59,104	601,682 59,104	-	- -
180 days - 364 days 1 year - less than 2 year 2 year - less than 3 year	- 793,766 -	- 793,766 -	1,027,843 3,862,150	1,027,843 3,862,150 -
3 year or more	-	-	7,623,405	7,623,405
	1,454,552	1,454,552	12,513,398	12,513,398
		20	014	
Past due	Carrying Amount	Amount on which no suspension recognized	Amount on which suspension recognized	Suspension recognized
		Ru _l	oees	
0 days 1 day -179 days	- 3,403,040	- 3,403,040	-	- -
180 days - 364 days 1 year - less than 2 year	- -	- -	-	-
2 year - less than 3 year 3 year or more	- 263,782	-	9,097,170	8,833,388
Total	3,666,822	3,403,040	9,097,170	8,833,388

Suspension is recognized by the Modaraba on the basis of requirements given under the Prudential Regulations for Modarabas and subjective evaluation carried out on an ongoing basis.

34.1.7 Aging Analysis of Musharikah investment

	2015					
Past due	Carrying Amount	Amount on which no provision recognized	o which recogni on provision			
		Ru _l	pees			
0 days 1 day - 179 days	62,806,005 3,475,567	62,806,005 3,475,567	-	-		
180 days -364 days	3,700,804	3,700,804	5,000,000	-		
1 year - less than 2 year 2 year - less than 3 year	43,227,611 -	43,227,611 -	-	-		
3 year or more	14,300,152	5,590,626	8,709,526	8,709,526		
Total	127,510,139	118,800,613	13,709,526	8,709,526		

Managements has subjectively provided Rs.5 million for its portfolio and plans to review the need for subjective provision on yearly basis.

	2014					
Past due	Carrying Amount	Amount on which no provision recognized Amount	Amount on which provision recognized	provision recognized		
		Rup	ees			
0 days	114,804,499	114,804,499	-	-		
1 day - 179 days	-	-	-	-		
180 days - 364 days	-	-	-	-		
1 year - less than 2 year	-	-	-	-		
2 year - less than 3 year	-	-	-	-		
3 year or more	16,900,094	-	23,009,713	6,109,619		
Total	131,704,593	114,804,499	23,009,713	6,109,619		

Provision is recognized by the Modaraba on the basis of provision requirements given under Prudential Regulations for Modarabas and subjective evaluation carried out on an ongoing basis.

34.1.8 The Modaraba manages credit risk and its concentration through diversification of activities to avoid undue concentration of risk with individuals, groups or specific industry segments. For this purpose, the Modaraba has established exposure limits for individuals and industrial sectors.

Break down of credit risk exposure by class of business as at 30 June 2015 is as follows:



	Assets	Morabaha	Musharikah	2015	
	ljarah	investment	investment	Total	% age
	Rupees	Rupees	Rupees	Rupees	3
Bank and NBFI's	882,744	-	-	882,744	0.13%
Textile Spinning and Composite	25,637,177	81,712,070	-	107,349,247	15.43%
Sugar and Allied	30,328,932	18,559,437	14,205,595	63,093,964	9.07%
Electric Goods	32,736,667	65,708,000	-	98,444,667	14.15%
Chemical and Pharmaceuticals	-	112,896,882	-	112,896,882	16.23%
Paper and Board	11,531,096	-	-	11,531,096	1.66%
Food and Allied	11,154,236	12,136,945	25,135,699	48,426,880	6.96%
Individuals	34,043,537	43,883,896	44,202,439	122,129,872	17.56%
Jute	-	-	-	-	0.00%
Oil and Gas	6,738,453	-	8,771,977	15,510,430	2.23%
Miscellaneous	49,450,478	-	31,450,236	80,900,714	11.63%
Aviation and transport	-	29,480,353	3,744,193	33,224,546	4.78%
Engineering, Steel & Construction	1,137,675	-	-	1,137,675	0.16%
Cement	-	-	-	-	0.00%
	203,640,995	364,377,583	127,510,139	695,528,717	100.00%
	Assets Leased out Rupees	Morabaha investment Rupees	Musharikah investment Rupees		% age
Banks and NBFI's	1,746,506	_	_	1,746,506	0.20%
Textiles spinning and composite	49,046,717	83,250,000	_	132,296,717	15.43%
Sugar and allied	91,229,450	21,809,437	_	113,038,887	13.19%
Electric goods	37,649,295	65,708,000	40,000,000	143,357,295	16.72%
Chemicals and Pharmaceuticals	-	116,306,035	-	116,306,035	13.57%
Paper and board	19,056,284	-	_	19,056,284	2.22%
Food and allied	19,498,060	14,585,818	33,766,720	67,850,598	7.91%
Individuals	47,103,538	43,082,232	7,537,873	97,723,643	11.40%
Jute	-	-	-	-	0.00%
Oil and Gas	9,553,825	_	9,000,000	18,553,825	2.16%
Miscellaneous	50,307,093	_	12,000,000	62,307,093	7.27%
Aviation and transport	-	29,480,353	29,400,000	58,880,353	6.87%
Engineering, Steel & Construction	12,472,866	_2, .00,000		12,472,866	1.45%
Cement Cement	13,665,915	-	-	13,665,915	1.59%
	351,329,549	374,221,875	131,704,593	857,256,017	100.00%

34.2 Liquidity risk

Liquidity risk is the risk that the Modaraba will encounter difficulty in meeting its financial obligations as they fall due. Liquidity risk arises because of the possibility that the Modaraba could be required to pay its liabilities earlier than expected or difficulty in raising funds to meet commitments associated with financial liabilities as they fall due. The Modaraba's approach to managing liquidity is to ensure, as far as possible, that it will always have sufficient liquidity to meet its liabilities when due, under both normal and stressed conditions, without incurring unacceptable losses or risking damage to the Modaraba's reputation. The following are the contractual maturities of financial liabilities, including interest payments:

		2015					
	Carrying Amount	Contractual cash flows	6 months or less	6 to 12 months	1 year to 2 years	2 years to 5 years	
			Rup		•		
Financial liabilities							
Redeemable capital	100,000,000	101,253,425	101,253,425	-	-	-	
Security deposits against Ijarah	143,210,241	143,210,238	127,081,038	1,418,550	6,915,850	7,794,800	
Musharikah finance	734,133,213	849,231,221	27,756,269	27,303,722	55,059,991	739,111,239	
Unclaimed profit	13,344,226	13,344,226	13,344,226	-	-	-	
Trade and other payable	11,038,513	11,038,513	11,038,513	-	-	-	
Markup payable	12,864,844	12,864,844	12,864,844	-	-	-	
	1,014,591,037	1,130,942,467	293,338,315	28,722,272	61,975,841	746,906,039	
			2014				
	Carrying Amount	Contractual cash flows	6 months or less	6 to 12 months	1 year to 2 years	2 years to 5 years	
			Rup	ees			
Redeemable capital	100,000,000	101,253,425	101,253,425	-	-	-	
Security deposits against ljarah	172,542,553	172,542,553	139,145,023	5,279,790	17,560,240	10,457,400	
Musharikah finance	896,953,577	1,104,850,212	33,912,217	33,359,301	67,271,518	970,307,176	
Unclaimed profit	12,123,172	12,123,172	13,596,259	-	-	-	
Trade and other payable	18,027,543	16,504,368	16,504,368	-	-	-	
Markup payable	17,674,685	17,674,685	17,674,685	-	-	-	
	1,217,321,530	1,424,948,415	322,085,977	38,639,091	84,831,758	980,764,576	

34.2.1 The contractual cash flows relating to the above financial liabilities have been determined on the basis of profit rates effective as at year end (and includes both principal and profit payable thereon). The rates of profit have been disclosed in notes 17,18 and 20 to these financial statements.

34.3 Market risk

Market risk is the risk that changes in market price, such as foreign exchange rates, interest rates and equity prices will affect the Modaraba's income or the value of its holdings of financial instruments. The Modaraba has adopted appropriate policies to minimize its exposure to this risk.

34.3.1 Interest rate risk

At the reporting date, the interest rate profile of Modaraba's significant interest bearing financial instruments and the periods in which they mature is as follows:



	2015	2014	2015	2014
	Effective i	nterest rate	Carryir	ng amount
	(Perc	entage)	(Ri	upees)
Financial assets				
Musharikah investment	10.00 - 20.00	10.00 - 18.27	127,510,139	131,704,593
Morabaha investment	10.75 - 22.99	10.75 - 22.99	414,175,592	378,565,903
Cash and bank balances	5.00 - 9.25	7.19 - 11.75	60,073,401	33,057,067
			601,759,132	543,327,563
Financial liabilities				
Redeemable Capital	7.5	7.5 - 10.2	100,000,000	100,000,000
Musharikah finances	7.5	7.5	734,133,213	896,953,577
			834,133,213	996,953,577

Cash flow sensitivity analysis for variable rate instruments

A change of 100 basis points in profit rates at the reporting date would have increased / (decreased) profit for the year by the amounts shown below. This analysis assumes that all other variables remain constant. The analysis is performed on the basis for 2015.

	Profit and loss 100 bps		
	Increase	Decrease	
As at 30 June 2015 Cash flow sensitivity-Variable rate financial assets Cash flow sensitivity-Variable rate financial liabilities	787,241 (1,501,440)	(787,241) 1,501,440	
Net effect	(714,199)	714,199	
	Profit and lo	ss 100 bps	
As at 30 June 2014	Profit and lo Increase	ss 100 bps Decrease	
As at 30 June 2014 Cash flow sensitivity-Variable rate financial assets Cash flow sensitivity-Variable rate financial liabilities			

The sensitivity analysis prepared is not necessarily indicative of the effects on profit for the year and assets / liabilities of the Modaraba.

34.3.2 Currency risk

As at 30 June 2015, there is no foreign exchange exposure on Modaraba's balance sheet.

34.4 Operational risk

Operational risk is the risk of direct or indirect loss arising from a wide variety of causes associated with the processes, technology and infrastructure supporting the Modaraba's operations either internally within the Modaraba or externally at the Modaraba's service

providers, and from external factors other than credit, market and liquidity risks such as those arising from legal and regulatory requirements and generally accepted standards of investment Management behavior. Operational risks arise from all of the Modaraba's activities.

- The Modaraba's objective is to manage operational risk so as to balance limiting of financial losses and damage to its reputation with achieving its objective of generating returns for certificate holders.
- The primary responsibility for the development and implementation of controls over operational risk rests with the Board of Directors of the Management Company. This responsibility encompasses the controls in the following areas:
- requirements for appropriate segregation of duties between various functions, roles and responsibilities;
- requirements for the reconciliation and monitoring of transactions;
- compliance with regulatory and other legal requirements;
- documentation of controls and procedures;
- requirements for the periodic assessment of operational risks faced, and the adequacy of controls and procedures to address the risks identified;
- ethical and business standards;
- risk mitigation, including insurance where it is effective.

34.5 Fair value of financial instruments

The carrying values of financial assets and financial liabilities reported in balance sheet approximate their fair values. The Modaraba measures fair values using the following fair value hierarchy that reflects the significance of the inputs used in making the measurements:

- Level 1: Quoted market price (unadjusted) in an active market for an identical instrument.
- Level 2: Valuation techniques based on observable inputs, either directly (i.e. as prices) or indirectly (i.e. derived from prices).
- Level 3: Valuation techniques using significant unobservable inputs.

34.6 Capital risk management

The Board's policy is to maintain a strong capital base so as to maintain investors, creditors and market confidence and to sustain future development of the business. The Board of Directors monitors the return on capital, which the Modaraba defines as net operation income divided by total capital employed. The Board of Directors also monitors the level of dividend payouts to certificate holders.



35 Cash generated from operations	2015 Rupees	2014 Rupees
Profit/ (loss) before taxation	98,469,212	58,943,286
Adjustment for non cash expenses and other items: Impairment of TREC Reversals for morabaha investment Provision / (reversals) for musharikah investment Provision for impairment of Ijarah assets Other provisions Depreciation of ijarah assets Depreciation on owned assets Amortization on Intangible assets Profit on redeemable capital Bank and other charges Profit on morabaha / musharikah finances Gain on disposal of fixed assets Operating profit before working capital changes	- (917,762) 7,599,907 16,780,341 (189,881) 144,776,065 747,693 258,858 7,499,997 42,911 55,627,668 (156,551,479)	26,648,757 (85,886,950) (11,124,610) 14,234,934 (2,552,828) 180,287,991 2,664,769 258,858 17,433,009 23,263 69,515,738 (22,791,444)
Working capital changes Decrease / (Increase) in operating assets Morabaha arrangements Purchase of assets under Ijarah arrangements Proceeds from disposal of fixed assets Long term deposits Advances, deposits, prepayments and other receivables	66,653,789 (32,552,000) 193,335,780 (200,000) (2,386,245)	177,822,290 (52,097,000) 38,155,143 150,000 (30,422,061) 133,608,372
(Decrease) / Increase in operating liabilities Trade and other payables Security deposit received against Ijarah arrangements Security deposit refunded against Ijarah arrangements	(6,989,030) 5,129,250 (34,461,562) (36,321,342)	(12,713,305) 8,129,200 (21,128,054) (25,712,159)
Net changes in operating assets and liabilities	188,529,982	107,896,213
Cash generated from operations	362,673,512	355,550,986

36 Accounting estimates and judgments

The preparation of financial statements in conformity with approved accounting standards requires management to make judgments, estimates and assumptions that affect the application of polices and reported amount of assets and liabilities, income and expenses.

The estimates and associated assumptions are based on historical experience and various other factors that are believed to be reasonable under the circumstances, the results of which form the basis of making the judgments about carrying values of assets and liabilities that are not readily apparent from other sources. Actual results may differ from these estimates.

The estimates and underlying assumptions are reviewed on an ongoing basis. Revisions to accounting estimates are recognized in the period in which the estimate is revised if the revision affects only that period, or in the period of the revision and future periods if the revision affects both current and future periods.

The areas involving a higher degree of judgments or complexity or areas where assumptions and estimates are significant to the financial statements are as follows:

36.1 Provision against non-performing loans and advances

The Modaraba reviews its portfolio to assess amount of non-performing contracts and provision required there against on a quarterly basis. The provision is made in accordance with the Prudential Regulations issued by Securities and Exchange Commission of Pakistan.

36.2 Income taxes

The Company takes into account relevant provisions of current income tax laws while providing for current and deferred tax.

		2015 Rupees	2014 Rupees
37	Provident Fund		
	Size of the fund Percentage of investments made Fair value of investments Cost of investments made	1,494,604 110.98% 1,658,750 1,658,750	1,532,476 100.67% 1,542,672 1,542,672

37.1 Break-up of investments in terms of amount and percentage of the size of the provident fund are as follows:



	Investments	Investment as a % of size of the fund	Investments	Investment as a % of size of the fund	
	2015	2015 Rupees		2014	
	Rupe			Rupees	
Cash at Bank	1,658,750	111%	1,542,672	100.67%	

- **37.2** Investments out of provident fund have been made in accordance with the provisions of the section 227 of the Companies Ordinance, 1984 and the rules formulated for this purpose.
- 37.3 The above information is based on audited financial statements of the provident fund.

38 Subsequent Events

The Board at its meeting held on September 18, 2015 has approved cash dividend of Rs. 0.50 per certificate and transfer of Rs. 47,265,712 to statutory reserve for the year ended 30 June 2015, out of the profit earned during the year.

39 Date of authorization for issue

The financial statements of Modaraba were approved by the Directors of Modaraba Management Company and authorized for issue on September 18, 2015

40 General

Corresponding figures have been rearranged/reclassified where necessary to conform with current year classification, however no material changes have been made.

Chief Executive
Punjab Modaraba Services
(Private) Limited

DirectorPunjab Modaraba Services
(Private) Limited

DirectorPunjab Modaraba Services
(Private) Limited



Managed By

Proper Manager to Service (Per Lat. (A which owned subschar; of The Brick of Purple).

\$100° Tower, 1st Floor,10° B Block E-U, Main Booleward, Gutterry III, Laterry Postal Code Mr. 54600.

MAID: 1-92-42) 35763676 Fax: 1+63-425-35784066

www.pungtonedembe.comph.