

CATERING TOFUELING NEEDS

ANNUAL 2019





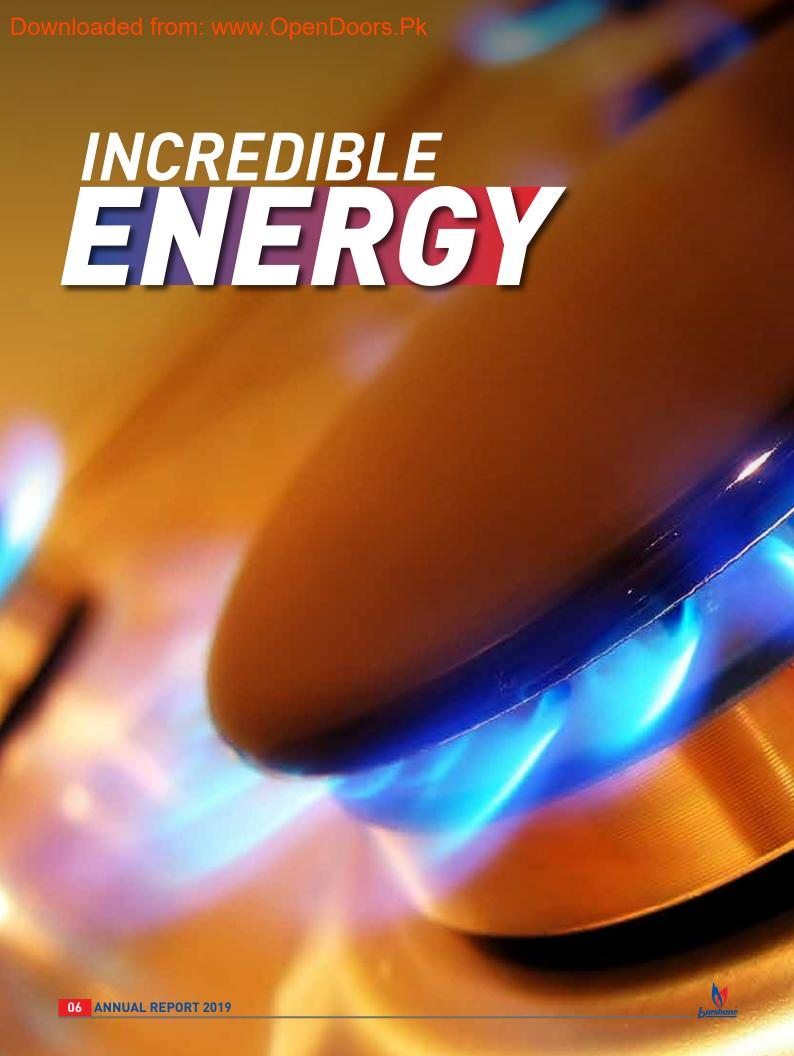


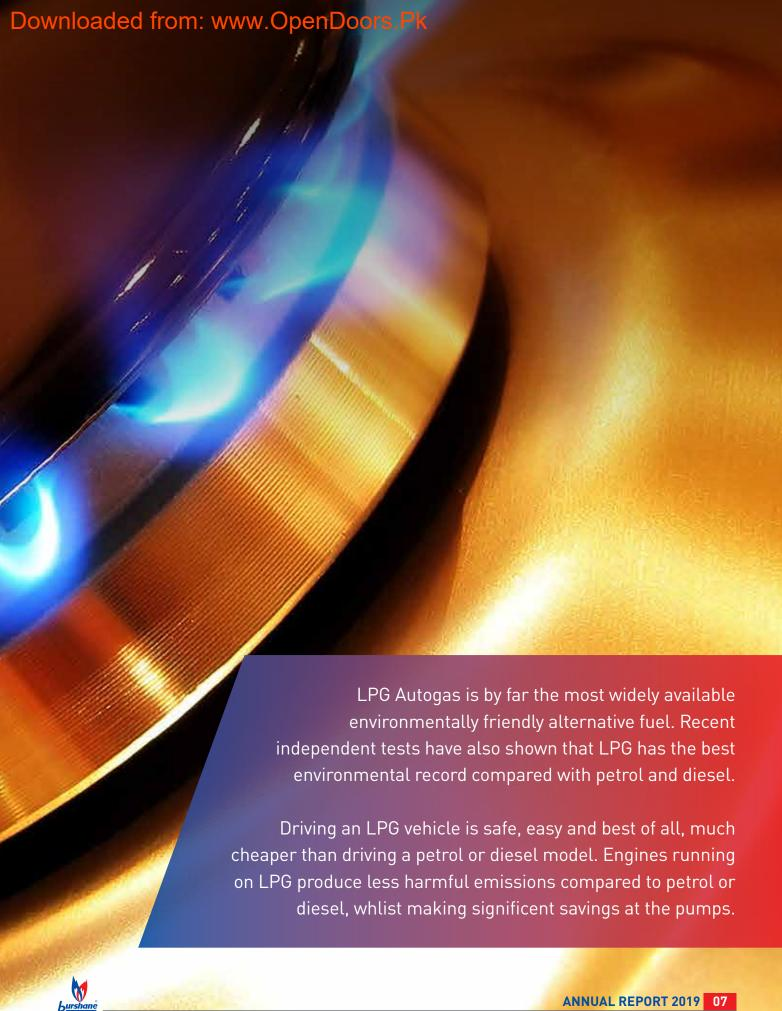












COMPANY INFORMATION

Board of Directors

Mr. Shahriar D. Sethna Chairman

Mr. Asad Alam Khan CEO / Director

Ms. Hamdia Fatin Niazi Director

Mr. Darayus T. Sethna Director

Mr. Tassadug Hussein Niazi Director (Resigned on September 16, 2019)

Mr. Saifee Zakiuddin Director

Syed Etrat Hussain Rizvi Director (NIT Nominee)

Mr. Muhammad Khalid Dar Director Marketing & Sales

Maj. Gen Rafiullah Khan (R) Independent Director

Mr. Shaikh Abdus Sami Independent Director (Appointed on September 19, 2019)

Auditors

EY Ford Rhodes Chartered Accountants

Legal Advisors

Mohsin Tayebaly & Co.

Tax Advisors KPMG Taseer Hadi & Co. Chartered Accountants.

Registrar & Share Registration Office THK Associates (Pvt.) Limited

Management

Mr. Asad Alam Khan Chief Executive Officer

Mr. Saifee Zakiuddin Director Finance

Mr. Muhammad Khalid Dar Director Marketing & Sales

Mr. Irfan Javed Warsi General Manager - Commercial and Business Development (HR)

Mr. Amir Aziz Head of Operations Distribution

Mr. Khurram Kasbati Head of internal Audit

Mr. Wahaj Hussain Company Secretary

Bankers

National Bank of Pakistan Habib Bank Limited MCB Bank Limited Standard Charterd Bank Pakistan Limited Faysal Bank Limited United Bank Limited Summit Bank Limited Bank Alfalah Limited Meezan Bank Limited

Registerd Office:

Suite 101, 1st Floor, Horizon Vista, Plot No. Commercial - 10, Block-4 Scheme No. 5, Clifton, Karachi - 75600 Tel : + 92 21 35878356, 35309870 & 73 UAN: +92 21 111 111 BPL (275)

Fax: +92 21 3587 8353 www.burshane.com











In both urban and rural areas, LPG is being widely used as an alternative source of Natural Gas or where there is no access to central gas pipeline. In domestic segment LPG is used mainly for cooking and heating purposes, for economic reasons, convenience over traditional fuels as well as to ensure Environment (HSSE).

Burshane LPG (Pakistan) Limited is among the pioneers in LPG marketing and distribution in Pakistan. Company incorporated in 1966 and consistently developed and established its countrywide distribution network which is primarily focused to cater the needs of domestic users and deliver our best services to them.

Burshane LPG has a very clear strategy to offer and deliver diffrentiated Customer Value Propositions to various segments of market, to increase customer satisfaction and retain its position as the premium LPG brand available in market.

Company is committed on attracting more sutomers and enhancing the brand by providing products and sevices to creat customer loyalty and market share on a sustainable basis. Consistent focus on our CVP across the entire value chain has distinguished our brand among compititors in industry. Our core values of honesty, integrity and respect for people are at the heart of the way we manage our business.



Downloaded from: www.OpenDoors.Pk Mr. Khurram Kasbati Head of Internal Audit






Roozbeh Baria Regional Sales Manager (South)



Syed Shahid Abbas Regional Sales Manager (North)





ESECTIVATE OF THE PROPERTY OF ECO-FRIENDLY

LPG is a clean

- burning fuel which cleans the environment by reducing air pollution. It has absolutely no lead content (safe vehicle fuel) - the perfect environment alternative - and is cheaper than gasoline. It contributes to a healthier working environment and has virtually no harmful exhaust emission.

LPG is the fuel of the future. Apart from being environmentally friendly, in Pakistan it can significantly contribute to the economy by replacing Kerosene. It can also assist in reducing de-forestation in cases where wood is used as a source of energy, thus making the environment pollution free and healthier. De-forestation leads to serious environmental damage and disturbs the ecological balance causing erosion and landslides in these areas. Thus there is a need to increase the availability, as well as usage of LPG, as it can to some extent overcome the de-forestation problem of the country.

Burshane LPG (Pakistan) Limited is actively playing its role by promoting the superior environment and convenient aspects of LPG.

DIRECTORS' REPORT

It gives me pleasure to submit the results and financial information of the Company for the year ended June 30, 2019.

During the year under review, sales volume of the Company at Rs 3.250 billion, increased by Rs 324m (11.07%) compared to the preceding year primarily due to higher prices. The quantity sold, however, decreased by 4,117 MT (9.70%) due to less quantity supplied by local refineries. This was primarily due to expiry of Supply agreement with NRL and lower production of LPG by the refineries. Our imported LPG sales also reduced as the imports were much lower and our imports of LPG also reduced by 12.80%. During the year your company purchased Imported LPG of 12,447 MT as compared to 14,275 MT purchased during the last year. Gross margin at Rs 215.4 m also showed a decline of Rs 17.2m mainly because of negative margins during the months of April, May & June 2019. Decline in gross margins was due to extremely lower demand and increased supply by local refineries. During these months the local refineries sold their LPG at lower than OGRA approved price for the producers. During the last year, due to continued supply of LNG, demand from Industrial Consumers also remained low. However, due to lower then Petrol and Diesel price as compared to that of LPG, the demand in auto sector showed slight increase which resulted in increase of our sales in the auto sector.

Administrative expenses decreased by Rs. 2.1 million (1.95%), despite general price increase, due to better cost control in traveling, conveyance and vehicle maintenance expenses. Distribution and marketing expenses increased by Rs. 4.56 million (7.09%) in the year.

The Company has reached to an agreement for restructuring of its Demand Finance Liability of Rs. 254 m with National Bank of Pakistan Ltd. Under the restructuring agreement, the company will pay an upfront amount of Rs. 89m in principal and the balance amount of Rs 165 m will be repaid over next 7 years.

The Company's earnings per share for the current year also increased to Rs. 1.15 compared to Rs. 0.87 per share in the preceding year.

We believe that sustainable development is only possible if we abide by our Business Principles. Burshane has firmly embedded them in all the operations of the company and we continuously strive to inculcate these principles amongst our stakeholders

We have once again excelled in our performance of Health, Safety, Security and Environment (HSSE), with no lost time injury and fatality. The management is committed towards not only improving the HSSE standards for itself but leading in to establish best practices for the industry as well.

In the context of business growth, the Company has made agreement with BYCO for supply of LPG. Under the agreement BYCO would supply a volume upto 35 MT per day of LPG, depending upon their production. It is expected that this agreement would bring in an additional volume of about 5,000 MT of LPG during the next year.

I would like to assure you that the management of your company is fully aware of its obligations towards its stakeholders and is determined to develop long-term corporate plans to increase the value of the business. We are looking into all possible options to increase the market share and earn an adequate return on capital employed of Burshane in a profitable manner; therefore we are confident that we will show strong performance in the coming years.

During the year various cases were filed with Supreme Court of Pakistan for abolition of Signature Bonus on supply of LPG by the local producers. The Supreme Court directed OGRA to regulate the practice of Signature Bonus and accordingly OGRA has imposed a ban on charging of signature bonus by the producers of local LPG.

As a result the surplus LPG which remains unallocated is sold by the producers by way of an auction process or is allocated to their existing customers, without any premium or signature



Composition of Board

The total number of directors are Nine (9) and their compositions are as following:

• Male: 8 • Female: 1

Category	Name
Independent Director	Maj.Gen Rafi ullah Khan (R) Mr. Shaikh Abdus Sami (Appointed on September 19, 2019)
Other Non-Executive Directors	Mr. Shahriar D. Sethna Ms. Hamdia Fatin Niazi Mr. Darayus T. Sethna Mr. Tassaduq Hussain Niazi (Resigned on September 16, 2019) Mr. Etrat Hussain Rizvi
Executive Directors	Mr. Asad Alam Niazi Mr. Saifee Zakiuddin Mr. Khalid Dar

The following Committees continued to function as per the requirements of the law and as directed by the Board.

a) Audit Committee

Ms. Hamdia Fatin Niazi	-	Chairperson
Mr. Shahriar D. Sethna	-	Member
Mr. Darayaus T. Sethna	-	Member
Maj. Gen Rafi ullah Khan (R)	-	Member (Appointed on September 19, 2019)
Mr. Shaikh Abdus Sami	-	Member (Appointed on September 19, 2019)

b) Human Resource and Remuneration Committee

Mr. Darayus T. Sethna	-	Chairman
Mr. Asad Alam Niazi	-	Member
Ms. Hamdia Fatin Niazi	-	Member
Maj. Gen Rafi ullah Khan (R)		Member (Appointed on September 19, 2019)

During the year, four (4) meetings of the Board of Directors, four (4) meetings of the Audit Committee and one (1) meeting of the HR & remuneration committee were held. Attendance of each Director is shown separately on page # 153.

The pattern of shareholding is shown separately on page # 154.



DIRECTORS' REPORT

Following are the key numbers of the results for the (Rs. in '000) year

Net Sales 3,249,870 Gross Margins 215.355 64,974 Profit before Tax Profit after Tax 25.857 Earnings per Share 1.15

Following is the appropriation:

Dividend declared	Cash	Re. 1 per share
	Bonus	NIL

The present Auditors M/s EY Ford Rhodes, Chartered Accountants, retire and being eligible, have offered themselves for re-appointment. The Board of Directors endorse the recommendation of the Audit Committee for their reappointment as auditors of the Company for the financial year ending June 30, 2020, subject to shareholders' approval in the Annual General Meeting.

During the year, the Company has conducted Board performance evaluation by way of self-assessment by each Director and have ensured that this requirement is fully complied with.

On behalf of the Board, I would like to thank the staff, business partners, customers and all other stakeholders for their continued support in ensuring sustainable growth of the Company and for making Burshane their brand of first choice.

Saifee Zakiuddin Director

Asad Alam Khan Director / CEO

Karachi

Dated: September 20, 2019



ڈائر ^{بکٹ}رزر بورٹ

ب) ہبومن ریسور سز اور ریمونریش کیڈی

جناب درايس ٹي سيٹھنا چيئر مين جناب اسدعالم نبازي محترمه حديه فطين نبازي ممبر (19 ستمبر 2019 کومنتخ کئے گئے) ميجر جنر ل رفيع الله خان (ريٹائر ڈ)

> دوران سال، بورڈ آف ڈائر یکٹر کے 4اجلاس، آڈٹ کمیٹی کے 4اجلاس اور HR اور ریمونریشن کمیٹی کا ایک اجلاس منعقد ہوا۔ان اجلاسوں میں ہر ڈائر یکٹر کی حاضری کی تفصیل صفحہ نمبر 153 پر علیجدہ سے دی گئی ہے۔

> > پیٹرن آف شیئر ہولڈنگ صفحہ نمبر 154 پر علیحدہ سے دیا گیاہے۔

سال کے لیے اہم کاروباری نتائج درج ذیل ہیں: (Rs. in '000)

3,249,870 نىپ سىلز.

215,355 مجموعي منافع حات 64,974 قبل از ٹیکس منافع

بعداز ٹیکس منافع 25,857 1.15 ہر ایک شیئر پر منافع

موجودہ آڈیٹر زمیسر زار ننگ بنگ فورڈ روڈز، چارٹرڈ اکاؤ نٹنٹس ریٹائر ہورہ ہیں اور المیت کی بنمادیر انہوں نے خود کو دوبارہ تعینانی کے لیے پیش کیا ہے۔بورڈ آف ڈائر یکٹر زآڈٹ کمیٹی کی تجویز کی توثیق کرتے ہوئے کمپنی کے ریٹائر ہونے والے آڈیٹرز کی 30جون 2020 کوختم ہونے والے سال کے لیے دوبارہ تعیناتی کی تجویز دیٹا ہے جو کہ سالانہ اجلاس عام میں شیئر ہولڈرز کی منظوری سے مشر وط ہے۔

دوران سال، کمپنی نے بورڈ کی کار کر دگی کا جائزہ ہر ڈائریکٹر کی خود احتسابی کے عمل کے ذریعے انجام دیااوریقین ہے کہ اس ذمہ داری کی مکمل طور پر نبھا ہا گیا ہے۔

بوردً کی طرف ہے،میں اپنے اسٹاف، کاروباری شر اکت داروں،صار فین اور تمام اسٹیک ہولڈرز کوان کے مسلسل تعاون کے لیے شکر یہ اداکر تاہوں کہ ان کی جانب سے برشین کو پہلی ترجیج بنانے کی بدولت ہی کمپنی کو مستخام کاروبار کی طرف رواں دواں ہے۔

تخضیص درج ذیل ہے:

فی شیئر 1 روپ	نفتر	اعلان کر دہ منافع منقسمہ	
كو ئى نېيى	بونس		

اسدعالمخان ڈائر یکٹر /سی ای او سيفي ذكى الدين ڈائر بکٹر

> کراجی، بتاریخ 20ستمبر 2019



داخل کئے گئے۔ سپریم کورٹ نے سگنیچر بونس کے اجراکوریگولیٹ کرنے کے پورڈ کی تشکیل

کے اوگر اکو ہدایات جاری کی میں اور اس کی تعمیل میں اوگر انے مقامی اہل پی جی کے پروڈیوسرز کی جانب سے سکنیچر بونس وصول کرنے پر پابندی نافذ ڈائر کیٹر کی ٹوٹل تعداد 9 ہے اور ان کی تشکیل درج ذیل ہے:
کر دی ہے۔ نتیجتاً ذائد ایل پی جی کی فروخت غیر مختص انداز میں پروڈیوسرز کی

جانب سے نیلامی کے طریقہ کاریاموجودہ کسٹمرز کو کسی بھی پریمیم یاسگنیچر ہونس • مرد:8

کے بغیر مختص کئے فروخت کی جائے گی۔

• خواتين:1

نام
ميجر جنز ل رفيع الله خان (ريبائز ڈ)
جناب شیخ عبدالسمیع (19 ستمبر 2019 کو منتخب کئے گئے)
جناب شهر يار ڈی سيپٹھنا
محترمه حمديه فطيين نيازي
جناب درایس ٹی سبیٹھنا
جناب تصدق حسین نیازی (16 ستمبر 2019 کو مشعفیٰ ہو گئے)
جناب عطرت حسين رضوي
جناب اسدعالم نیازی
جناب سيفي ذكي الدين
جناب خالىد ۋار

درج ذیل کمیٹاں قانون کی تعمیل اور بورڈ کی ہدایات کے مطابق مصروف عمل ہیں۔

الف) آدٹ کمیٹی

چینز پر ^س ن	-	محترمه حمديه قطبين نيازي
مجمير	-	جناب شهر يار ڈی سيبٹھنا
مجبر	_	جناب درايس ٹي سبيٹھنا
ممبر (19 ستمبر 2019 کومنتنب کئے گئے)	-	میجر جزل رفیع الله خان (ریٹائرڈ)
ممبر (19 ستمبر 2019 کومنتخب کئے گئے)	-	جناب شيخ عبدالسميع



ڈائریکٹرزر بورٹ

یہ بات میرے لیے خوشی کا باعث ہے کہ میں آپ کے سامنے 30جون 2019 کوختم شدہ سال کے لیے کمپنی کی مالیاتی صور تحال کے نتائج پیش کررہاہوں۔

زیر جائزہ عرصہ کے دوران، تمپنی کی فروخت 3.250 بلین کے ساتھ گزشتہ سال کے مقابلے میں 324 ملین رویے (11.07٪) کا اضافہ ہوا، جس کی اہم وجه قیمتوں میں اضافہ ہوناہے۔ فروخت ہونے والی مقدار میں 4,117 میٹرک ٹن (۶.70٪) کمی مقامی ریفائنریز کی جانب سے کم سلِائی ہے۔ یہ اس لیے ہوا کہ بنیادی طور پر NRLسے سیلائی کامعاہدہ ختم ہو گیاہے اور ریفائنریز کی پروڈ کشن میں کمی واقع ہو ئی ہے۔ ہماری امپورٹڈ ایل پی جی کی فروخت میں بھی کم امپورٹس کے سبب 12.80 فیصد کمی واقع ہوئی۔ دوران سال آپ کی ممپنی نے گزشتہ سال کی 14,275 میٹر ک ٹن کے مقابلے میں 12,447 میٹر ک ٹن امپورٹڈ ایل یی جی خریدی۔215.4ملین کے مجموعی منافع جات میں ایریل، مئی اور جون 2019 کے مہینوں میں منفی بیت کے سب 17.2 ملین رویے کی کمی سامنے آئی۔ مقامی ریفائنریز کی طلب میں شدید کمی اور بڑھتی ہوئی سیلائی کی صور تحال مجموعی منافع جات میں کمی کا اہم سبب رہے۔ان مہینوں کے دوران مقامی ریفائنریزنے اپنی اہل فی جی پروڈیو سرز کو او گراسے منظور شدہ قبیت سے تم میں فروخت کی۔ گزشتہ سال کے دوران ایل این کی مسلسل فراہمی کے سبب صنعتی صارفین کی طلب بھی کم رہی۔ تاہم پیڑول اور ڈیزل ہے کم قیت کے سبب آٹو سیکٹر میں اہل ہی جی کی طلب میں کچھ اضافہ ویکھنے میں آیااور آٹو سکٹر میں ہماری فروخت میں اضافہ ہوا۔

عام اشیاء کی قیمتوں میں اضافے کے باوجود،ٹریولنگ،، کرایہ داری اور گاڑیوں کی مرمت پر ہونے والے اخراجات پر بہتر کنٹرول کے سبب انتظامی اخراجات میں 2.1 ملین روپے (×1.95) کی ہوئی۔ دوران سال ڈسٹری بیوشن اور مار كيٽنگ اخراجات ميں 4.56ملين (%7.09) كااضافيه ہوا۔

کمپنی اور نیشنل بنیک آف یا کشان کے در میان حاصل شدہ 254 ملین روپے کے قرض کی ری اسٹر کچرنگ کے لیے معاہدے طے پاگیاہے۔اس ری اسٹر کچرنگ معاہدے کے تحت عمینی اصل رقم کے ساتھ 89 ملین روپے مزیدر قم اداکرے گی اور 165 ملین روپے کی بقایار قم اگلے 7 سالوں میں ادا کی جائے گی۔

جاری سال کے لیے ممپنی کاہر ایک شیئر پر منافع گزشتہ سال 0.87 فی شیئر منافع ك مقابلي مين 1.15 روية تك براه كيا ہے۔

ہمارا یہ ماننا ہے کہ مستحکم ترقی کاحصول کاروباری اقدار کی تعمیل سے ہی ممکن ہے۔اس لیے برشین نے اپنے کاروباری اقدار کو سمپنی کے تمام آپریشنز میں زندہ کیا ہواہے اور ہم اپنے اسٹیک ہولڈرز میں بھی ان اقدار کی پاسداری کے ليے مسلسل كوشال ہيں۔

ہم نے ہیلتھ، سیفٹی، سیورٹی اور انوائر نمنٹ (HSSE) کی اپنی کار کر دگی میں ایک بار پھر بہترین کار کر دگی د کھاتے ہوئے، کسی حادثے اور موت سے محفوظ رہے ہیں۔انتظامیہ صرف اپنے لیے ہی نہیں بلکہ HSSE کے معیاروں میں مسلسل بہتری سے بوری صنعت کے لیے بہترین تجربات کے قیام کے لیے يرعزم ہے۔

کاروبار کو بڑھانے کے پیش نظر، سمپنی نے بائیکو کے ساتھ ایل پی جی کی سپلائی کا معاہدہ کماہے۔اس معاہدے کے تحت ہائیکو ہمیں روزانہ 35 میٹرک ٹن ایل بی جی سیلائی کرے گی جو کہ ان کی پروڈ کشن سے مشر وط ہو گی۔اس سے یہ امید کی جاتی ہے کہ آئندہ سال کے لیے تقریباً5000 میٹرک ٹن ایل پی جی کی اضافی مقدار دستیاب ہو گی۔

میں آپ کو یقین دلانا چاہتا ہوں کہ سمپنی کی انتظامیہ اسٹیک ہولڈرز کے حوالے سے اپنی ذمہ داریوں سے بخونی واقف ہے اور کاروباری ترقی کے لیے ان کے ساتھ طویل مدتی منصوبہ بندیوں پر کام کرنے کے لیے پرعزم ہے۔ ہم مارکیٹ شیئر میں اضافے کے مکنہ طریقہ کارپر بھی غور کررہے ہیں تا کہ برشین کی سرمایہ کاری سے زیادہ سے زیادہ منافع کمائے جاسکیں، اس لیے ہم پر امید ہیں کہ آنے والے سالوں میں کاروباری کار کر وگی مزید مستحکم ہو گی۔

زیر جائزہ سال کے دوران مقامی پروڈیو سرز کی جانب سے ایل پی جی کی فراہمی پر ننیچر بونس کے خاتمے کے لیے سیریم کورٹ آف پاکستان میں مختلف کسیسز



HEALTH, SAFETY, SECURITY & **ENVIRONMENT** 1551

They ensure that all HSSE policies are properly observed by providing support and resources for actions taken to operate safely and to protect health, environment and to exert a positive influence on the HSSE management of contractors as they play a major role in achieving a high level of HSSE performance. This is evident by the fact that the period under review is without any lost time injury (LTI). As a responsible cooperate citizen, we at Burshane always belief that the only way to sustainable development is through a strong commitment to Health, Safety, Security and Environment in all areas of our business.

In Burshane, HSSE is managed as the most critical business activity. The Management at Burshane demonstrates strong, visible leadership and commitment by allocating sufficient resources to operate and maintain HSSE Management System and lead by example in their personal actions and behaviors.



CORPORATE SOCIAL RESPONSIBILITY CS R

At Burshane
the employees are entrusted
to carry out the company's business activities
in economically, environmentally and socially sustainable
ways. The Company always works with all the stakeholders to better
understand the impact of our operations and product has on society
and the environment. Our aim is to create sustainable communities –
places where people want to live and work, both now and in the future.

Managing today's business risk, delivering our strategy and achieving our goals all critically require maintaining trust of our wide range of stakeholders. To keep the trust of stakeholders we must do many things, including behaving with integrity and respect at all the times. In addition of that Burshane LPG (Pakistan) Limited evaluates the implications and effects of their decisions and polices on the components of the society and ensures that the trust of the society is not affected by their decisions directly or indirectly. We consciously work towards creating lasting economic benefits, for example by employing local people and using local contractors and suppliers, whenever possible.





CORPORATE GOVERNANCE:

The Board is committed to maintain high standards of Corporate Governance. The Board is pleased to give the following specific statements to comply with the requirements of the Code of Corporate Governance:

- The financial statements, prepared by the management of the Company, present its state of affairs fairly, the results of its operations, changes in equity and cash flows.
- Proper books of account of the Company have been maintained.
- Appropriate accounting policies have been consistently applied in preparation of the financial statements. Accounting estimates are based on reasonable and prudent judgment.
- International Financial Reporting Standards, as applicable in Pakistan, have been followed in preparation of financial statements and any departure there from have been adequately disclosed and explained.
- The system of internal control is sound in design and has been effectively implemented and monitored.

- There are no significant doubts upon the company's ability to continue as a going concern.
- There are no material departures from the best practices of corporate governance, as detailed in the listing regulations except as disclosed in the Statement of Compliance with the Code of Corporate Governance.
- Key operating and financial data in summarized form is annexed.
- No trades in the shares of Burshane LPG (Pakistan) Limited were carried out by the Directors, CEO, CFO & Company Secretary and their spouses and minor children.
- Four of the directors have completed the Director's Training course from SECP approved Director Training Institute. In accordance with the criteria specified in the Code, the remaining Directors' training certification within the time specified in the Code



Board Meetings:

The number of Board and Committees' meetings held during the year and attendance by each Director is disclosed on page no. 153.

Board of Directors:

The Directors as on June 30, 2019 are
Mr. Asad Alam Khan, Mr. Shahriar D. Sethna,
Ms. Hamdia Fatin Niazi, Mr. Darayus T. Sethna, Mr.
Tassaduq Hussein Niazi,
Syed Etrat Hussain Rizvi, Mr. Saifee Zakiuddin,
Mr. Muhammad Khalid Dar and
Maj. Gen Rafiullah Khan (R).

Pattern of Shareholding:

The pattern of shareholding as of June 30, 2019 as required under section 227 of the Companies Act, 2017 is given on page no. 154.

Auditors:

The auditors Ey Ford Rhodes Chartered
Accountants, retire and being eligible offer
themselves for re-appointment. Audit committee
has recommended the appointment of retiring
auditors.

On behalf of the Board

Karachi

Dated: 20th September, 2019

Mr. Asad Alam Khan

Director and Chief Executive Officer



STATEMENT OF **GENERAL BUSINESS PRINCIPLES**

Value

Burshane LPG (Pakistan) Limited employees share a set of core values – honesty, integrity and respect for people. We also firmly believe in the fundamental importance of trust, openness, teamwork and professionalism, and pride in what we do.

Sustainable Development

As part of the Business Principles, we commit to contribute to sustainable development. This requires balancing short and long term interests, integrating economic, environmental and social considerations into business decision-making.

Responsibilities

Burshane LPG (Pakistan) Limited recognise five areas of responsibility.

To Shareholders

To protect shareholders' investment, and provide a long-term return competitive with those of other leading companies in the industry.

To Customers

To win and maintain customers by developing and providing products and services which offer value in terms of price, quality, safety and environmental impact, which are supported by the requisite technological, environmental and commercial expertise.

To Those With Whom We Do Business

To seek mutually beneficial relationships with contractors, suppliers and in joint ventures and to promote the application of these Burshane LPG (Pakistan) limited general business principles or equivalent principles in such relationships. The ability to promote these principles effectively will be an important factor in the decision to enter into or remain in such relationships

To Society

To conduct business as responsible corporate members of society, to comply with applicable laws and regulations, to support fundamental human rights in line with the legitimate role of business, and to give proper regard to health, safety, security and the environment.

To Employees

To respect the human rights of its employees and to provide them with good and safe working conditions, and competitive terms and conditions of employment To promote the development and best use of the talents of its employees; to create an inclusive work environment where every employee has an equal opportunity to develop his or her skills and talents. To encourage the involvement of employees in the planning and direction of their work; to provide them with channels to report concerns. We recognise that commercial success depends on the full commitment of all employees.



Economics

Long-term profitability is essential to achieving company's business goals and to its continued growth. It is a measure both of efficiency and of the value that customers place on Burshane LPG (Pakistan) Limited products and services. It supplies the necessary corporate resources for the continuing investment that is required to develop and produce future energy supplies to meet customer needs. Without profits and a strong financial foundation, it would not be possible to fulfil our responsibilities. Criteria for investment and divestment decisions include sustainable development considerations (economic, social and environmental) and an appraisal of the risks of the investment.

Health, Safety, Security & **Environment**

Burshane LPG (Pakistan) Limited has a systematic approach to health, safety, security and environmental management in order to achieve continuous performance improvement. To this end, Burshane LPG (Pakistan) Limited manage these matters as critical business activities, set standards and targets for improvement, and measure, appraise and report performance. Burshane LPG (Pakistan) Limited continually look for ways to reduce the environnmental impact of its operations, products and services.

Competition

Burshane LPG (Pakistan) Limited support free enterprise. It seeks to compete fairly and ethically and within the framework of applicable competition laws; the company will not prevent others from competing freely with it.

Local Communities

Burshane LPG (Pakistan) Limited aim to be good neighbours by continuously improving the ways in which we contribute directly or indirectly to the general well-being of the communities within which it work. Burshane LPG (Pakistan) Limited manage the social impacts of its business activities carefully and work with others to enhance the benefits to local communities, and to mitigate any negative impacts from its activities. In addition, Burshane LPG(Pakistan) Limited take a constructive interest in societal matters, directly or indirectly related to its business.

Business Integrity

Burshane LPG (Pakistan) Limited insist on honesty, integrity and fairness in all aspects of its business and expect the same in its relationships with all those with whom it does business. The direct or indirect offer, payment, soliciting or acceptance of bribes in any form is unacceptable. Employees must avoid conflicts of interest between their private activities and their part in the conduct of company business. Employees must also declare to the company potential contlicts of interest. Allbusiness transactions on behalf of Burshane LPG (Pakistan) Limited must be reflected accurately and fairly in the accounts of the company in accordance with established.

Communication and Engagement

Burshane LPG (Pakistan) Limited recognise that regular dialogue and engagement with its stakeholders is essential. Burshane LPG (Pakistan) Limited is committed to reporting of its performance by providing full relevant information to legitimately interested parties, subject to any overriding considerations of business contidentiality.

In its interactions with employees, business partners and local communities, the company seek to listen and respond to them honestly and responsibly.



STATEMENT OF GENERAL BUSINESS PRINCIPLES

Political Activities

Of The Company

Burshane LPG (Pakistan) Limited act in a socially responsible manner within the laws of the countries in which it operate in pursuit of its legitimate commercial objectives. Burshane LPG (Pakistan) Limited do not make payments to political parties, organizations or their representatives. Burshane LPG (Pakistan) Limited do not take part in party politics. However, when dealing with government, Burshane LPG (Pakistan) Limited have the right and the responsibility to make its position known on any matters which affect itself, its employees, its customers its shareholders or local communities in a manner which is in accordance with its values and the BusinessPrinciples.

Of Employees

Where individuals wish to engage in activities in the community, including standing tor election to public office, they will be given the opportunity to do so where this is appropriate in the light of local circumstances.

Compliance

Burshane LPG (Pakistan) Limited comply with all applicable laws and regulations of the country in which it operate. Living by the Principles. The shared core values of honesty, integrity and respect for people, underpin all the work the

company does and are the foundation of its Business Principles.

The Business Principles apply to all transactions, large or small, and drive the behaviour expected of every employee in Burshane LPG (Pakistan) Limited in the conduct of its business at all times. The Company encourage its business partners to live by them or by equivalent principles. Burshane LPG (Pakistan) Limited encourage its employees to demonstrate leadership, accountability and teamwork, and through these behaviours, to contribute to the overall success of the company.

It is the responsibility of management to lead by example, to ensure that all employees are aware of these principles, and behave in accordance with the spirit of this statement. The application of these principles is underpinned by a comprehensive set of assurance procedures. which are designed to make sure that company employees understand the principles and confirm that they act in accordance witli them.

As part of the assurance system, it is also the responsibility of management to provide employees with safe and confidential channels to raise concerns and report instances of non-compliance. In turn it is the responsibility of Burshane LPG (Pakistan) Limited employees to report suspected breaches of the Business Principles to the Company. The Business Principles have for many years been fundamental to how the company conduct its business and living by them is crucial to Its continued success.



NOTICE OF 53RD ANNUAL GENERAL MEETING

NOTICE IS HEREBY given that the 53rd Annual General Meeting (AGM) of Burshane LPG (Pakistan) Limited will be held on Saturday, October 26, 2019 at 11:00 A.M. at Marvi Hall, Hotel Mehran, Main Shahrah-e-Faisal Karachi, to transact the following business:

- 1. To confirm minutes of the 52nd Annual General Meeting of the Company held on October 24, 2018.
- 2. To receive, consider and adopt the Audited Financial Statements together with the Directors' Report and the Auditors' Report thereon for the year ended June 30, 2019.
- 3. To approve payment of final cash dividend @ 10 % i.e. Rs. 1.0 per share as recommended by the Directors for the year ended June 30, 2019.
- 4. To appoint auditors of the Company for the financial year ending 30 June 2020 and to fix their remuneration. The Board of Directors of the Company has recommended the name of retiring auditors M/s. EY Ford Rhodes, Chartered Accountants, for their appointment as external auditors for the year ending 30 June 2020. The retiring auditors, being eligible, have offered themselves for re-appointment for the year ending 30 June 2020.
- 5. To consider any other business with the permission of the chair.

SPECIAL BUSINESS:

6. To approve transmission of annual audited financial statements, auditor's report and directors report etc. (annual audited accounts) to the Company's shareholders through CD/DVD/USB at their registered address as allowed by the Securities and Exchange Commission of Pakistan by their SRO No.470 (I)/2016 dated May 31, 2016, and to pass the following Resolution.

"RESOLVED THAT the Company be and is hereby allowed to transmit its annual audited financial statements, auditor's report and directors report etc. (annual audited accounts) to the Company's shareholders at their registered addresses in the form of soft copies in CD/DVD/USB instead of transmitting the annual audited accounts in printed copy as allowed by the Securities and Exchange Commission of Pakistan via SRO No.470(I)/2016 dated May 31, 2016"

On behalf of the Board

Karachi.

Dated: October 05, 2019

(Wahai Hussain) Company Secretary



NOTICE OF 53RD ANNUAL GENERAL MEETING

Notes:

Book Closure:

The Share Transfer Books of the Company will remain closed from October 20, 2019 to October 26, 2019 (both days inclusive). Transfers received in order by our Share Registrar, M/s. THK Associates (Pvt.) Limited, 1st Floor, 40-C, Block-6, P.E.C.H.S., Karachi by the close of business on 19 October 2019 will be considered in time for the determination of any entitlement, as recommended by the Board of Directors and attending the meeting.

Appointment of Proxies and Attending AGM:

- i) A member entitled to attend and vote at the meeting may appoint another member as his/her proxy who shall have such rights as respects attending, speaking and voting at the meeting as are available to a member.
- ii) A duly completed instrument of proxy to be valid must be deposited at the registered office not less than 48 hours before the time of the meeting. Attested copies of valid CNIC or the passport of the member and the Proxy shall be furnished with the Proxy Form.
- iii) The instrument of proxy should be duly signed, stamped and witnessed by two persons with their names, address, CNIC numbers and signatures.
- iv) CDC account holders are also required to follow the guidelines as laid down in Circular No.1 dated 26, January 2000 issued by the Securities and Exchange Commission of Pakistan (SECP).

For Attending the Meeting:

- In case of individual, the account holder or sub-account holder and/or the person, whose securities are in group account and their registration details are uploaded as per the regulations, shall authenticate his/her identity by showing his/her original Computerized National Identity Card (CNIC) or original passport at the time of attending the meeting.
- ii) Members registered on Central Depository Company (CDC) are also requested to bring their particulars, I.D. numbers and account numbers in CDS.
- iii) In case of a corporate entity, the Board of Directors' resolution/Power of Attorney with specimen signature of the nominee shall be produced (unless it has been provided earlier) at the time of meeting.

For Appointing Proxies:

In case of individual, the account holder or sub-account holder and/or the person whose securities are in group account and their registration details are uploaded as per the regulations, shall submit the proxy form as per requirement notifi-ed by the Company.

- ii) The Proxy form shall be witnessed by two persons whose names, addresses and CNIC numbers shall be mentioned on the form.
- iii) Attested copies of CNIC or the passport of the beneficial owners and the proxy shall be furnished with the proxy form.
- iv) The proxy shall produce his original CNIC or original passport at the time of the meeting.
- Corporate entities shall submit the Board of Directors resolution/Power of Attorney with specimen signature along with proxy form.

Change in Members Addresses:

Members are requested to notify any changes in their addresses immediately to the Share Registrar M/s. THK Associates (Pvt.) Limited.

Submission of Copies of Valid CNICs (mandatory):

Members, who have not yet submitted attested photocopy of their valid CNIC along with folio number are requested to send the same, at the earliest, directly to the Company's Share Registrar.

Payment of Dividend through electronic mode (Mandatory):

Under the provisions of Section 242 of the Companies Act, 2017, it is mandatory for a listed Company to pay cash dividend to its shareholders only through electronic mode directly into bank account designated by the entitled shareholders.

In order to receive dividend directly into their bank account, shareholders are requested to fill in Electronic Credit Mandate Form available on Company's website and send it duly signed along with a copy of CNIC to the Registrar of the Company, in case of physical shares.

In case shares are held in CDC then Electronic Credit Mandate Form must be submitted directly to shareholder's broker / participant / CDC account services.

Deduction of Income Tax under Section 150 of the Income Tax Ordinance, 2001:

Pursuant to Section 150 of the Income Tax Ordinance, 2001 and the provisions of the Finance Act 2019 effective 1st July 2019, withholding tax on dividend income will be deducted for 'Filer' and 'Non-Filer' shareholders @ 15% and 30% respectively. According to clarification received from Federal Board of Revenue (FBR) withholding tax will be determined separately on 'Filer' Non-Filer' status of principal shareholder as well as joint holder(s) based on their shareholding proportions, in case of joint accounts. In this regard, all shareholders who hold shares with joint shareholders are requested to provide shareholding proportions of principal shareholder and joint holder(s) in respect of shares held by them to our Share Registrar, in writing as follows:



		Principal Sha	areholder	Joint Shareh	older
Folio / CDS Account No.	Total Shares	Name & CNIC	Shareholding Proportion (No. of shares)	Name & CNIC	Shareholding Proportion (No. of shares)

The required information must reach our Share Registrar by the close of business on 19 October 2019; otherwise it will be assumed that the shares are equally held by Principal Shareholder and Joint Holder(s).

Request for Video Conference Facility:

In terms of SECP's Circular No. 10 of 2014 dated 21 May 2014 read with provisions contained under Section 134(1)(b) of the Companies Act, 2017, members of the Company may also attend and participate in the AGM through video conference facility in a city other than Karachi, if members residing in the vicinity, collectively holding 10% or more shareholding, demand in writing, to participate in the AGM through video conference at least ten (10) days prior to the date of the AGM.

To avail such facility, please submit the following form with the requisite information at the Registered Office of the Company -

I / We	of	being a member of Burshane LPG (Pakistan)
Limited, holder of		as per Registered Folio/CDC Account No
hereby opt for video conference facility at _		
Name & Signature		Date:

The Company will intimate members regarding venue of video conference facility at least five (05) days before the date of the AGM along with complete information necessary to enable them to access such facility.

STATEMENT UNDER SECTION 134(3) OF THE COMPANIES ACT, 2017 - ITEM-6

This statement sets out the material facts concerning the Special Business to be transacted at the Annual General Meeting of the company to be held on, October 26, 2019.

The Securities and Exchange Commission of Pakistan by their SRO No.470(I)/2016 dated May 31, 2016 allowed to transmit its annual audited financial statements, auditor's report and directors report etc. to the Company's shareholders at their registered addresses in the form of soft copies in CD/DVD/USB instead of transmitting the annual audited accounts in printed copy, provided consent of shareholders has been obtained in a general meeting and an option of hard copy of the same information is offered to any interested shareholder.

To proceed towards paperless environment and to fulfill the responsibility towards environment, Burshane LPG (Pakistan) Limited has sought approval of shareholders to issue & dispatch its annual financial statements through CD/DVD/USB at registered addresses of the members.

UNCLAIMED DIVIDENDS & BONUS SHARES

Shareholders, who by any reason, could not claim their dividend or bonus shares or did not collect their physical shares, are advised to contact our Share Registrar M/s THK Associates (Pvt) Ltd. to collect/enquire about their unclaimed dividend or pending shares, if any.

Please note that in compliance with Section 244 of the Companies Act, 2017, after having completed the stipulated procedure, all dividends unclaimed for a period of three years from the date due and payable shall be deposited to the credit of the Federal Government and in case of shares, shall be delivered to the Securities & Exchange Commission of Pakistan.

CIRCULATION OF NOTICE OF MEETING & ANNUAL ACCOUNTS

With reference to SRO 787(I/2014 dated September 8, 2014 issued by SECP, shareholders have option to receive Annual Audited Financial Statement and Notice of General Meeting through email. Shareholders of the Company are requested to give their consent on prescribed format to our Shares Registrar, M/s THK Associates (Pvt) Ltd., at 40-C, Block 6, P.E.C.H.S., Off: Shahrah-e-Faisal, Karachi to update our record if they wish to receive Annual Audited Financial Statement and Notice of General Meeting through email. However, if a shareholder, in addition, request for hard copy of Audited Financial Statements the same shall be provided free of cost within seven days of receipt of such request.



7۔ویڈیوکانفرنس کی سہولت کے لیے درخواست

سکورٹیز اینڈ ایلیچینج تمیش آف یاکتان کے سر کلر نمبر 10 بتاریخ 21مئ 2014 کی شر الط میں کمپنیز ایک 2017 کے سیکشن 134(1)(b)کے مطابق، تمپنی کراچی کے علاوہ دیگر شہروں میں رہنے والے ممبر زسالانہ اجلاس عام میں ویڈیو کا نفرنس کی سہولت کے ذریعے شرکت کرسکتے

ہیں، لیکن یہ اس شہر میں ثیئر ہولڈنگ کے تناسب کا 10 فیصد ہونے کے ساتھ اجلاس کی تاریخ سے کم از کم 10 روز قبل تح بری درخواست سے مشر وط ہو گی۔

مذ کورہ سہولت حاصل کرنے کے لیے براہ مہر بانی تمپینی کے رجسٹر ڈی آفس کو ضروری معلومات کے ساتھ درج ذیل فارم جمع کرائیں:

بر شین دیل پی جی (پاکستان) لمیشدٔ	کمین	میں / ہم
-	عمومی شیئر ز رکھتے میں جس کا رجسٹر ڈ فولیو / سی ڈی سی اکاؤنٹ نمبر شیم میں ویڈ بو کا نفرنس کی سہولت کے لیے در خواست دیتے ہیں۔	میں
	م سن ديد يوه مر 60 بوت مين در تواحت دين بين- تاريخ	نام اور د ستخط

سمپنی ممبران کو ویڈیو کا نفرنس کی سہوات کے لیے جگہ سے متعلق معلومات سالانہ اجلاس عام کی تاریخ سے کم از کم 5روز قبل آگاہ کرنے کے ساتھ ایسی سہولت تک رسائی کے لیے ضروری معلومات سے آگاہ کرے گی۔

كمينزا يك 2017 كي آئم 6 كي سيكشن 134(3) كے تحت اسٹيٹمنٹ

به اسٹیٹمنٹ کمپنی کے 26 اکتوبر 2019 کومنعقد ہونے والے سالانہ اجلاس عام میں زیر بحث لائے حانے والے خصوصی کاروبار کے حوالے سے حقائق کی وضاحت پر مشتمل ہے۔

سيكور ثير اينڈ الليجينج كميش آف ياكستان نے 31مئي 2016 كو اپنے SRO نمبر (1)470 كا 2016 کے ذریعے احازت دی ہے کہ تمپنی اپنے شیئر ہولڈرز کو آڈٹ شدہ حیابات، آڈیٹر اور ڈائر یکٹر ز کی ر پورٹ کی فراہمی پرنٹ شدہ کا پی کے بجائے سی ڈی /ڈی وی ڈی / پواپس بی کے ذریعے ان کے ر جسٹر ڈایڈریس پر جھیج سکتی ہے، مذکورہ رضامندی کمپنی کے اجلاس عام میں شیئر ہولڈرز سے بھی حاصل کی گئی ہے اور پرنٹ شدہ کا پی میں دلچیسی رکھنے والے شیئر ہولڈرز کو مذکورہ معلومات کا ہارڈ کا بی کی صورت میں بھی فراہم کی جائے گی۔

بییر کے بغیر امور کی انجام دہی اور ماحولیاتی ذمہ داری کی تنکمیل کے بیش نظر، برشین ایل بی جی (پاکتان) کمیٹڈ نے شیئر ہولڈرز سے منظوری کوسامنے رکھاہے تاکہ عمینی کے سالانہ آڈٹ شدہ حسابات ممبران کے رجسٹر ڈایڈریس پر CD/DVD/USB کے ذریعے ارسال کیاجائے۔

غير دعويٰ شده دُيوبدُ ندُ اور بونس شيئر ز

شیئر ہولڈرز جو کسی بھی وجہ ہے اپنے منافع منقسمہ کا دعویٰ جمع نہیں کراسکے یا اپنے فزیکل شیئر ز حاصل نہیں کریائے انہیں تجویز دی جاتی ہے کہ وہ ہمارے شیئر رجسٹر ار سیسر ز THK ایسوسی ایش (پرائیویٹ) لمیٹٹ سے رابطہ کرتے ہوئے اپنے غیر دعویٰ شدہ منافع منقسمہ یا بقایہ شیئرز حاصل کر میسیمتعلق معلومات حاصل کریں۔

براہ مہر مانی توجہ فرمائیں کہ کمپنسز ایکٹ 2017 کے سیکشن 244 کی تعمیل میں، متعلقہ طریقہ کی تکیل کے بعد، مقررہ تاریخ سے 3سال کی مدت کے دوران تمام غیر دعویٰ شدہ اور قابل ادائمیگی کلیم وفاقی حکومت کے پاس جمع کر دیئے جائیں گے اور شیئر زکی صورت میں انہیں سیکورٹیز اینڈ السجينج تميثن آف ماكستان كوارسال كردياحائے گا۔

اجلاس کی اطلاع اور سالانه اکاؤنٹس کی تر سیل

سیکورٹیز اینڈا میم چینج کمیشن آف پاکتان کے 8 ستمبر 2014 کو جاری کر دہ SRO787(1)2014 کے مطابق، شیئر ہولڈرز کے پاس سالانہ آڈٹ شدہ حسابات اور اجلاس عام کی اطلاع ای میل کے ذریعے حاصل کرنے کا اختیار ہے۔ تمپنی کے شیئر ہولڈرز سے درخواست کی جاتی ہے وہ اپنے رائے سیمارے ثیئر رجسٹر ارز میسرز THK ایسوسی ایٹس (پرائیویٹ) لمیٹڑ، پہلی منزل، 40سی، بلاك 6، بي اي سي ايج ايس، شاہر اه فيصل، كراچي كو آگاه كريں تا كه ريكارڈ كواپ ڈيٹ كيا جائے، اگروہ سالانہ حسابات اور اجلاس عام کی اطلاع ای میل کے ذریعے حاصل کرناچاہتے ہیں یااگر کوئی شیئر ہولڈر اس کے علاوہ ان حسابات اور اطلاع کی ہارڈ کانی کی درخواست کر تاہے تو اسے ایسی درخواست سے 7 دن کے اندر مفت میں فراہم کی جائے گی۔



53ويسالانه اجلاس عام كي اطلاع

- (iii) پراکسی د ستاویز پر دو گواہوں کے د ستخط، مہر لگے ہوں جس میں ان کے نام، ایڈریس، سی این آئی سی نمبر اور دستخط نما مال ہوں۔
- (iv) سى ڈى سى اکاؤنٹ ہولڈرز کوسیکورٹیزاینڈالینچینج کمیش آف پاکستان (ایس ای سی بی) کی جانب سے جاری کر دہ سر کلر نمبر 1 بتاریخ 26 جنوری 2000 میں درج ہدایات کی تعمیل

الف) اجلاس میں شرکت کے لیے:

- افراد کی صورت میں اکاؤنٹ ہولڈر باسب اکاؤنٹ ہولڈر، باوہ شخص جس کی سیکورٹیز گروپ اکاؤنٹ میں ہیں، اور ان کے کوا ئف قواعد کے مطابق اپ لوڈ شدہ ہیں، انہیں اجلاس میں شرکت کے وقت اپنی شاخت کی تصدیق کے لیے اصل شاختی کارڈ یا یاسپورٹ اینے ہمر اہ لائیں۔
- (ii) سینٹر ل ڈیازٹری ممپنی (سی ڈی سی) میں رجسٹر ڈ ممبر ان سے گزارش ہے کہ وہ بھی سی ڈی ایس میں اینے کوا ئف، آئی ڈی نمبر اور اکاؤنٹ نمبر ہمراہ لائیں۔
- (iii) کارپوریٹ ادارے کی صورت میں، بورڈ آف ڈائر بکٹرز کی قرار داد /یاور آف اٹارٹی کے ساتھ نامز و شخص کے دستخط کے نمونے اجلاس کے وقت پیش کرنے ہوں گے (اگر پہلے فراہم نہیں کئے گئے ہیں)۔

یراکسزے تقررکے لیے:

- افراد کی صورت میں اکاؤنٹ ہولڈریاسب اکاؤنٹ ہولڈر، یاوہ شخص جس کی سیکورٹیز گروپ اکاؤنٹ میں ہیں ، اور ان کے رجسٹریشن کی تفصیل قواعد کے مطابق اپ لوڈشدہ ہیں،انہیں کمپنی کی ضروریات کے مطابق پراکسی فارم جمع کرانے ہوں گے۔
- (ii) پراکسی فارم پر دو گواہوں کے دستخط کے ساتھ ان کے نام، ایڈریس اور سی این آئی سی نمبر بھی فارم پر درج ہونے جا ہئیں۔
- (iii) پراکسی اور بینیفشل اونرز کے سی این آئی سی پایاسپورٹ کی تصدیق شدہ کاپیال پراکسی فارم کے ساتھ جمع کرانے ہوں گے۔
- (iv) پراکسی کو اپنااصل سی این آئی سی اور پاسپورٹ اجلاس میں شرکت کے وقت ہمراہ
- (v) کاربوریٹ اداروں کو بورڈ آف ڈائر یکٹرز کی قرار داد / پاور آف اٹارٹی کے ساتھ نامز د شخص کے دستخط کے نمونے پراکسی فارم کے ساتھ جمع کرانے ہوں گے۔

ممبران کے بیتے میں تبدیلی:

ممبران سے درخواست کی جاتی ہے کہ ان کے ایڈریس میں کسی تبریلی کی صورت میں فوری طور پر شیئر رجسٹر ارزمیسر زTHK ایسوسی ایٹس (پرائیویٹ) کمیٹٹ کومطلع کر س۔

فعال سی این آئی سی کی کاپیاں جمع کر انا (لازمی)

وہ ممبران جنہوں نے اپنے موثر سی این آئی سی کی تصدیق شدہ فوٹو کا بی انجھی تک جمع نہیں کر ائی ان سے درخواست ہے کہ وہ جلداز جلدانچ سی این آئی سی کی کاپیاں بہتے فولیو نمبر براہ راست لمپنی کے شیئرر جسٹرار کے پاس جمع کرائیں۔

الیکٹر انک طریقہ کارے منافع منقسمہ کی ادائیگی (لازمی)

کمپنیز ایکٹ 2017 کے سیکشن 242 کے تحت، لسٹڈ شمپنی کے لیے لازم ہے کہ وہ اپنے شیئر ہولڈرز کو منافع منقسمہ کی ادائیگی صرف الیکٹر انک طریقے سے ان کے فراہم کر دہ بینک اکاؤنٹ میں ہی کرے گی۔

فریکل شیئر زکی صورت میں، منافع منقسمہ کی براہ راست بینک اکاؤنٹس میں وصولی کے بیش نظر، شیئر ہولڈرز سے گزارش کی جاتی ہے کہ وہ کمپنی کی ویب سائٹ پر موجودایے الیکٹر انک کریڈٹ مینڈیٹ فارم پر کرکے سی این آئی سی کی کاپی کے ہمراہ دستخط شدہ فارم کمپنی کے رجسٹر ارکے پاس

سی ڈی سی میں شیئر ز کی تحویل کی صورت میں الیکٹر انک کریڈٹ مینڈیٹ فارم لاز می طور پر براہ راست شیئر ہولڈر کے بروکر /شر اکت دار /سی ڈی سی اکاؤنٹ سر وسز کے پاس جمع کرانے ہوں

اکم فیکس آرڈ نینس 2001 کے سیکشن 150 کے تحت اکم فیکس کی کثوتی:

ا نکم طیکس آرڈیننس 2001کے سیکشن 150اور کیم جولائی 2019سے نافذ فنانس ایکٹ 2019 کے ضابطوں کے مطابق منافع منقسمہ کی آمدنی ودہولڈنگ ممیکس کا نفاذ ان کے شیئر ہولڈنگ اسٹیٹس" فائلر/ نان فائلر" کے مطابق بالترتیب 15 اور 30 فیصد کے حساب سے ہو گا۔، فیڈرل بورڈ آف ریوینوسے موصول شدہ وضاحت کے مطابق، پرنسپل شیئر ہولڈراور جوائث ہولڈر(ز)کے " فائلر/ نان فائلر" اسٹیٹس پر اوراُن کے شیئر ہولڈنگ تناسب / حصوں پر و دہولڈنگ ٹیکس علیحدہ متعین کیاجائے گا۔اس حوالے سے جوائٹ شیئر ہولڈرز کے ساتھ شیئر ز ر کھنے والے ممبر ان سے درخواست ہے کہ وہ اپنی تحویل میں موجو د شیئر زسے متعلق پر نسپل شیئر ہولڈر اور جوائنٹ ہولڈرز کے شیئر ہولڈنگ تناسب ہمارے رجسٹر ارز کو تحریری طور پر درج ذیل کے مطابق فراہم کریں:

بئر ہولڈر	جوائنٹ ثب	ئرً ہولڈر	رنپلشي		
شیئر ہولڈنگ کا تناسب (شیئرز کی تعداد)	نام اور CNIC نمبر	شیئر ہولڈنگ کا تناسب (شیئرز کی تعداد)	200110	مجموعی شیئرز	قوليو/CDS اکاؤنٹ نمبر

مطلوبہ معلومات ہمارے رجسٹر ارز کو 19اکتوبر 2019 تک موصول ہونی جا پیئے بصورت دیگر تصور کیا جائے گا کہ پرنسپل شیئر ہولڈر اور جوائٹ ہولڈر(ز) کی تحویل میں مساویشیئرز



53ويسالانه اجلاس عام كي اطلاع

بذریعہ ہذامطلع کیاجا تاہے کہ برشین ایل پی جی (یا کتان) کمیٹڈ کا 53وال سالانہ اجلاس عام بروز ہفتہ ، 26 اکتوبر 2019 کو شنج 11 بجے ، ماروی ہال، ہو ٹل مہران، مین شاہر اہ فیصل، کر ایچی میں منعقد کیا جائے گا، جس میں درج ذیل کاروباری امور انجام دیئے جائیں گے:

- 24 اکتوبر 2018 کو منعقد ہونے والے سالانہ اجلاس عام کی کارروائی کی توثیق کرنا۔
- 30 جون 2019 کو ختم شدہ سال کے لیے ڈائر یکٹرز اور آڈیٹرز کی رپورٹ کے ساتھ آڈٹ شدہ حسابات کی رپورٹس پر غوروخوض اور
- 30 جون 2019 کوختم شدہ سال کے لیے 1.0رویے فی شیئر بحساب 10 فیصد کاحتمی نقد منافع منقسمه ادا کرنے کی منظوری۔
- 30 جون 2020 کو ختم ہونے والے مالیاتی سال کے لیے آڈیٹرز کی تعیناتی اور ان کے مشاہر ہے کا تعین ۔ کمپنی کے بورڈ آف ڈائر کیٹر ز نے ریٹائر ہونے والے آڈیٹر زمیسر زار ننگ ینگ فورڈ روڈز، چارٹر ڈ اکاؤ نٹنٹس کی 30جون 2020کو ختم ہونے والے سال کے لیے دوبارہ تعیناتی کی تجویز دی ہے۔ریٹائر ہونے والے آڈیٹر زنے

کراچی: 5اكتوبر2019

کتابوں کی بندش:

کمپنی کے شیئر ٹرانسفر بکس 20اکتوبر 2019 تا 26 اکتوبر 2019(دونوں دن شامل ہیں) تک بند ر ہیں گے۔ ہمارے شیئر رجسٹر ارز ملیسر ز THK ایسوسی ایٹس (پرائیویٹ) کمیٹیڈ، پہلی منز ل،40 سی، بلاک 6، پی ای سی ای ایس، کراچی کے پاس 19 اکتوبر 2019 کو کاروبار کے اختتام تک وصول ہونے والی متنقلیوں کوٹرانسفر کے لیے بروقت تصور کیا جائے گا جیسا کہ بورڈ آف ڈائر میٹر ز اور اجلاس کے شر کاءنے تجویز بھی کیاہے۔

اہلیت کی بنیاد پر 30جون 2020 کو ختم ہونے والے سال کے لیے خو د کو پیش

چیئر مین کی اجازت سے کسی دیگر کاروبار پر غور۔

خصوصی کاروبار:

کمپنی کے شیئر ہولڈرز کو آڈٹ شدہ حسابات، آڈیٹر اور ڈائر یکٹرز کی رپورٹ کی فراہمی سی ڈی / ڈی وی ڈی / پوایس بی کے ذریعے ان کے ر جسٹر ڈ ایڈریس پر کرنے کی منظوری دیناجس کی اجازت سیکورٹیز اینڈ ا سیجینج کمیش آف پاکستان نے 31مئی 2016کو اینے SRO نمبر 2016(1)470 کے وریعے دی ہے، اس کے ساتھ ورج زیل قرار داد کی منظوری دینا۔

"طے کیا گیا کہ ممینی کو اجازت دی جاتی ہے کہ وہ اپنے سالانہ آڈٹ شدہ حسابات، آڈیٹرز کی رپورٹ اور ڈائر بکٹرز کی رپورٹ وغیرہ (سالانہ آڈٹ شدہ اکاؤنٹس) کمپنی کے شیئر ہولڈرز کو آڈٹ شدہ حسابات ودیگر کی پرنٹ شدہ نقول کی جگہ سافٹ کالی کی صورت میں CD/DVD/USBمیں ان کے رجسٹر ڈایڈریس پر بھیج سکتی ہے جس کی اجازت سیکورٹیز اینڈ ایسجینیج کمیشن آف پاکستان نے 31مئ 2016 کو اینےSRO نمبر 1)470 کے ذریعے دے رکھی ہے۔"

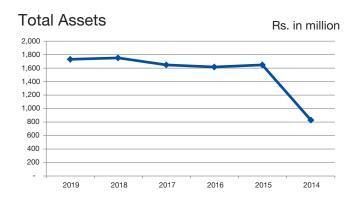
> حسب الحكم بورڈ (وہاج حسین) سمینی سیریٹری

يراكسي كاانتخاب اور سالانه اجلاس عام ميں شركت

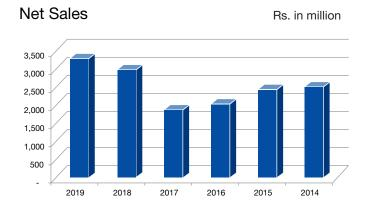
- اجلاس میں شرکت اور ووٹ دینے کے اہل ممبر اجلاس میں شرکت اور ووٹ دینے کے لیے کسی کو بطور نما ئندہ (پراکسی)مقرر کرنے کا حق حاصل ہو گا؛اور مقرر کر دہ پراکسی کو احلاس میں شرکت، اظہار رائے اور ووٹ دینے کے وہی حقوق حاصل ہوں گے جو خو د
- یراکسی کی تقرری کی منظوری کے لیبان کی دستاویزات رجسٹر ڈ آفس کو اجلاس سے 48 گھنٹے پہلے موصول ہوناضر وری ہیں۔ ممبر اور پرانسی کے سی این آئی سی یا پاسپورٹ کی تصدیق شدہ کاپیاں پر اکسی فارم کے ساتھ جمع کر انی ہوں گی۔



FINANCIAL HIGHLIGHTS

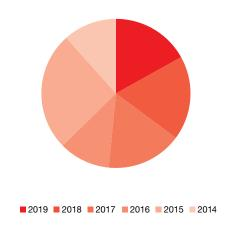




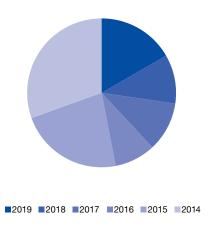




Gross Profit



Cash and Cash Equivalents





SIX YEARS SUMMARY

Six Years Summary Rupees in '000	2019	2018	2017 Restated	2016	2015	2014
Trading Results						
Net turnover	3,249,870	2,926,076	1,826,825	2,012,770	2,391,891	2,467,544
Gross profit	215,355	232,513	209,820	141,328	328,017	147,842
Operating profit	69,866	83,557	85,793	17,612	168,603	49,352
Earnings before interest, taxes, depreciation and amortisation	177,939	173,717	160,532	105,748	261,665	107,258
Earnings after tax	25,857	19,596	29,033	(7,551)	96,206	28,282
Interim dividend	-	_				
Final dividend	16,980	22,489	22,489	22,929	-	40,752
Earnings / (loss) before tax	64,974	53,581	50,631	(13,968)	150,228	45,624
Financial Position						
Share capital	224,888	224,888	224,888	224,888	224,888	226,400
Reserves and Retained Earnings	594,556	547,533	553,431	557,259	598,581	188,581
Property, plant and equipment and intangibles	1,120,320	1,195,638	1,221,019	1,139,793	1,040,987	238,311
Long-term/deferred liabilities	388,579	377,031	382,437	463,746	538,986	269,776
Inventory	75,422	95,341	50,755	37,536	41,489	11,707
Debtor	23,422	17,654	5,001	11,400	17,581	15,450
Creditor	91,342	179,374	104,014	110,927	143,551	149,837
Total Assets	1,731,847	1,750,238	1,643,693	1,610,335	1,641,151	825,945
Total current assets	437,872	402,295	301,658	331,917	443,387	479,211
Total current liabilities	523,824	600,786	482,937	364,442	289,790	154,626
Number of issued shares	22,489	22,489	22,489	22,489	22,489	22,640
Cash & Cash equivalents	173,732	110,922	111,924	92,869	234,771	317,826
Investors Information						
Profitability Ratios						
Gross profit ratio	6.63%	7.95%	11.49%	7.02%	13.71%	5.99%
Profit / (loss) before tax to sales	2.00%	1.83%	2.77%	-0.69%	6.28%	1.85%
Profit / (loss) after tax in percent of sales	0.80%	0.67%	1.59%	-0.38%	4.02%	1.15%
EBITDA Margin to sales	5.48%	5.94%	8.79%	5.25%	10.94%	4.35%
Return on equity/ capital employed	3.16%	2.54%	3.73%	-0.97%	11.68%	6.82%
Activity / Turnover Ratios						
Inventory turnover ratio (in times)	35.54	36.87	36.63	47.36	77.60	47.52
Inventory turnover ratio (no. of days)	10	10	10	8	5	8
Debtor turnover ratio (in times)	158.24	258.32	222.77	138.90	144.83	127.47
Debtor turnover ratio(no.of days)	2	1	2	3	3	3
Creditor turnover ratio (in times)	22.42	19.01	13.82	13.60	13.77	13.83
Creditor turnover ratio (no. of days)	16	19	26	27	27	26
Operating cycle (no. of days)	(4)	(8)	(15)	(16)	(19)	(16)
Total assets turnover ratio (in times)	1.87	1.72	1.12	1.24	1.94	3.07
Total assets turnover ratio (in days)	195.54	211.68	325.08	294.82	188.24	118.81
Liquidity Ratios						
Current ratio	0.84	0.67	0.62	0.91	1.53	3.10
Quick/ acid test ratio	0.69	0.51	0.52	0.81	1.39	3.02
Cash to Current Liabilities	0.33	0.18	0.23	0.25	0.81	2.06
Investment/Market Ratios						
Earnings / (loss) per share	1.15	0.87	1.29	(0.34)	4.26	1.25
Break-up value per share	36.44	34.35	34.61	34.78	24.40	18.33
Cash Flows						
Net cash flow from operating activities	93,135	68,580	187,794	(1,526)	174,932	186,022
Net cash flow from investing activities	(22,353)	(61,494)	(151,638)	(154,125)	(75,929)	(34,195)
Net cash flow from financing activities	(7,972)	(8,088)	(17,101)	13,749	[182,109]	(37,242)
Net (decrease) / increase in cash and cash equivalents	62,810	(1,002)	19,055	(141,902)	(83,106)	114,585



HORIZONTAL ANALYSIS OF FINANCIAL STATEMENTS

	2019	2018	2017 Restated	2016	2015	2014
			Rupe	ee 000		
Balance Sheet						
Non-current assets	1,293,975	1,347,943	1,342,035	1,278,418	1,197,764	346,734
Current assets	437,872	402,295	301,658	331,917	443,387	479,211
Total assets	1,731,847	1,750,238	1,643,693	1,610,335	1,641,151	825,945
Equity	544,679	497,656	503,554	507,382	537,610	401,543
Surplus on revaluation of fixed assets	274,765	274,765	274,765	274,765	274,765	-
Non-current liabilities Current Liabilities	388,579 523,824	377,031 600,786	382,437 482,937	463,746 364,442	538,986 289,790	269,776 154,626
Total equity and liabilities	1,731,847	1,750,238	1,643,693	1,610,335	1,641,151	825,945
			1,040,070			023,743
Net sales Cost of product sold	3,249,870 (3,034,515)	2,926,076 (2,693,563)	1,826,825 (1,617,005)	2,012,770 (1,871,442)	2,391,891 (2,063,874)	2,467,544 (2,319,702)
Gross profit	215,355	232,513	209,820	141,328	328,017	147,842
Administrative expenses	(106,575)	(108,690)	(92,102)	(80,816)	(73,320)	(53,290)
Distribution and marketing expenses	(68,780)	(64,224)	(62,752)	(65,283)	(90,100)	(68,965)
Other income	42,645	35,525	49,812	45,133	25,949	31,662
Other expenses	(12,779)	(11,567)	(18,985)	(22,750)	(21,943)	(7,897)
	(145,489)	(148,956)	[124,027]	[123,716]	(159,414)	(98,490)
Operating profit	69,866	83,557	85,793	17,612	168,603	49,352
Finance costs	(4,892)	(29,976)	(35,162)	(31,580)	(18,375)	[3,728]
Profit / (loss) before taxation	64,974	53,581	50,631	[13,968]	150,228	45,624
	2019	2018	2017 crease/(decrease	2016	2015	2014
Balance Sheet		70 111	crease, (decrease	over preceduli	g year	
Non-current assets	-4.00%	0.44%	4.98%	6.73%	245.44%	-10.41%
Current assets	8.84%	33.36%	-9.12%	-25.14%	-7.48%	21.79%
Total assets	-1.05%	6.48%	2.07%	-1.88%	98.70%	5.82%
Equity	9.45%	-1.17%	-0.75%	-5.62%	33.89%	1.29%
Non-current liabilities	3.06%	-1.41%	-17.53%	-13.96%	99.79%	32.80%
Current Liabilities	-12.81%	24.40%	32.51%	25.76%	87.41%	-14.53%
Total equity and liabilities	-1.05%	6.48%	2.07%	-1.88%	98.70%	5.82%
Net sales	11.07%	60.17%	-9.24%	-15.85%	-3.07%	4.96%
Cost of product sold	12.66%	66.58%	-13.60%	-9.32%	-11.03%	7.86%
Gross profit	-7.38%	10.82%	48.46%	-56.91%	121.87%	-26.13%
Administrative expenses	-1.95%	18.01%	13.97%	10.22%	37.59%	11.00%
Distribution and marketing expenses	7.09%	2.35%	-3.88%	-27.54%	30.65%	3.85%
Other operating income Other operating expenses	20.04% 10.48%	-28.68% -39.07%	10.37% -16.55%	73.93% 3.68%	-18.04% 177.87%	36.98% -46.05%
Operating profit	-16.39%	-2.61%	387.13%	-89.55%	241.63%	-47.61%
Finance costs	-83.68%	-14.75%	11.34%	71.86%	392.89%	-8.47%
Profit before taxation	21.26%	5.83%	-462.48%	-109.30%	229.27%	-49.38%
	21.2070	0.0070	+02.4070	707.0070	///	÷7.0070



VERTICAL ANALYSIS OF FINANCIAL STATEMENTS

	2019		2018		2017		2016		2015		2014	
i	Rupee 000	%	Rupee 000	%	Rupee 000	% -	Rupee 000	%	Rupee 000	%	Rupee 000	% -
										i	Restated	
salance Sheet												
Non-current assets	1,293,975	75%	1,347,943	77%	1,342,035	82%	1,278,418	26%	1,197,764	73%	346,734	42%
Surrent assets	437,872	25%	402,295	23%	301,658	18%	331,917	21%	443,387	27%	479,211	28%
fotal assets	1,731,847	100%	1,750,238	100%	1,643,693	100%	1,610,335	100%	1,641,151	100%	825,945	100%
	000	9		ò		9		òcc	, E	ò	7	òòò
Equity	344,077	0/10		7070		0 70		27.0	010'/66	0/22	401,343	4 7 70
surplus on revaluation of fixed assets	274,765	16%	274,765	16%	274,765	17%	274,765	17%	274,765	17%		
Non-current liabilities	388,579	22%	377,031	22%	382,437	23%	463,746	29%	538,986	33%	269,776	33%
Surrent Liabilities	523,824	30%	982'009	34%	482,937	29%	364,442	23%	289,790	18%	154,626	19%
fotal equity and liabilities	1,731,847	100%	1,750,238	100%	1,643,693	100%	1,610,335	100%	1,641,151	100%	825,945	100%
Vet sales	3,249,870	100%	2,926,076	100%	1,826,825	100%	2,012,770	100%	2,391,891	100%	2,467,544	100%
Cost of product sold	(3,034,515)	-93%	(2,693,563)	-92%	(1,617,005)	%68-	(1,871,442)	-93%	(2,063,874)	%98-	(2,319,702)	%46-
Bross profit	215,355	7%	232,513	8%	209,820	11%	141,328	7%	328,017	14%	147,842	%9
Administrative expenses	(106 575)	-3%	(108 6901)	%7-	[92 102]	-5%	[80.814]	%1/-	[73 320]	-3%	[153 29U]	%6-
Distribution and marketing expenses	(68,780)	-2%		-2%		-3%		-3%	(90,100)	%4-	(68,965)	-3%
Other operating income	42,645	1%		1%		3%		2%	25,949	1%	31,662	1%
Other operating expenses	[12,779]	-0.4%	[11,567]	-0.4%		-1%	(22,750)	-1%	(21,943)	-1%	[7,897]	0.3%
	[145,489]	%4-	[148,956]	-5%	(124,027)	-7%	(123,716)	%9-	[159,414]	-7%	[98,490]	%4-
Operating profit	998'69	2%	83,557	3%	85,793	2%	17,612	1%	168,603	7%	49,352	2%
inance costs	[4,892]	-0.2%	[29,976]	-1%	(35,162)	-2%	(31,580)	-2%	(18,375)	-1%	(3,728)	-0.2%
Profit / (loss) before taxation	64,974	2%	53,581	2%	50,631	3%	(13,968)	-1%	150,228	%9	45,624	2%
		l		l				l				



STATEMENT OF COMPLIANCE WITH LISTED COMPANIES (CODE OF CORPORATE **GOVERNANCE)** REGULATIONS, 2017

For the year ended 30 June 2019

The Company has complied with the requirements of the Regulations in the following manner:

- 1. The total number of directors are 9 as per the following:
 - Male: Female: 1 h.
- 2. The composition of board is as follows:

Category	Name
Independent Director	Maj.Gen Rafi ullah Khan (R)
Other Non-Executive Directors	Mr. Shahriar D. Sethna
	Ms. Hamdia Fatin Niazi
	Mr. Darayus T.Sethna
	Mr. Tassaduq Hussain Niazi
	Mr. Etrat Hussain Rizvi
Executive Directors	Mr. Asad Alam Niazi
	Mr. Saifee Zakiuddin
	Mr. Khalid Dar

- 3. The Directors have confirmed that none of them is serving as a director on more than five listed companies, including this company (excluding the listed subsidiaries of listed holding companies where applicable).
- The Company has prepared a Code of Conduct and has ensured that appropriate steps have been taken to disseminate it throughout the Company along with its supporting policies and procedures.
- 5. The Board has developed a vision/mission statement, overall corporate strategy and significant policies of the Company. A complete record of particulars of significant policies along with the dates on which they were approved or amended has been maintained.
- 6. All the powers of the Board have been duly exercised and decisions on relevant matters have been taken by Board/ Shareholders as empowered by the relevant provisions of the Act and these Regulations.
- 7. The meetings of the Board were presided over by the Chairman and, in his absence, by a director elected by the Board for this purpose. The Board has complied with the requirements of Act and the Regulations with respect to frequency, recording and circulating minutes of meeting of Board.



- 8. The Board of directors have a formal policy and transparent procedures for remuneration of Directors in accordance with the Act and these Regulations.
- 9. During the year Board has arranged Director's Training for one Director.
- 10. These was no change in position of chief financial officer, company secretary and Head of Internal Auditor during the year.
- 11. CFO and CEO duly endorsed the financial statements before approval of the Board.
- 12. The Board has formed following Committees comprising of members given below:

a) Audit Committee	
Name	Category
Ms. Hamdia Fatin Niazi	Chairperson
Mr. Shahriar D.Sethna	Member
Mr. Darayaus T. Sethna	Member

b) Human Resource and Remuneration Comm	ittee
Name	Category
Mr. Darayus T. Sethna	Chairman
Mr. Asad Alam Niazi	Member
Ms. Hamdia Fatin Niaz	Member

- 13. The terms of reference of the aforesaid committees have been formed, documented and advised to the Committee for compliance.
- 14. The frequency of meetings (quarterly/half yearly/yearly) of the Committees were as per following:

a) Audit Committee	04 Meetings were held during the
	FY 2018-19
b) HR and Remuneration Committee	01 Meetings were held during the
	FY 2018-19



STATEMENT OF COMPLIANCE WITH LISTED COMPANIES (CODE OF CORPORATE **GOVERNANCE)** REGULATIONS, 2017

For the year ended 30 June 2019

- 15. The Board has set up an effective internal audit function, who are considered suitably qualified and experienced for the purpose and are conversant with the policies and procedures of the Company.
- 16. The statutory auditors of the Company have confirmed that they have been given a satisfactory rating under the quality control review program of the ICAP and registered with Audit Oversight Board of Pakistan, that they or any of the partners of the firm, their spouses and minor children do not hold shares of the company and that the firm and all its partners are in compliance with International Federation of Accountants (IFAC) quidelines on code of ethics as adopted by the ICAP.
- 17. The statutory auditors or the persons associated with them have not been appointed to provide other services except in accordance with the Act, these regulations or any other regulatory requirement and the auditors have confirmed that they have observed IFAC guidelines in this regard.
- 18. We confirm that all other requirements of the Regulations have been complied with.

Asad Alam Khan Chief Executive Officer

Dated: September 20, 2019





EY Ford Rhodes Chartered Accountants Progressive Plaza, Beaumont Road P.O. Box 15541, Karachi 75530 Pakistan UAN: + 9221 111 11 39 37 (EYFR) Tel: +9221 3565 0007-11 Fax: +9221 3568 1965 ey.khi@pk.ey.com ey.com/pk

To the members of Burshane LPG (Pakistan) Limited

Review Report on the Statement of Compliance contained in Listed Companies (Code of Corporate Governance) Regulations, 2017

We have reviewed the enclosed Statement of Compliance with the Listed Companies (Code of Corporate Governance) Regulations, 2017 (the Regulations) prepared by the Board of Directors of Burshane LPG (Pakistan) Limited for the year ended 30 June 2019 in accordance with the regulations of regulation 40 of the Regulations.

The responsibility for compliance with the Regulations is that of the Board of Directors of the Company. Our responsibility is to review whether the Statement of Compliance reflects the status of the Company's compliance with the provisions of the Regulations and report if it does not and to highlight any non-compliance with the requirements of the Regulations. A review is limited primarily to inquiries of the Company's personnel and review of various documents prepared by the Company to comply with the Regulations.

As a part of our audit of the financial statements we are required to obtain an understanding of the accounting and internal control systems sufficient to plan the audit and develop an effective audit approach. We are not required to consider whether the Board of Directors' statement on internal control covers all risks and controls or to form an opinion on the effectiveness of such internal controls, the Company's corporate governance procedures and risks.

The Regulations require the Company to place before the Audit Committee, and upon recommendation of the Audit Committee, place before the Board of Directors for their review and approval, its related party transactions and also ensure compliance with the requirements of section 208 of the Companies Act, 2017. We are only required and have ensured compliance of this requirement to the extent of the approval of the related party transactions by the Board of Directors upon recommendation of the Audit Committee. We have not carried out procedures to assess and determine the Company's process for identification of related parties and that whether the related party transactions were undertaken at arm's length price or not.

Based on our review, nothing has come to our attention which causes us to believe that the Statement of Compliance does not appropriately reflect the Company's compliance, in all material respects, with the requirements contained in the Regulations as applicable to the Company for the year ended 30 June 2019.

Further, we highlight below instance of non-compliance with the requirement of the Regulations as reflected in the paragraph reference where these are stated in the Statement of Compliance:

Reference Description

- There is only one independent director on the Board of Directors of the Company.
- II. 12 There is no independent director in the below mentioned committees of the Board of Directors of the Company:
 - Audit Committee
 - Human Resource and Remuneration Committee




Reference Description

12 The Chairman of the Audit Committee and Human Resource and Remuneration Committee is not an independent director.

Chartered Accountants

Place: Karachi

Date: 30 September 2019





EY Ford Rhodes Chartered Accountants Progressive Plaza, Beaumont Road P.O. Box 15541, Karachi 75530 Pakistan UAN: + 9221 111 11 39 37 (EYFR) Tel: +9221 3565 0007-11 Fax: +9221 3568 1965 ey.khi@pk.ey.com ey.com/pk

INDEPENDENT AUDITORS' REPORT

To the members of Burshane LPG (Pakistan) Limited

Report on the Audit of the Unconsolidated Financial Statements

Opinion

We have audited the annexed unconsolidated financial statements of Burshane LPG (Pakistan)
Limited (the Company), which comprise the unconsolidated statement of financial position as at 30
June 2019, and the unconsolidated statement of profit or loss, the unconsolidated statement of
other comprehensive income, the unconsolidated statement of changes in equity, the unconsolidated
statement of cash flows for the year then ended, and notes to the unconsolidated financial
statements, including a summary of significant accounting policies and other explanatory information,
and we state that we have obtained all the information and explanations which, to the best of our
knowledge and belief, were necessary for the purposes of the audit.

In our opinion and to the best of our information and according to the explanations given to us, the unconsolidated statement of financial position, the unconsolidated statement of profit or loss, the unconsolidated statement of other comprehensive income, the unconsolidated statement of changes in equity and the unconsolidated statement of cash flows together with the notes forming part thereof conform with the accounting and reporting standards as applicable in Pakistan and give the information required by the Companies Act, 2017 (XIX of 2017), in the manner so required and respectively give a true and fair view of the state of the Company's affairs as at 30 June 2019 and of the profit, its other comprehensive income, the changes in equity and its cash flows for the year then ended.

Basis for Opinion

We conducted our audit in accordance with international Standards on Auditing (ISAs) as applicable in Pakistan. Our responsibilities under those standards are further described in the Auditor's Responsibilities for the Audit of the Unconsolidated Financial Statements section of our report. We are Independent of the Company in accordance with the International Ethics Standards Board for Accountants' Code of Ethics for Professional Accountants as adopted by the Institute of Chartered Accountants of Pakistan (the Code) and we have fulfilled our other ethical responsibilities in accordance with the Code. We believe that the audit evidence we have obtained is sufficient and appropriate to provide a basis for our opinion.

Key Audit Matters

Key audit matters are those matters that, in our professional judgment, were of most significance in our audit of the unconsolidated financial statements of the current period. These matters were addressed in the context of our audit of the unconsolidated financial statements as a whole, and in forming our opinion thereon, and we do not provide a separate opinion on these matters.



Following are the key audit matters:

S No.	Key audit matters	How our audit addressed the key audit matter
1.	Revenue	
	As disclosed in note 27 to the unconsolidated financial statements, the Company reported revenue of Rs. 3.25 billion from sale of Liquelied Petroleum Gas (LPG) which reflects an increase of 11% from the previous year. We focused on revenue as a key audit area due to high volume of transactions and an increase in the revenue from the previous year.	We performed a range of audit procedures in relation to revenue including the following: We considered the appropriateness of the Company's revenue recognition accounting policies; We obtained understanding of the revenue related processes; We performed substantive analytical procedures based on historical sales, seasonal fluctuation and review of prices charged to customers including changes made during the year: We performed test of details on revenue recognised during the year, on a sample basis, including review of order receipt, invoicing and dispatch; We performed cut-off procedures on transactions occurring either immediately hafore or after the year end to assess the recording of revenue in correct accounting period; and We also assessed the adequacy of the disclosures made in respect of revenue in accordance with the financial reporting standards.
2.	Adoption of IFRS 9 - Financial Instruments	
	As referred to in note 2.5 to the accompanying unconsolidated financial statements, the Company has adopted IFRS 9 with effect from 1 July 2018. IFRS 9 requires the Company to calculate loss allowances for financial assets using expected credit loss (ECL) model as against the incurred loss model previously applied by the management. Assessment of allowance for ECL against trade debts requires significant judgement, estimates and assumptions applied by the management including historical credit loss experience	Our key audit procedures in this area included, amongst others, review of the methodology developed and applied by the management to estimate the allowance for ECL against trade debts. We considered and evaluated the assumptions used in applying the ECL model based on historical information and qualitative factors as relevant for such estimates. Further, we assessed the integrity and quality of the data used for allowance for ECL computation based on the accounting records and information system of the Company as well as the external sources used for this purpose.



S No.	Key audit matters	How our audit addressed the key audit matter
	adjusted with forward-looking macro-economic information.	We checked the mathematical accuracy of the ECL model by performing recalculation on test basis.
	Given the significance of the estimates and judgments used by the management related to the calculation of allowance for ECL as well as	We assessed the reasonableness of judgments exercised by the management.
	incremental qualitative and quantitative disclosure, we considered this as a key audit matter.	We further assessed the adequacy of financial statement disclosures in accordance with the applicable financial reporting framework.

Information Other than the Unconsolidated Financial Statements and Auditor's Report Thereon

Management is responsible for the other information. The other information comprises of information included in the Annual Report, but does not include the unconsolidated financial statements and our auditor's report thereon.

Our opinion on the unconsolidated financial statements does not cover the other information and we do not express any form of assurance conclusion thereon.

In connection with our audit of the unconsolidated financial statements, our responsibility is to read the other information and, in doing so, consider whether the other information is materially inconsistent with the unconsolidated financial statements or our knowledge obtained in the audit or otherwise appears to be materially misstated. If, based on the work we have performed, we conclude that there is a material misstatement of this other information, we are required to report that fact. We have nothing to report in this regard.

Responsibilities of Management and Board of Directors for the Unconsolidated Financial Statements

Management is responsible for the preparation and fair presentation of the unconsolidated financial statements in accordance with the accounting and reporting standards as applicable in Pakistan and the requirements of Companies Act, 2017 (XIX of 2017) and for such internal control as management determines is necessary to enable the preparation of unconsolidated financial statements that are free from material misstatement, whether due to fraud or error.

In preparing the unconsolidated financial statements, management is responsible for assessing the Company's ability to continue as a going concern, disclosing, as applicable, matters related to going concern and using the going concern basis of accounting unless management either intends to liquidate the Company or to cease operations, or has no realistic alternative but to do so.

Board of Directors is responsible for overseeing the Company's financial reporting process.

Auditor's Responsibilities for the Audit of the Unconsolidated Financial Statements

Our objectives are to obtain reasonable assurance about whether the unconsolidated financial statements as a whole are free from material misstatement, whether due to fraud or error, and to issue an auditor's report that includes our opinion. Reasonable assurance is a high level of assurance, but is not a guarantee that an audit conducted in accordance with ISAs as applicable in Pakistan will always detect a material misstatement when it exists. Misstatements can arise from fraud or error and are considered material if, individually or in the aggregate, they could reasonably be expected to influence the economic decisions of users taken on the basis of these unconsolidated financial statements.



As part of an audit in accordance with ISAs as applicable in Pakistan, we exercise professional judgment and maintain professional skepticism throughout the audit. We also:

- Identify and assess the risks of material misstatement of the unconsolidated financial statements, whether due to fraud or error, design and perform audit procedures responsive to those risks, and obtain audit evidence that is sufficient and appropriate to provide a basis for our opinion. The risk of not detecting a material misstatement resulting from fraud is higher than for one resulting from error, as fraud may involve collusion, forgery, intentional omissions, misrepresentations, or the override of internal control.
- Obtain an understanding of internal control relevant to the audit in order to design audit
 procedures that are appropriate in the circumstances, but not for the purpose of expressing an
 opinion on the effectiveness of the Company's internal control.
- Evaluate the appropriateness of accounting policies used and the reasonableness of accounting
 estimates and related disclosures made by management.
- Conclude on the appropriateness of management's use of the going concern basis of accounting and, based on the audit evidence obtained, whether a material uncertainty exists related to events or conditions that may cast significant doubt on the Company's ability to continue as a going concern, if we conclude that a material uncertainty exists, we are required to draw attention in our auditor's report to the related disclosures in the unconsolidated financial statements or, if such disclosures are inadequate, to modify our opinion. Our conclusions are based on the audit evidence obtained up to the date of our auditor's report. However, future events or conditions may cause the Company to cease to continue as a going concern.
- Evaluate the overall presentation, structure and content of the unconsolidated financial statements, including the disclosures, and whether the unconsolidated financial statements represent the underlying transactions and events in a manner that achieves fair presentation.

We communicate with the Board of Directors regarding, among other matters, the planned scope and timing of the audit and significant audit findings, including any significant deficiencies in internal control that we identify during our audit.

We also provide the Board of Directors with a statement that we have compiled with relevant ethical requirements regarding independence, and to communicate with them all relationships and other matters that may reasonably be thought to bear on our independence, and where applicable, related safeguards.

From the matters communicated with the Board of Directors, we determine those matters that were of most significance in the audit of the unconsolidated financial statements of the current period and are therefore the key audit matters. We describe these matters in our auditor's report unless law or regulation precludes public disclosure about the matter or when, in extremely rare circumstances, we determine that a matter should not be communicated in our report because the adverse consequences of doing so would reasonably be expected to outweigh the public interest benefits of such communication.

Report on Other Legal and Regulatory Requirements

Based on our audit, we further report that in our opinion:

 a) proper books of account have been kept by the Company as required by the Companies Act. 2017 (XIX of 2017);



- b) the unconsolidated statement of financial position, the unconsolidated statement of profit or loss, the unconsolidated statement of other comprehensive income, the unconsolidated statement of changes in equity and the unconsolidated statement of cash flows together with the notes thereon have been drawn up in conformity with the Companies Act, 2017 (XIX of 2017) and are in agreement with the books of account and returns;
- investments made, expenditure incurred and guarantees extended during the year were for the purpose of the Company's business; and
- d) zakat deductible at source under the Zakat and Ushr Ordinance, 1980 (XVIII of 1980), was deducted by the company and deposited in the Central zakat Fund established under section 7 of the Ordinance.

The engagement partner on the audit resulting in this independent auditors' report is Arif Nazeer.

Chartered Accountants

Place: Karachi

Date: 30 September 2019

Unconsolidated Statement of Financial Position

As at June 30, 2019

	Note	June 30, 2019	June 30, 2018
ACCETC		(Rupee:	s in '000)
ASSETS			
NON-CURRENT ASSETS			
Property, plant and equipment	6 7	732,090	742,636 453,002
Intangible assets Long-term investment	8	388,230 50,000	50,000
Long-term loans	9	894	1,466
Long-term deposits	10	122,761	100,839
CURRENT ASSETS		1,293,975	1,347,943
Stores and spares	11	2,415	2,606
Stock-in-trade	12	75,422	95,341
Trade debts	13	23,422	17,654
Loans and advances Deposits, prepayments and other receivables	14 15	59,615 88,936	120,714 45,071
Taxation - net	10	14,330	9,987
Cash and bank balances	16	173,732	110,922
		437,872	402,295
		1,731,847	1,750,238
EQUITY AND LIABILITIES			
EQUITY Share capital	17	224,888	224,888
Share capitat	17	224,000	
Capital reserve	18	153,458	153,458
Revenue reserves Actuarial gain / (loss) on remeasurement of	18	150,252	143,529
retirement and other service benefits	18	16,081	(24,219)
Revaluation surplus on property, plant and equipment	18	274,765	274,765
		594,556	547,533
		819,444	772,421
NON-CURRENT LIABILITIES			
Long-term loan	19	-	-
Liabilities under finance lease Deferred taxation - net	20 21	2,177	938 1,948
Cylinder and regulator deposits	22	386,402	374,145
3		388,579	377,031
CURRENT LIABILITIES		,	
Loan from a subsidiary company	23 19	50,000 254,439	50,000
Current maturity of long-term loan Current maturity of liabilities under finance lease	20	254,439 1,567	254,439 3,002
Trade and other payables	24	91,342	179,374
Unclaimed dividends	25	66,181	53,676
Accrued mark-up on long-term loan		60,295	60,295
		523,824	600,786
CONTINGENCIES AND COMMITMENTS	26	1,731,847	1,750,238

The annexed notes 1 to 47 form an integral part of these unconsolidated financial statements.

Chief Executive Officer Chief Financial Officer Director



Unconsolidated Statement of Profit Or Loss

For the Year Ended June 30, 2019

	Note	2019	2018
		(Rupees	in '000)
Sales - net	27	3,249,870	2,926,076
Cost of sales	28	(3,034,515)	(2,693,563)
Gross profit		215,355	232,513
Administrative expenses	29	(106,575)	(108,690)
Distribution and marketing expenses	30	(68,780)	[64,224]
Other income	31	42,645	35,525
Other expenses	32	(12,779)	(11,567)
Operating profit		69,866	83,557
Finance costs	33	(4,892)	(29,976)
Profit before taxation		64,974	53,581
Taxation	34	(39,117)	(33,985)
Profit for the year		25,857	19,596
Earnings per share - basic and diluted	35	Rs. 1.15	Rs. 0.87

The annexed notes 1 to 47 form an integral part of these unconsolidated financial statements.





Unconsolidated Statement of Other Comprehensive Income

For the Year Ended June 30, 2019

	2019	2018
	(Rupe	es in '000)
Profit for the year	25,857	19,596
Other comprehensive income for the year		
Items that will not be reclassified subsequently to profit or loss:		
Actuarial gain / (loss) on remeasurement of retirement and other service benefits	40,300	(3,005)
Total comprehensive income for the year	66,157	16,591

The annexed notes 1 to 47 form an integral part of these unconsolidated financial statements.

Chief Executive Officer Chief Financial Officer Director



Unconsolidated Statement of Cash Flows

For the Year Ended June 30, 2019

	Note	2019	2018
		(Rupees in '000)	
CASH FLOWS FROM OPERATING ACTIVITIES			
Cash generated from operations	39	140,325	114,826
Retirement and other service benefits		(10,288)	9,123
Finance costs paid		(4,632)	(4,621)
Taxes paid		(45,408)	(41,240)
Long-term loans - net		572	(436)
Long-term deposits - net		(21,922)	(30,853)
Cylinder and regulator deposits - net		34,488	21,781
Net cash generated from operating activities		93,135	68,580
CASH FLOWS FROM INVESTING ACTIVITIES			
Purchases of operating fixed assets	6.1	(32,543)	(14,629)
Purchase of intangible assets	7	(289)	(50,150)
Proceeds from disposal of operating fixed assets		3,765	_
Interest received		6,714	3,285
Net cash used in investing activities		(22,353)	(61,494)
CASH FLOWS FROM FINANCING ACTIVITIES			
Dividends paid		(4,475)	(5,086)
Repayment of liabilities under finance lease	20	(3,497)	(3,002)
Net cash used in financing activities		(7,972)	(8,088)
Net increase / (decrease) in cash and cash equivalents		62,810	(1,002)
Cash and cash equivalents at beginning of the year		110,922	111,924
Cash and cash equivalents at end of the year	16	173,732	110,922

The annexed notes 1 to 47 form an integral part of these unconsolidated financial statements.

Chief Executive Officer Chief Financial Officer Director



Unconsolidated Statement of Changes In Equity For the Year Ended June 30, 2019

					Reserves			
		Capital		Revenue				
	Issued, subscribed & paid-up Capital	Reserve on amalga- mation	General reserve	Unappro- priated profit (Ri	Actuarial (loss) / gain on remeasurement of retirement and other service benefits upees in '000)	Revaluation surplus on property, plant and equipment	Total reserves	Total equity
Balance as at June 30, 2017 - restated	224,888	153,458	90,000	56,422	(21,214)	274,765	553,431	778,319
Profit for the year Other comprehensive income	-	-	-	19,596	-	-	19,596	19,596
for the year	-	-	-	-	(3,005)	-	(3,005)	(3,005)
Total comprehensive income								
for the year	-	-	-	19,596	(3,005)	-	16,591	16,591
Final dividend @ Re.1 per share	-	-	-	(22,489)	-	-	(22,489)	[22,489]
Balance as at June 30, 2018	224,888	153,458	90,000	53,529	(24,219)	274,765	547,533	772,421
Impact of initial application of								
IFRS 9 (note 2.5)	-	-	-	(3,034)	-	-	(3,034)	(3,034)
Related deferred tax impact				880			880	880
	-	-	-	(2,154)	-	-	(2,154)	(2,154)
Balance as at July 01, 2018 - restated	224,888	153,458	90,000	51,375	(24,219)	274,765	545,379	770,267
Profit for the year	_	_	_	25,857	_	_	25,857	25,857
Other comprehensive income								
for the year	-	-	-	-	40,300	-	40,300	40,300
Total comprehensive income								
for the year	-	-	-	25,857	40,300	-	66,157	66,157
Final dividend @ Re.0.75 per share	-	-	-	(16,980)	-	-	(16,980)	[16,980]
Balance as at June 30, 2019	224,888	153,458	90,000	60,252	16,081	274,765	594,556	819,444

The annexed notes 1 to 47 form an integral part of these unconsolidated financial statements.

Chief Executive Officer Chief Financial Officer Director



Notes To The Unconsolidated Financial Statements

For the Year Ended June 30, 2019

1. **LEGAL STATUS AND OPERATIONS**

Burshane LPG (Pakistan) Limited (the Company) is a limited liability company incorporated in Pakistan and is listed on the Pakistan Stock Exchange. The registered office of the Company is situated at Suite 101, 1st Floor, Horizon Vista, Commercial Plot No. 10, Block - 4, Scheme No. 5, Clifton, Karachi.

The principal activity of the Company is storing, marketing and trading of Liquefied Petroleum Gas (LPG) throughout Pakistan and trading of Low Pressure Regulators (LPR).

The Company was a subsidiary of H.A.K.S. Trading (Private) Limited (HTPL). The major shareholder of HTPL was Mr. Asad Alam Niazi, Chief Executive of the holding company with 73.88% of the ordinary shares while various other shareholders held 26.12% shares. However, consequent to the approval of the scheme of arrangement for amalgamation of HTPL and the Company by the High Court of Sindh (the Court), HTPL was amalgamated with the Company on February 20, 2015, as more fully explained in note 5.

These unconsolidated financial statements (the financial statements) are separate financial statements of the Company in which investment in subsidiary is accounted for at cost less accumulated impairment losses, if any. In addition, the Company prepares consolidated financial statements which comprise of the Company's financial statements and its subsidiary's financial statements - Burshane Auto Gas (Private) Limited. The Company's another subsidiary which is Burshane Trading (Private) Limited's share capital has not been issued as at the reporting date. Geographical location and addresses of major business units of the Company are as under:

Plot No. 70, Sector 7-D, Korangi Filling Plant-1, Adjacent to Pakistan Refinery Limited, Korangi Creek

LPG Storage & filling plant

Faisalabad:

Square No. 94, Killa no. 1,2,3,4,5,6 & 7, tehsil Faisalabad, Near Abbaspur railway station.

Purpose:

LPG Storage & filling plant

BASIS OF PREPARATION 2.

2.1 Statement of compliance

These unconsolidated financial statements have been prepared in accordance with the accounting and reporting standards as applicable in Pakistan for financial reporting. The accounting and reporting standards as applicable in Pakistan comprise of International Financial Reporting Standards (IFRS), issued by International Accounting Standard Board (IASB) and Islamic Financial Accounting Standards (IFAS) issued by the Institute of Chartered Accountants of Pakistan (ICAP), as notified under Companies Act, 2017 (the Act) and, provisions of and directives issued under the Act. Where the provisions of and directives issued under the Act differ from the IFRS standards, the provisions of and directives issued under the Act have been followed.

2.2 Basis of measurement

These unconsolidated financial statements have been prepared under the historical cost convention, unless otherwise specifically stated.

2.3 Separate financial statements

These unconsolidated financial statements represent the separate financial statements of the Company. The consolidated financial statements of the Company and its subsidiary are presented separately.

2.4 Functional and presentation currency

These unconsolidated financial statements have been presented in Pakistani rupee, which is the Company's functional and presentation currency.



Notes To The Unconsolidated Financial Statements

For the Year Ended June 30, 2019

2.5 New standards, amendments and improvements effective during the year

The Company has adopted, wherever applicable, the following standards, amendments and improvements of International Financial Reporting Standards (IFRSs) which became effective for the current year:

IFRS 2 - Share based Payments: Classification and Measurement of Share Based Payments Transactions (Amendments)

IFRS 9 - Financial Instruments

IFRS 15 - Revenue from Contracts with Customers

IAS 40 - Investment Property: Transfers of Investment Property (Amendments)

IFRIC 22 - Foreign Currency Transactions and Advance Consideration

IAS 28 - Investments in Associates and Joint Ventures: Clarification that measuring investees at fair value through profit or loss is an investment-by-investment choice

The adoptions of the above standards, amendments and improvements of IFRS do not have any material impact on the unconsolidated financial statements of the Company except for IFRS 15 and IFRS 9 as described below:

IFRS 9 Financial Instruments

IFRS 9 Financial Instruments replaces IAS 39 Financial Instruments: Recognition and Measurement bringing together all three aspects of the accounting for financial instruments: classification and measurement; impairment; and hedge accounting.

The Company has applied IFRS 9 using modified retrospective approach with initial application date of 01 July 2018 as notified by the SECP. The Company has not restated the comparative information, which continues to be reported under IAS 39.

The new accounting policy in respect of financial instruments and impairment of financial assets is stated in note 3.17 to these unconsolidated financial statements.

The effect of adopting IFRS 9 on the classification and carrying amounts of the financial assets at July 01, 2018 is as follows:

Impact on the statement of financial position of the Company

Financial asset	Original category under IAS 39	New category under IFRS 9	Carrying amount under IAS 39 as at July 01, 2018	Impact of ECL in opening equity as at July 01, 2018	Carrying amount under IFRS 9 as at July 01, 2018
			(Rupees in '000) -	
Long-term loans	Loans and receivables	Amortised cost	1,466	-	1,466
Long-term deposits	Loans and receivables	Amortised cost	100,839	-	100,839
Trade debts	Loans and receivables	Amortised cost	17,654	(3,034)	14,620
Loans	Loans and receivables	Amortised cost	1,091	-	1,091
Deposits and other receivables	Loans and receivables	Amortised cost	84,176	-	84,176
Bank balances	Loans and receivables	Amortised cost	173,556	-	173,556

The nature of the impact is described below:



Notes To The Unconsolidated Financial Statements

For the Year Ended June 30, 2019

(a) Classification and measurement

There was no material impact to the unconsolidated statement of financial position resulting from the Company applying the classification and measurement requirements of IFRS 9 except for the amount as stated above.

(b) Impairment

The adoption of IFRS 9 has fundamentally changed the Company's accounting for impairment losses for financial assets by replacing IAS 39's incurred loss approach with a forward-looking expected credit loss (ECL) approach.

Upon adoption of IFRS 9, the Company recognised impairment on the Company's trade debts of Rs. 3.034 million, which resulted in a decrease in retained earnings by the same amount as at 01 July 2018. The information about the ECL on the Company's financial assets is disclosed in note 3.17 to these unconsolidated financial statements.

IFRS 15 Revenue from Contracts with Customers

IFRS 15 supersedes IAS 11 Construction Contracts, IAS 18 Revenue and related Interpretations and it applies, with limited exceptions, to all revenue arising from contracts with customers. IFRS 15 establishes a five-step model to account for revenue arising from contracts with customers and requires that revenue be recognised at an amount that reflects the consideration to which an entity expects to be entitled in exchange for transferring goods or services to a customer.

IFRS 15 requires entities to exercise judgement, taking into consideration all of the relevant facts and circumstances when applying each step of the model to contracts with their customers. The standard also specifies the accounting for the incremental costs of obtaining a contract and the costs directly related to fulfilling a contract.

The Company has applied IFRS 15 using modified retrospective approach with initial application date of July 01, 2018 as notified by the Securities and Exchange Commission of Pakistan (SECP). Based on management's assessment of the contractual arrangements with customers, the adoption of IFRS 15 does not have any impact on the unconsolidated financial statements of the Company. Hence, no cumulative adjustment amounts have been recognised to adjust the opening retained earnings as at July 01, 2018. Accordingly, the information presented for previous years has not been restated, as previously reported, under IAS 18 and related interpretations.

The new accounting policy in respect of revenue recognition is stated in note 3.18 to these unconsolidated financial statements.

Standards, amendments and improvements to IFRSs that are not yet effective

The following standards, amendments and improvements with respect to the IFRSs as applicable in Pakistan would be effective from the dates mentioned below against the respective standard or interpretation:

Standard or Interpretation	Effective date (annual periods beginning on or after)
IFRS 3 - Definition of a Business (Amendments)	01 January 2020
IFRS 3 - Business Combinations: Previously held interests in a joint operation	01 January 2019
IFRS 9 - Prepayment Features with Negative Compensation (Amendments)	01 January 2019
IFRS 10 / IAS 28 - unconsolidated Financial Statements and IAS 28 Investment in Associates and Joint Ventures - Sale or Contribution of Assets between an Investor and its Associate or Joint Venture (Amendment)	Not yet finalised
IFRS 11 - Joint Arrangements: Previously held interests in a joint operation	01 January 2019
IFRS 16 - Leases	01 January 2019
IAS 1 / IAS 8 - Definition of Material (Amendments)	01 January 2020



Notes To The Unconsolidated Financial Statements

For the Year Ended June 30, 2019

IAS 12 - Income Taxes: Income tax consequences of payments on financial instruments classified as equity	01 January 2019
IAS 19 - Plan Amendment, Curtailment or Settlement (Amendments)	01 January 2019
IAS 23 - Borrowing Costs - Borrowing costs eligible for capitalisation	01 January 2019
IAS 28 - Long-term Interests in Associates and Joint Ventures (Amendments)	01 January 2019
IFRIC 23 - Uncertainty over Income Tax Treatments	01 January 2019

The above standards and amendments, where applicable, are not expected to have any material impact on the Company's unconsolidated financial statements in the period of initial application, except for IFRS 16 - 'Leases'. The management of the Company is currently evaluating the impact of this standard on the unconsolidated financial statements of the Company.

In addition to the above standards, amendments and improvements to various IFRSs have also been issued by the IASB in December 2017. Such improvements are generally effective for accounting periods beginning on or after 01 January 2019 respectively. The Company expects that such improvements to the standards will not have any material impact on the Company's unconsolidated financial statements in the period of initial application.

The IASB has also issued the revised Conceptual Framework for Financial Reporting (the Conceptual Framework) in March 2018 which is effective for annual periods beginning on or after 1 January 2020 for preparers of financial statements who develop accounting policies based on the Conceptual Framework. The revised Conceptual Framework is not a standard, and none of the concepts override those in any standard or any requirements in a standard. The purpose of the Conceptual Framework is to assist IASB in developing standards, to help preparers develop consistent accounting policies if there is no applicable standard in place and to assist all parties to understand and interpret the standards.

Further, following new standards have been issued by IASB which are yet to be notified by the SECP for the purpose of applicability in Pakistan. The management of the Company expects that below new standards will not have any material impact on the Company's unconsolidated financial statements in the period of initial application.

Standard	(annual periods beginning on or after)
IFRS 1 - First time adoption of IFRSs	January 01, 2004
IFRS 14 - Regulatory Deferral Accounts	January 01, 2016
IFRS 17 - Insurance Contracts	January 01, 2021

3. **SUMMARY OF SIGNIFICANT ACCOUNTING POLICIES**

The principal accounting policies applied in the preparation of these unconsolidated financial statements are set out below. These policies have been consistently applied to all years presented, unless otherwise stated.

3.1 Property, plant and equipment

3.1.1 Operating fixed assets

Owned

These are stated at cost less accumulated depreciation and accumulated impairment losses if any, except for freehold land and leasehold land, which are stated at revalued amount.

Depreciation is charged to unconsolidated statement of profit or loss using straight-line method whereby the cost of an asset is allocated over its estimated useful life at the rates given in note 6.1. Depreciation on additions is charged from the month in which the asset is available for use, while no depreciation is charged in the month in which the asset is disposed off. The residual values, useful lives and depreciation method are reviewed and adjusted, if appropriate, at each reporting date.



Notes To The Unconsolidated Financial Statements

For the Year Ended June 30, 2019

Subsequent costs are included in the assets' carrying amount or recognised as a separate asset, as appropriate, only when it is probable that future economic benefits associated with the item will flow to the Company and the cost of the item can be measured reliably. The carrying amount of the replaced part is derecognised. Maintenance and normal repairs are charged to unconsolidated statement of profit or loss as and when incurred.

The gain or loss on disposal or retirement of an asset represented by the difference between the sale proceeds and the carrying amount of the asset is recognised as an income or expense in the unconsolidated statement of profit or loss in the period of disposal.

A revaluation surplus is recorded in unconsolidated statement of other comprehensive income (OCI) and credited to the asset revaluation surplus in equity. However, the increase is recorded in the unconsolidated statement of profit or loss to the extent it reverses a revaluation deficit of the same asset previously. A decrease as a result of revaluation is recognised in the unconsolidated statement of profit or loss however, a decrease is recorded in unconsolidated statement of other comprehensive income to the extent of any credit balance entry in revaluation surplus in respect of same asset.

Leased

Leases of property, plant and equipment, where the Company has substantially all the risks and rewards of ownership, are classified as finance lease. Upon initial recognition, the leased asset is measured at an amount equal to the lower of its fair value and present value of minimum lease payments. Outstanding obligations under the lease less finance cost allocated to future periods are shown as a liability.

Leased assets are depreciated over the shorter of the lease term and their useful lives unless it is reasonably certain that the Company will obtain ownership by the end of the lease term.

Finance cost under lease agreements are allocated to the period of the lease term so as to produce a constant periodic rate of finance cost on the remaining balance of principal liability for each period.

3.1.2 Capital work-in-progress

Capital work-in-progress is stated at cost less accumulated impairment losses, if any. It consists of expenditure incurred in respect of tangible assets in the course of their construction and installation, including financial charges on borrowings, if any, for financing the project until such projects are completed or become operational. Transfers are made to relevant asset category as and when assets are available for use.

3.2 Intangible assets

An intangible asset is recognised if it is probable that the future economic benefits attributable to the asset will flow to the Company and that the cost of such asset can also be measured reliably.

il Software

Costs that are directly associated with identifiable computer software and have probable economic benefits exceeding one year, are recognised as an intangible asset. Costs include the purchase cost of software, implementation cost and related overhead cost. Intangible assets acquired separately are measured on initial recognition at cost. Following initial recognition, intangible assets are carried at cost less accumulated amortisation and any accumulated impairment losses thereon.

Expenditure which enhances or extends the performance of computer software beyond its original specification and useful life is recognised as a capital improvement and added to the original cost of the software.

Goodwill ii)

This represents excess of cost of acquisition over fair value of the identifiable assets and liabilities of the Company at the time of acquisition by HTPL.

Goodwill on acquisition is not amortised but tested annually for impairment and carried at cost less accumulated impairment losses, if any.



Notes To The Unconsolidated Financial Statements

For the Year Ended June 30, 2019

iiiì **Trademarks**

This represents separately acquired trade marks with indefinite useful life. These are stated at cost less accumulated impairment losses, if any. Carrying amounts of trademarks are subject to impairment review at each reporting date.

Intangible assets, where applicable, are amortised from the month when such assets are available for use on straight line method whereby the cost of an intangible asset is allocated over its estimated useful life, at the rates given in note 7.

The useful life of intangible assets are reviewed at each reporting date to determine whether events and circumstances continue to support an indefinite useful life assessment for the asset.

Investment in a subsidiary company 3.3

Investment in subsidiary is initially recognised at cost. At subsequent reporting dates, the recoverable amounts are estimated to determine the extent of impairment losses, if any, and carrying amounts of the investment is adjusted accordingly.

The gain or loss on disposal of an interest in subsidiary, represented by the difference between the sale proceeds and the carrying amount of investment, is recognised as an income or expense in unconsolidated statement of profit or loss in the period of disposal.

3.4 Stores and spares

Stores and spares to be consumed in the ordinary course of business are valued at cost less impairment loss, if any, except for those in transit, if any, which are stated at cost. Cost comprises of invoice value plus other direct costs incurred thereon. Provision is made for slow moving and obsolete items wherever necessary and is recognised in the unconsolidated statement of profit or loss.

3.5 Stock-in-trade

Stock-in-trade is valued at the lower of cost and net realisable value (NRV). Cost is determined using the weighted average method for both Liquefied Petroleum Gas (LPG) and Low Pressure Regulators (LPR). Items in transit are valued at cost comprising invoice value plus other charges incurred thereon.

Net realisable value signifies the estimated selling price in the ordinary course of business, less estimated costs necessary to make the sale.

3.6 Trade debts and other receivables

Trade debts and other receivables are stated initially at fair value and subsequently measured at amortised cost using the effective interest rate method less provision for expected credit losses, if any. Allowance for expected credit losses is based on lifetime ECLs that result from all possible default events over the expected life of the trade debts and other receivables. Trade debts and other receivables are written-off when considered irrecoverable.

3.7 Cash and cash equivalents

Cash and cash equivalents include cash in hand, cash with banks on current, collection, deposit and saving accounts.

38 Retirement and other service benefits

3.8.1 Defined benefit plans

The Company operates:

an approved defined benefit gratuity scheme for all permanent employees and non management employees. The scheme provides for a graduated scale of benefits dependent on the length of service of the employee on terminal date, subject to the completion of minimum qualifying period of service. Gratuity is based on employee's last drawn salary; and



Notes To The Unconsolidated Financial Statements

For the Year Ended June 30, 2019

an approved defined benefit pension scheme for management staff. The scheme provides pension based on the employees' last drawn salary subject to the completion of minimum qualifying period of service. Pensions are payable for life and thereafter to surviving spouses and / or dependent children.

Both the above schemes are funded and contributions to them are made monthly on the basis of actuarial valuation and in line with the provisions of the Income Tax Ordinance, 2001. The gratuity and pension funds are governed under the Trust Act, 1882, Trust Deed and Rules of Fund, repealed Companies Ordinance, 1984, the Income Tax Ordinance, 2001 and the Income Tax Rules, 2002. Responsibility for governance of plan, including investment decisions and contribution schedule lie with the Board of Trustees of the Funds. Further, monthly contributions are made by employees in the defined benefit pension fund at the rate of 1.4% and 1.72% according to their job grades. Actuarial valuations of these schemes are carried out at appropriate regular intervals.

3.8.2 Defined contribution plan

The Company operates a recognised contributory provident fund for all permanent employees. Equal monthly contributions are made, both by the Company and the employees at the rate of 4.25% per annum of the basic salary and 10% per annum of the basic salary for management and non-management employees, respectively.

3.9 Loans and borrowings

Loans and borrowings are initially recognised at fair value, net of transaction costs incurred. Loan and borrowings are subsequently stated at amortised cost using the effective interest rate method.

Loans and borrowings are classified as current liabilities, unless the Company has an unconditional right to defer the settlement of the liability for at least twelve months after the reporting date.

3.10 Trade and other payables

These are stated initially at fair value and subsequently measured at amortised cost using the effective interest rate method. Exchange gains and losses arising in respect of liabilities in foreign currency are added to the carrying amount of the respective liability.

3.11 Provisions

Provisions are recognised when the Company has a present legal or constructive obligation as a result of a past event and it is probable that an outflow of resources will be required to settle the obligation and a reliable estimate can be made of the amount of the obligation. Provisions are reviewed at each reporting date and adjusted to reflect current best estimate.

3.12 Taxation

3.12.1 Current

Provision for current taxation is based on taxable income at the current rates of taxation after taking into account tax credits and rebates available, if any, or Minimum Tax on Turnover or Alternate Corporate Tax, whichever is higher in accordance with the provisions of Income Tax Ordinance, 2001.

3.12.2 Deferred

Deferred tax is recognized using the balance sheet approach, on all temporary differences arising at the reporting date between the tax base of asset and liabilities and their carrying amounts for financial reporting purposes.

Deferred tax liabilities are recognised for all taxable temporary differences. Deferred tax asset are recognized for all deductible temporary differences to the extent that it is probable that the future taxable profits will be available against which the asset may be utilised. Deferred tax asset are reduced to the extent that it is no longer probable that the related tax benefit will be realised.



Notes To The Unconsolidated Financial Statements

For the Year Ended June 30, 2019

The carrying amount of deferred tax asset is reviewed at each reporting date and reduced to the extent that it is no longer probable that sufficient taxable profits will be available to allow all or part of the deferred tax asset to be recognised. Unrecognised deferred tax assets are reassessed at each reporting date and are recognised to the extent that it has become probable that future taxable profit will allow deferred tax asset to be recovered.

Deferred tax assets and liabilities are measured at the tax rates that are expected to apply to the period when the asset is realised or the liability is settled, based on the tax rates (and tax laws) that have been enacted or substantively enacted at the reporting date.

3.13 Foreign currencies

Transactions in foreign currencies are translated into functional currency (Pakistani Rupees) using exchange rates approximating those ruling at the dates of the transactions. Monetary assets and liabilities in foreign currencies are translated into Pakistani Rupees at the rates of exchange prevailing at the reporting date. Exchange gains and losses resulting from the settlement of foreign currency transactions and translation of monetary assets and liabilities at the rates prevailing at the reporting date are included in the unconsolidated statement of profit or loss. Non-monetary items that are measured in terms of a historical cost in foreign currency are not re-translated.

3.14 **Borrowing costs**

Borrowing costs are recognised as an expense in the period in which these are incurred except where such costs are directly attributable to the acquisition, construction or production of a qualifying asset, in which case such costs are capitalised as part of the cost of that asset.

3.15 Dividend and appropriation to reserves

Dividend and appropriation to reserves are recognised in the financial statements in the period in which these are approved.

3.16 Earnings per share

The Company presents basic and diluted earnings per share (EPS) data for its ordinary shares. Basic EPS is calculated by dividing the profit or loss attributable to ordinary shareholders of the Company by the weighted average number of ordinary shares outstanding during the year. Diluted EPS is determined by adjusting the profit or loss attributable to ordinary shareholders and the weighted average number of ordinary shares outstanding for the effects of all dilutive potential ordinary shares, if any.

3.17 **Financial instruments**

A financial instrument is any contract that gives rise to a financial asset of one entity and a financial liability or equity instrument of another entity.

i) Financial assets

Initial recognition and measurement

Under IFRS 9, on initial recognition, a financial asset is classified as measured at: amortised cost; Fair Value through Other Comprehensive Income (FVOCI) or Fair Value through Profit or Loss (FVTPL).

The classification of financial assets under IFRS 9 is generally based on the business model in which a financial asset is managed and its contractual cash flow characteristics.

A financial asset is measured at amortised cost if it meets both of the following conditions and is not designated as at FVTPL:

- it is held within a business model whose objective is to hold assets to collect contractual cash flows; and
- its contractual terms give rise on specified dates to cash flows that are solely payments of principal and interest on the principal amount outstanding.



Notes To The Unconsolidated Financial Statements

For the Year Ended June 30, 2019

A debt instrument is measured at FVOCI if it meets both of the following conditions and is not designated as at FVTPL:

- it is held within a business model whose objective is achieved by both collecting contractual cash flows and selling financial assets; and
- its contractual terms give rise on specified dates to cash flows that are solely payments of principal and interest on the principal amount outstanding.

On initial recognition of a debt instrument that is not held for trading, the Company may irrevocably elect to present subsequent changes in the investment's fair value in OCI. This election is made on an investment-by-investment basis.

All financial assets not classified as measured at amortised cost or FVOCI as described above are measured at FVTPL. This includes all derivative financial assets. On initial recognition, the Company may irrevocably designate a financial asset that otherwise meets the requirements to be measured at amortised cost or at FVOCI as at FVTPL if doing so eliminates or significantly reduces an accounting mismatch that would otherwise arise.

A financial asset (unless it is a trade receivable without a significant financing component that is initially measured at the transaction price, determined under IFRS 15) is initially measured at fair value plus, for an item not at FVTPL, transaction costs that are directly attributable to its acquisition.

Subsequent measur

For purposes of subsequent measurement, financial assets are classified in four categories:

- Financial assets at FVTPL The Company has not designated any financial asset as fair value through profit or loss;
- Financial assets at amortised cost The Company subsequently measures financial assets at amortised cost using Effective Interest Rate (EIR) method and are subject to impairment. Gains and losses are recognised in the unconsolidated statement of profit or loss when the asset is derecognised, modified or impaired;
- Debt instruments at FVOCI The Company has not designated any financial asset at fair value through OCI with / without recycling of cumulative gains and losses; and upon derecognition.

Derecognition

A financial asset (or, where applicable, a part of a financial asset or part of a Company of similar financial assets) is primarily derecognised (i.e., removed from the Company's unconsolidated statement of financial position) when:

- The rights to receive cash flows from the asset have expired; or
- The Company has transferred its rights to receive cash flows from the asset or has assumed an obligation to pay the received cash flows in full without material delay to a third party under a 'pass-through' arrangement; and either (a) the Company has transferred substantially all the risks and rewards of the asset, or (b) the Company has neither transferred nor retained substantially all the risks and rewards of the asset, but has transferred control of the asset.

When the Company has transferred its rights to receive cash flows from an asset or has entered into a pass-through arrangement, it evaluates if, and to what extent, it has retained the risks and rewards of ownership. When it has neither transferred nor retained substantially all of the risks and rewards of the asset, nor transferred control of the asset, the Company continues to recognise the transferred asset to the extent of its continuing involvement. In that case, the Company also recognises an associated liability. The transferred asset and the associated liability are measured on a basis that reflects the rights and obligations that the Company has retained.

Continuing involvement that takes the form of a guarantee over the transferred asset is measured at the lower of the original carrying amount of the asset and the maximum amount of consideration that the Company could be required to repay.



Notes To The Unconsolidated Financial Statements

For the Year Ended June 30, 2019

Impairment / expected credit losses on financial assets

The Company recognises an allowance for expected credit losses ("ECL") for all debt instruments not held at fair value through profit or loss. ECLs are based on the difference between the contractual cash flows due in accordance with the contract and all the cash flows that the Company expects to receive. The shortfall is then discounted at an approximation to the asset's original effective interest rate.

The Company considers a financial asset in default when contractual payments are 180 days past due. However, in certain cases, the Company may also consider a financial asset to be in default when internal or external information indicates that the Company is unlikely to receive the outstanding contractual amounts in full before taking into account any credit enhancements held by the Company. A financial asset is written off when there is no reasonable expectation of recovering the contractual cash flows.

The Company uses the standard's simplified approach and calculates ECL based on life-time ECL on its financial assets. The Company has established a provision matrix that is based on the Company's historical credit loss experience, adjusted for forward-looking factors specific to the financial assets and the economic environment. The assessment of the correlation between historical observed default rates, forecast economic conditions and ECL is a significant estimate. The amount of ECL is sensitive to changes in circumstances and of forecast economic conditions. The Company's historical credit loss experience and forecast of economic conditions may also not be representative of customer's actual default in the future. The expected credit losses are recognised in the unconsolidated statement of profit or loss.

ii) Financial liabilities

Financial liabilities are classified, at initial recognition, as financial liabilities at fair value through profit or loss, loans and borrowings, payables, or as derivatives designated as hedging instruments in an effective hedge, as appropriate.

All financial liabilities are recognised initially at fair value and, in the case of loans and borrowings and payables, net of directly attributable transaction costs.

The Company financial liabilities include long-term loan, accrued mark-up on long-term loan, liabilities under finance lease, cylinder and regulator deposits, trade and other payables and loan from subsidiary company.

Financial liabilities at fair value through profit or loss

Financial liabilities at fair value through profit or loss include financial liabilities held for trading and financial liabilities designated upon initial recognition as at fair value through profit or loss. Gains or losses on liabilities held for trading are recognised in the unconsolidated statement of profit or loss. Financial liabilities designated upon initial recognition at fair value through profit or loss are designated at the initial date of recognition, and only if the criteria in IFRS 9 are satisfied. The Company has not designated any financial liability as fair value through profit or loss.

Loans and borrowings

This is the category most relevant to the Company. After initial recognition, interest-bearing loans and borrowings are subsequently measured at amortised cost using the EIR method. Gains and losses are recognised in profit or loss when the liabilities are derecognised as well as through the EIR amortisation process.

Amortised cost is calculated by taking into account any discount or premium on acquisition and fees or costs that are an integral part of the EIR. The EIR amortisation is included as finance costs in the unconsolidated statement of profit or loss. This category generally applies to interest-bearing loans and borrowings and trade and other payables.

Derecognition

A financial liability is derecognised when the obligation under the liability is discharged or cancelled or expires. When an existing financial liability is replaced by another from the same lender on substantially different terms, or the terms of an existing liability are substantially modified, such an exchange or modification is treated as the derecognition of the original liability and the recognition of a new liability. The difference in the respective carrying amounts is recognised in the unconsolidated statement of profit or loss.



Notes To The Unconsolidated Financial Statements

For the Year Ended June 30, 2019

iii) Offsetting of financial instruments

Financial assets and financial liabilities are offset and the net amount is reported in the unconsolidated statement of financial position if there is a currently enforceable legal right to offset the recognised amounts and there is an intention to settle on a net basis, to realise the assets and settle the liabilities simultaneously.

3.18 Revenue from contracts with customers

The Company is in the business of storing, marketing and trading of Liquefied Petroleum Gas (LPG) throughout Pakistan and trading of Low Pressure Regulators (LPR). Revenue from contracts with customers is recognised when control of the goods is transferred to the customer at an amount that reflects the consideration to which the Company expects to be entitled in exchange for those goods. The Company has generally concluded that it is the principal in its revenue arrangements because it typically controls the goods or services before transferring them to the customer.

The Company considers whether there are other promises in the contract that are separate performance obligations to which a portion of the transaction price needs to be allocated. In determining the transaction price for the sale of goods, the Company considers the effects of variable consideration, the existence of significant financing components, non-cash consideration, and consideration payable to the customer (if any).

Performance obligations

Information about the Company performance obligations are summarised below:

Sale of LPG and LPR

The performance obligation is satisfied upon delivery of LPG and LPR at LPG pump stations. Payment is generally due at the time of delivery. The revenue from sale of these products is recognised at the point in time when control of the asset is transferred to the customer i.e. on delivery of products.

Others

- Return on saving account is recorded using effective interest rate method.
- Other revenues including recovery of storage and handling charges and rental income from storage tank are accounted for on accrual basis.
- Income from dividend, if any, is recognised when right to receive dividend is established.

The Company recognizes an account receivable when the performance obligations have been met, recognizing the corresponding revenue. Moreover, the considerations received before satisfying the performance obligations are recognized as advances from customer.

Following accounting policies were effective for the period ended on or before June 30, 2018

3.19 Financial instruments

3.19.1 Financial assets

The Company classifies its financial assets at initial recognition in the following categories depending on the nature and purpose for which the financial assets were acquired:

(a) At fair value through profit or loss

Financial assets at fair value through profit or loss are financial assets held for trading and financial assets designated upon initial recognition as at fair value through profit or loss. A financial asset is classified as held for trading if acquired principally for the purpose of selling in the short term. Assets in this category are classified as current assets.



Notes To The Unconsolidated Financial Statements

For the Year Ended June 30, 2019

(b) Loans and receivables

Loans and receivables are non-derivative financial assets with fixed or determinable payments that are not quoted in an active market. They are included in current assets, except those having maturities greater than twelve months after the reporting date, which are classified as non-current assets. Loans and receivables comprise trade debts, loans, advances, deposits, interest accrued, other receivables and cash and bank balances.

(c) Available-for-sale

Available-for-sale financial assets are non-derivatives that are either designated investments in this category or not classified in any of the other categories. They are included in non-current assets unless these mature or the management intends to dispose off the investments within twelve months from the reporting date.

(d) Held-to-maturity

Financial assets with fixed or determinable payments and fixed maturity, where management has positive intention and ability to hold till maturity are classified as held-to-maturity.

All financial assets are recognised at the time when the Company becomes a party to the contractual provisions of the instrument. Regular way purchases and sales of investments are recognised and derecognised on trade date (the date on which the Company commits to purchase or sell the asset). Financial assets are initially recognised at fair value plus transaction costs except for financial assets at fair value through profit or loss. Financial assets carried at fair value through profit or loss are initially recognised at fair value and transaction costs are expensed in the unconsolidated statement of profit or loss. Financial assets are derecognised when the rights to receive cash flows from the assets have expired or have been transferred and the Company has transferred substantially all the risks and rewards of ownership. Available-for-sale financial assets and financial assets at fair value through profit or loss are subsequently carried at fair value. Loans and receivables are carried at amortised cost using the effective interest rate method.

The Company assesses at each reporting date whether there is objective evidence that any investment is impaired. If any such evidence exists for available-for-sale financial assets, the cumulative loss that had been recognised in other comprehensive income shall be reclassified from equity to unconsolidated statement of profit or loss as a reclassification adjustment. Impairment losses recognised in the unconsolidated statement of profit or loss account on equity instruments classified as available-for-sale are not reversed through unconsolidated statement of profit or loss account.

3.19.2 Financial liabilities

All financial liabilities are recognised at the time when the Company becomes a party to the contractual provisions of the instrument. Financial liabilities are recognised initially at fair value less any directly attributable transaction cost. Subsequent to initial recognition, these are measured at amortised cost using the effective interest rate method.

A financial liability is derecognised when the obligation under the liability is discharged or cancelled or expired. Where an existing financial liability is replaced by another from the same lender on substantially different terms, or the terms of an existing liability are substantially modified, such an exchange or modification is treated as a derecognition of the original liability and the recognition of a new liability, and the difference in respective carrying amounts is recognised in the unconsolidated statement of profit or loss.

3.19.3 Offsetting of financial assets and financial liabilities

A financial asset and a financial liability are offset and the net amount is reported in the reporting date if the Company has a legally enforceable right to set-off the recognised amounts and intends either to settle on a net basis or to realise the asset and settle the liability simultaneously.



Notes To The Unconsolidated Financial Statements

For the Year Ended June 30, 2019

3.20 Revenue recognition

Revenue is recognised to the extent it is probable that the economic benefits will flow to the Company and the revenue can be measured reliably. Revenue is measured at the fair value of the consideration received or receivable and is recognised on the following basis:

- Sales are recorded at the time of delivery to the distributors and direct customers.
- Return on saving account is recorded using effective interest rate method.
- Income from dividend, if any, is recognised when right to receive dividend is established.
- Other revenues including recovery of storage and handling charges and rental income from storage tank are accounted for on accrual basis.

4. SIGNIFICANT ACCOUNTING ESTIMATES AND JUDGEMENTS

The preparation of financial statements in conformity with approved accounting standards requires the use of certain critical accounting estimates. It also requires management to exercise its judgment in the process of applying the Company's accounting policies. Estimates and judgments are continually evaluated and are based on historical experience and other factors, including expectations of future events that are believed to be reasonable under the circumstances. Revisions to accounting estimates are recognised in the period in which the estimate is revised and in any future periods affected. In the process of applying the Company's accounting policies, management has made the following estimates and judgments which are significant to the financial statements:

4.1 Property, plant and equipment

The Company reviews appropriateness of the rates of depreciation, useful lives and residual values used in the calculation of depreciation. Further where applicable, an estimate of recoverable amount of assets is made for possible impairment on an annual basis.

4.2 Intangible assets

The Company reviews appropriateness of the rate of amortisation and useful life used in the calculation for amortisation. Further where applicable, an estimate of recoverable amount of assets is made for possible impairment on an annual basis.

4.3 Taxation

In making the estimates for current income taxes payable by the Company, the management considers the applicable laws and the decisions / judgements of appellate authorities on certain issues in the past. Accordingly, the recognition of deferred tax is also made, taking into account these judgements and the best estimates of future results of operations of the Company.

4.4 Provision for retirement and other service benefits

The present value of these obligations depends on a number of factors that are determined on actuarial basis using a number of assumptions. Any changes in these assumptions will impact the carrying amount of these obligations. The present values of these obligations and the underlying assumptions are disclosed in note 37.



Notes To The Unconsolidated Financial Statements

For the Year Ended June 30, 2019

5 AMALGAMATION WITH HOLDING COMPANY

Effective February 20, 2015, the Company went through the scheme of amalgamation (the Scheme) with HTPL consequent to the approval of the Scheme by the High Court of Sindh.

According to the Scheme, 0.31 shares of the Company, with a face value of Rs.10 each, were offered to the shareholders of HTPL for every one share held of HTPL, with a face value of Rs.10 each. As per the Scheme, the Company is required to allot new shares to the shareholders of HTPL. Upon allotment of new shares, old shares of the Company, held by HTPL, shall stand cancelled and simultaneously HTPL shall stand dissolved without being wound up. Further, the cancellation of old shares and issuance of new shares will result in the reduction of 151,154 shares of the Company. The Company is in the process of completing the legal formalities for the issuance of new shares.

As a result of the Scheme, the assets and liabilities of HTPL were amalgamated with the assets and liabilities of the Company based on the fair values as of February 19, 2015. The summary of assets and liabilities of HTPL amalgamated as above, is as under:

			rebru	lary 19, 2015
			(R	upees in '000)
	Assets Goodwill			253,091
	Property, plant and equipment			559,529
	Cash and bank balances			51
				812,671
	Liabilities			
	Long-term loan - secured			400,000
	Deferred taxation			14,863
	Trade and other payables			2,247
	Short-term loans			30,646
	Accrued mark-up on long-term loan			17,508
				465,264
	Net assets			347,407
	Represented by:			
	Unappropriated loss			(73,677)
	Revaluation surplus on property, plant and equipment			269,138
	Reserve on amalgamation			151,946
				347,407
		Note	2019	2018
			(Rupees	in '000)
6.	PROPERTY, PLANT AND EQUIPMENT			
	Operating fixed assets	6.1	732,090	742,636



Fair value as of February 19, 2015

Notes To The Unconsolidated Financial Statements

For the Year Ended June 30, 2019

6.1 Operating fixed assets

June 30, 2019

Cost / Revalued Amount*						Accumulated	Depreciation		Net Bool	k value
	As at July 01, 2018	Additions	Disposals	As at June 30, 2019	As at July 01, 2018 (Rupees in	Charge for the year (note 6.1.2) '000)	Disposals	As at June 30, 2019	As at June 30, 2019	Rate of depreciation
Owned										
Freehold land*	15,000		-	15,000	-	-	-	-	15,000	Nil
Leasehold land*	509,138	-	-	509,138	-	-	-	-	509,138	Nil
Buildings on leasehold land	83,294	-	-	83,294	55,859	2,304	-	58,163	25,131	5%
Plant and machinery	64,350	1,754	-	66,104	51,943	1,402	-	53,345	12,759	5%
Furniture, fittings, electrical										
and other equipment	80,424	525	(99)	80,850	72,010	1,707	(74)	73,643	7,207	10%-15%
Vehicles	58,655	553	(1,639)	57,569	58,195	935	(1,639)	57,491	78	20%-25%
Tanks, pipelines and fittings	96,021	-	(2,593)	93,428	65,325	9,602	-	74,927	18,501	10%
Fire fighting equipment	21,069	108	-	21,177	17,581	999	-	18,580	2,597	15%
Cylinders and regulators										
(note 6.1.3)	591,751	24,381	-	616,132	461,173	21,402	(2,593)	479,982	136,150	10%
Office equipment	4,715	19	-	4,734	4,245	87	-	4,332	402	15%
Computers and related										
accessories	17,503	390	(428)	17,465	16,816	524	(376)	16,964	501	33.33%
Leased										
Vehicles	23,738	4,813	-	28,551	19,875	4,050	-	23,925	4,626	25%
	1,565,658	32,543	(4,759)	1,593,442	823,022	43,012	(4,682)	861,352	732,090	

June 30, 2018

		Cost / Revalued A	mount*		Ac	cumulated Depre	ciation		Net Book value	
	As at July 01, 2017	Additions	Disposals	As at June 30, 2018	As at July 01, 2017 (Rupees ir	Charge for the year (note 6.1.2) n '000)	Disposals	As at June 30, 2018	As at June 30, 2018	Rate of depreciation
Owned										
Freehold land*	15,000	-	-	15,000	-	-	-	-	15,000	Nil
Leasehold land*	509,138	-	-	509,138	-	-	-	-	509,138	Nil
Buildings on leasehold land	83,294	-	-	83,294	53,548	2,311	-	55,859	27,435	5%
Plant and machinery	63,776	574	-	64,350	50,630	1,313	-	51,943	12,407	5%
Furniture, fittings, electrical										
and other equipment	80,232	192	-	80,424	70,240	1,770	-	72,010	8,414	10%-15%
Vehicles	58,561	94	-	58,655	57,749	446	-	58,195	460	20%-25%
Tanks, pipelines and fittings	96,021	-	-	96,021	61,896	3,429	-	65,325	30,696	10%
Fire fighting equipment	20,970	99	-	21,069	16,592	989	-	17,581	3,488	15%
Cylinders and regulators										
(note 6.1.3)	578,423	13,328	-	591,751	447,511	13,662	-	461,173	130,578	10%
Office equipment	4,715	-	-	4,715	4,160	85	-	4,245	470	15%
Computers and related										
accessories	17,161	342	-	17,503	16,537	279	-	16,816	687	33.33%
Leased										
Vehicles	23,738	-	-	23,738	13,940	5,935	-	19,875	3,863	25%
	1,551,029	14,629	-	1,565,658	792,803	30,219	-	823,022	742,636	



Notes To The Unconsolidated Financial Statements

For the Year Ended June 30, 2019

- 6.1.1 As at June 30, 2019, property, plant and equipment having cost of Rs. 574.662 million (2018: Rs. 552.535 million) are fully depreciated.
- **6.1.2** The depreciation charge for the year has been allocated as follows:

	Note	2019	2018
		(Rupe	ees in '000)
Cost of sales Administrative expenses Distribution and marketing expenses	28 29 30	15,349 6,205 21,458	6,104 10,342 13,773
		43,012	30,219

- 6.1.3 These are in custody of distributors / customers owing to the nature of business of the Company. The particulars of these assets have not been disclosed due to several number of customers.
- 6.1.4 The Company's freehold land and leasehold land was revalued on June 15, 2015 by M/s. Consultancy Support and Services and Harvestor Services (Private) Limited, respectively. Had the revaluation not been carried out, the carrying value of freehold land and leasehold land would have been lower by Rs. 5.627 million (2018: Rs. 5.627 million) and Rs. 266.097 million (2018: Rs. 266.097 million), respectively.
- **6.1.5** The forced sales value as per the revaluation report as of June 15, 2015 is as follows:

Class of asset	Rupees in '000
Freehold land	13,500
Leasehold land	462,000

6.1.6 Particulars of immovable assets of the Company are as follows:

Particulars	Usage of property	Address	Covered Area (Sq. ft.)
Freehold land	For future business expansion	Chak No. 245, Near Railway Station, Abbaspur, Faisalabad	104,544
Leasehold land	For future business expansion	Commercial - cum- Residential Land Deh Okewari, Shahrah - e - Faisal Survey # 47	107,811
Leasehold land	For future business expansion	Commercial - cum- Residential Land Deh Okewari, Shahrah - e - Faisal Survey # 74	40,293
Building on leasehold land	Plant site	Plot No. 70, Sector 7-D,Korangi Filling Plant-1, Adjacent to Pakistan Refinery Limited, Korangi Creek, Karachi	9,710
Building on leasehold land	Plant site	LPG Storage & Filling Plant, Near Railway Station, Abbaspur, Faisalabad	6,380

6.1.7 In the current and previous year, there were no disposal of fixed assets with an aggregate book value exceeding amount of Rs. 5 million, hence no disposal to report.



Notes To The Unconsolidated Financial Statements

For the Year Ended June 30, 2019

7. **INTANGIBLE ASSETS**

		Cost		Accı	umulated Amortisa	tion	Net Book Value	
	As at July 01, 2018	Additions -	As at June 30, 2019	As at July 01, 2018 (Rupe	Charge for the year (note 7.6) ees in '000)	As at June 30, 2019	at June 30, 2019	Rate of amortisation
Goodwill (note 7.1)	253,091	-	253,091	-	-	-	253,091	Nil
Computer software	4,569	289	4,858	4,569	14	4,583	275	20%
Rights under supply contracts (notes 7.2, 7.3 & 7.4)	394,856	-	394,856	203,545	65,047	268,592	126,264	7.14%-33%
Trademarks (note 7.1 & 7.5)	8,600	-	8,600	-	-	-	8,600	Nil
2019	661,116	289	661,405	208,114	65,061	273,175	388,230	135,139

		Cost		Accı	umulated Amortisa	tion	Net Book Value	
	As at July 01, 2017	Additions .	As at June 30, 2018	As at July 01, 2017 (Rupe	Charge for the year (note 7.6) ees in '000)	As at June 30, 2018	at June 30, 2018	Rate of amortisation
Goodwill (note 7.1)	253,091	-	253,091	-	-	-	253,091	Nil
Computer software	4,569	-	4,569	4,569	-	4,569	-	20%
Rights under supply contracts								
(notes 7.2, 7.3 & 7.4)	344,706	50,150	394,856	143,604	59,941	203,545	191,311	7.14%-33%
Trademarks (note 7.1 & 7.5)	8,600	-	8,600	-	-	-	8,600	Nil
2018	610,966	50,150	661,116	148,173	59,941	208,114	453,002	

- 7.1 This represents excess of cost of acquisition over fair value of the identifiable assets and liabilities of the Company at the time of acquisition by HTPL (note 5).
 - **7.1.1** Impairment testing of goodwill and trademarks:

The carrying value of goodwill has been allocated to Burshane LPG (Pakistan) Limited, the cash generating unit (CGU), which is also the operating and reportable segment for impairment testing.

	2019	2018
	(Rupe	es in '000)
Carrying amount of goodwill	253,091	253,091
Carrying amount of trademarks	8,600	8,600

The Company performed its annual impairment test in June 2019 and June 2018. The Company considers the relationship between its recoverable amount and its book value, among other factors, when reviewing for indicators of impairment. As at June 30, 2019, the recoverable amount of the Company was above the book value of its equity, indicating no potential impairment of goodwill and impairment of the assets of the operating segment.



Notes To The Unconsolidated Financial Statements

For the Year Ended June 30, 2019

The recoverable amount of CGU amounting to Rs.1,091 million as at June 30, 2019 has been determined based on a Value in Use calculation using cash flow projections from financial budgets approved by senior management covering a five-year period. The TAB was appropriately calculated over a 10 year amortization period, using the statutory tax rates. The projected cash flows have been updated to reflect increase in demand for LPG, and consequent imports. The pre-tax discount rate applied to cash flow projections is 27.9% and cash flows beyond the five-year period are extrapolated using a 5% growth rate. It was concluded that the carrying value did not exceed the value in use. As a result of this analysis, no impairment has been identified by the Company against goodwill with a carrying amount of Rs. 253.091 million as at June 30, 2019.

The Company tested its trademark "Burshane" as at June 30, 2019 and June 30, 2018 for impairment. Value in Use of Rs. 317.728 million as at June 30, 2019 of the trademarks has been calculated using Relief from Royalty Method. This method considers the royalties saved by owning the intellectual property rather than licensing it. It is commonly used in the valuation of similar assets and, from a valuation perspective, appears reasonable in this case.

Key assumptions used in value in use calculations:

The calculation of value in use for both CGU and trademarks, is most sensitive to the following assumptions:

Sales volume growth Discount rates Market share during the forecast period Royalty rate used for the forecast period Growth rate used to extrapolate cash flows beyond the forecast period

Sales volume growth

Value in use is sensitive to sales volume growth. Sales volume growth has been assumed to increase in line with management's expectations of market share.

Discount rates

Discount rates represent the current market assessment of the risks specific to each CGU, taking into consideration the time value of money and individual risks of the underlying assets that have not been incorporated in the cash flow estimates. The discount rate calculation is based on the specific circumstances of the Company and its operating segments and is derived from its weighted average cost of capital (WACC). The WACC takes into account both debt and equity. The cost of equity is derived from the expected return on investment by the Company's investors. The cost of debt is based on the interest-bearing borrowings the Company is obliged to service.

Market share during the forecast period

When using industry data for growth rates (as noted below), these assumptions are important because management assesses how the unit's position, relative to its competitors, might change over the forecast period. Management expects the Company's market share in the LPG industry to be stable over the forecast period.

Royalty rate used for the forecast period

The cash flows have been estimated using a royalty rate of 1.5% and have been discounted at the WACC. The royalty rate is based on that used by similar businesses. The TAB was appropriately calculated over a 10 year amortization period, using the statutory tax rates. Cash flows beyond the five-year period are extrapolated using a 5% growth rate. It was concluded that the carrying value did not exceed the value in use. As a result of this analysis, no impairment has been identified by the Company against the trademarks with a carrying amount of Rs. 8.600 million as at June 30, 2019.

Discount rates

Rates are based on published industry research. For the reasons explained above, the long-term rate used to extrapolate the budget for the CGUs includes an adjustment for long term growth of the LPG industry.

The implications of the key assumptions for the recoverable amount are discussed below:



Notes To The Unconsolidated Financial Statements

For the Year Ended June 30, 2019

Sales volume growth

Value in use is sensitive to price and cost per ton of local and imported LPG and cost pass-through. The value in use was tested at various sales volume growth levels. A decline of more than 10.5% sales volume growth would result in impairment of the CGU.

Discount rate assumptions

A rise in pre-tax discount rate to 33.9% would result in the impairment of the CGU.

Market share during the forecast period assumptions

Management expects the company to maintain its market share based on the expected demand of the product and the ready supply base it has to service the demand.

Royalty rate assumptions

The cash flows have been estimated using a royalty rate of 1.5%, and have been discounted at the WACC. The royalty rate is based on that used by similar businesses. The TAB (Tax Amortization Benefit) was appropriately calculated over a 10 year amortization period, using the statutory tax rates. Cash flows beyond the five-year period are extrapolated using a 5% growth rate in line with that used by the management. It was concluded that the carrying value did not exceed the value in use. As a result of this analysis, no impairment has been identified by the Company against goodwill with a carrying amount of Rs. 253.091 million as at 30 June 2019.

Growth rate assumptions

Cashflow beyond the forecast period have been extrapolated using 5% growth based on that used by the management and long term real GDP growth forecast from Oxford Economics.

- 7.2 This includes Rs. 64.206 million representing consideration for beneficial rights of continuous supply of LPG under the supply contract between Sui Northern Gas Pipelines Limited (SNGPL) and Pak-Arab Refinery Limited (PARCO) which was transferred to the Company as part of its acquisition of the LPG business of SNGPL in October 2001. The asset was recorded at its cost, which was bifurcated from the total cost of acquisition of Rs. 142 million, on the basis of a valuation carried out by an independent valuer. This cost has been amortised over a period of fourteen years, being the remaining period of the supply contract with PARCO at the acquisition date, ended in prior year. Further, on completion of term of the existing contract during the prior year, the Company entered into an agreement with PARCO for purchase of LPG. The agreement provides right to supply of LPG for a period of five years for which the Company paid the signature bonus of Rs. 248 million.
- 7.3 During 2014, the Company participated in a tender offer by Government Holdings (Private) Limited (GHPL) in respect of purchase of LPG from Makori Gas Field, TAL Block. On successful submission of the highest bid of Rs. 22.5 million, the Company had been allotted one lot of LPG of five metric tons per day for five years from the Makori Gas Field, TAL Block. However, pending the final decision of the Lahore High Court in writ petition No. 6569/2014, to which the Company is not a party, the LPG purchase agreement between the Company and GHPL has not yet been executed. The supply of LPG from Makori Gas Field is in accordance with the terms and conditions contained in the tender document and is for a temporary period of five years. Accordingly, Rs. 22.5 million, paid as signature bonus, being right to continuous supply of LPG, has been recognised as an intangible asset with a useful life of five years.
- 7.4 During the year, the Company participated in a tender offer by Oil & Gas Development Company Limited (OGDCL) in respect of purchase of LPG from Kunnar Pasaki Deep Tando Allahyar Gas Field District Hyderabad. On successful submission of the highest signature bonus bid of Rs. 50.150 million, the Company has been allotted one lot of LPG of five metric tons per day for five years from the Kunnar Pasaki Deep Tando Allahyar.
- 7.5 This represents consideration paid to OPI Gas (Private) Limited in 2011 for acquisition of rights and title to "Burshane" trademarks. These trade marks are considered to have an indefinite useful life, and therefore have not been amortised. Further, no impairment has been identified in this regard (note 7.1).



Notes To The Unconsolidated Financial Statements

For the Year Ended June 30, 2019

7.6 The amortisation for the year has been allocated as follows:

	Note	2019	2018
		(Rupe	es in '000)
Cost of sales	28	65,047	59,941
Administrative expenses	29	14	-
		65,061	59,941
LONG-TERM INVESTMENT			
Investment in a subsidiary company - at cost Burshane Auto Gas (Private) Limited (BAL)	8.1	50,000	50,000

8.1 Represents investment in Burshane Auto Gas (Private) Limited (BAL), a company incorporated in Pakistan. The Company owns 4,999,997 (2018: 4,999,997) ordinary shares of Rs. 10 each representing 99.99% of the share capital as of the reporting date. As of the reporting date, the subsidiary company has not yet started its business operations, however, the net assets of the subsidiary company at year end amounted to Rs. 50.52 million (2018: Rs. 50.23 million).

	Note	2019	2018
		(Rupees	in '000)
LONG-TERM LOANS			
Secured, considered good			
Directors	9.2	273	23
Executives	9.3 & 9.5	1,371	2,10
Other employees	9.3	341	55
		1,985	2,89
Current maturity of long-term loans:			
Directors		(274)	(23
Executives		(587)	(85
Other employees		(230)	(34
op. to) o o o			
cand. campacycoc		(1,091)	[1,43

	2019						
	Directors (note 9.2)	Executives (note 9.3 & 9.5)	Other Employees (note 9.3)	Total	Total		
-			[Rupees in '000] -				
Opening balance	236	2,104	556	2,896	12,560		
Disbursements	400	430	275	1,105	4,412		
Repayments / adjustments	(363)	(1,163)	(490)	(2,016)	(14,076)		
Closing balance	273	1,371	341	1,985	2,896		

9.2 Includes interest free loan granted by the Company to Chief Financial Officer, amounting to Rs. 0.40 million, given as per Company policy. As of the reporting date, the loan from Chief Financial Officer has been recovered in full as per the agreement.



Notes To The Unconsolidated Financial Statements

For the Year Ended June 30, 2019

- 9.3 These loans are granted to employees under the Company's policies. Car and motor cycle loans are repayable over a maximum period of five years and two and a half years, respectively. Housing loans are repayable in maximum 50 equal monthly installments and salary loans are repayable over a maximum period of three years. Housing loans carry interest at the rate of 1% per annum. Housing loans granted to employees are secured against the letter of guarantee and promissory notes and other loans are secured against their provident fund balances.
- 9.4 The maximum aggregate amount of loans due from Executives at the end of any month during the year was Rs. 0.922 million (2018: Rs. 2.14 million).
- 9.5 The carrying value of these financial assets is neither past due nor impaired. Further, interest free loans are not discounted to present value, since the impact is considered to be immaterial in the overall context of these financial statements.

LONG-TERM DEPOSITS 10.

Represent deposits placed with supplier of LPG and fuel as per the terms of the supply agreement.

		Note	2019	2018
44	CTOREC AND CRAREC		(Rupe	es in '000)
11.	STORES AND SPARES			
	Stores Spare parts		3,175 560	3,322 604
	Provision for obsolete items		3,735 (1,320)	3,926 (1,320)
			2,415	2,606
12.	STOCK-IN-TRADE			
	Liquefied Petroleum Gas (LPG) Low Pressure Regulators (LPR)	12.1	73,463 1,959	92,547 2,794
			75,422	95,341

Includes stock amounting to Rs. 14.721 million (2018: Rs. 14.016 million) held with the following parties under 12.1 hospitality arrangements:

	2019	2018
	[R	upees in '000)
Pakistan Oil Fields Limited	-	1,344
Ravi Sahiwal	13	7 903
Sadiq Gas Company	3,32	5 4,024
Sindh Gas (Private) Limited	2,36	5 342
Blessing Gas (Private) Limited	70	2 3,741
Tez Gas (Private) Limited	25	-
Petroleum Gas (Private) Limited	-	709
Bashir Gas	7,81	2,953
Faiq Gas	12	9 -
	14,72	1 14,016

12.2 As at June 30, 2019, stock of LPG held on behalf of third parties amounted to Rs. 0.253 million (2018: Rs. 2.414 million).



Notes To The Unconsolidated Financial Statements

For the Year Ended June 30, 2019

		Note	2019	2018
13.	TRAD	E DEBTS	(Rupees in '000)	
	linsed	cured, considered good	26,492	17,654
	011500	Allowance for expected credit losses 13.1	(3,070)	-
			23,422	17,654
	13.1	Below is the movement of allowance for expected credit losses of trade debts:		
		Balance as at 1 July	-	_
		Impact of initial application of IFRS 9 (note 2.5)	3,034	-
		Balance as at 01 July - restated	3,034	-
		Allowance for expected credit losses	36	-
		Balance as at 30 June	3,070	-
	13.2	Includes trade debts aggregating to Rs. 26.066 million (2018: Rs. 12.253 millimpaired. Ageing analysis of these trade debts as at the reporting date is as		st due but no
		Note	2019	2018
			(Rupees	n '000)
		Up to 1 month	16,770	8,489
		1 to 6 months	9,185	1,095
		More than 6 months	111	2,669
			26,066	12,253
14.	LOAN	S AND ADVANCES		
		s - secured, considered good		
	Curre	nt maturity of long-term loans	1,091	1,430
	Δdvar	nces - unsecured, considered good		
	Execu		3,260	1,296
	Contra	actors and suppliers	55,264	117,988
			58,524	119,284
			59,615	120,714
		The maximum aggregate amount due from executives at the end of any mon	h was Rs 326 mil	lion (2018: Rs
	14.1	1.546 million).		
	14.1		2019	2018
15.		1.546 million). Note		
15.	DEPO	1.546 million). Note SITS, PREPAYMENTS AND OTHER RECEIVABLES	2019 (Rupees	n '000)
15.	DEPO Depos	1.546 million). Note SITS, PREPAYMENTS AND OTHER RECEIVABLES sits	2019 (Rupees	n '000) 9,785
15.	DEPO: Depos Prepa	1.546 million). Note SITS, PREPAYMENTS AND OTHER RECEIVABLES	2019 (Rupees	n '000)



Notes To The Unconsolidated Financial Statements

For the Year Ended June 30, 2019

		Note	2019	2018
15.1	Other receivables:		(Rupe	es in '000)
	OPI Gas (Private) Limited Burshane LPG (Pakistan) Limited - Provident Fund Burshane LPG (Pakistan) Limited - Gratuity Fund Burshane LPG (Pakistan) Limited - Pension Fund Burshane Petroleum (Private) Limited	15.1.1 37.1.1 37.1.1 15.1.2	3,642 315 4,120 16,366 9,000	3,642 766 9,436 - 9,000
	Sales tax receivable Others	15.1.3	41,772 14,391	- 16,841
	Allowance for expected credit losses	15.1.3	89,606 (6,215)	39,685 (6,215)
			83,391	33,470

- 15.1.1 Represents receivable against reimbursement of expenses incurred for debranding activities, which has not been acknowledged by the counter party, thus fully provided.
- 15.1.2 Represents amount receivable from Burshane Petroleum (Private) Limited (formerly Darian International (Private) Limited), a related party, as consideration against use of the Company's name under an arrangement entered in prior years. This is considered neither due nor impaired.
- 15.1.3 Includes receivable against hospitality arrangements of Rs. 5.04 million (2018: Rs. 5.04 million) and receivable against cylinder and regulator deposits of Rs. 8.10 million (2018: Rs. 2.41 million).
- 15.1.4 The maximum aggregate amount outstanding from related parties at any time of the year by reference to month end balances is as follows:

	Note	2019	2018
		(Rupe	es in '000)
Burshane LPG (Pakistan) Limited - Provident Fund		315	7,30
Burshane LPG (Pakistan) Limited - Gratuity Fund		4,120	9,4
Burshane LPG (Pakistan) Limited - Pension Fund		16,366	
Burshane Petroleum (Private) Limited	15.1.5	9,000	9,0
		29,801	25,8
		27,001	20,0
15.1.5 The ageing analysis of receivable balances due from related	parties is as follows:	27,001	20,0
15.1.5 The ageing analysis of receivable balances due from related Up to 1 month	parties is as follows:	-	20,0
	parties is as follows:		20,0
Up to 1 month	parties is as follows:	- - -	20,0
Up to 1 month 1 to 6 months	parties is as follows:	- - - - 9,000	9,0

16. **CASH AND BANK BALANCES**

Cash in hand		176	169
Cash at banks: saving accounts current accounts	16.1	117,738	59,440
- conventional banking - islamic banking		55,512 306	51,009 304
		55,818	51,313
		173,732	110,922

16.1 The profit rates on these saving accounts range from 3.75% to 10% per annum (2018: 3.75% to 4.25% per annum). These balances are held in accounts maintained under conventional banking.



Notes To The Unconsolidated Financial Statements

For the Year Ended June 30, 2019

				Note	2019	2018
17.	SHARE CAPIT	AL			(Rupees	in '000)
	17.1 Autho	rised capital				
	2019	2018			2019	2018
	(Number	of shares)			(Rupees	in '000)
	90,000,000	90,000,000	Ordinary shares of Rs.10 each		900,000	900,000
	2019	2018 of shares)			2019	2018 in '000)
		2018 of shares)			2019 (Rupees	
			Ordinary shares of Rs.10 each issued as:			
	19,881,766	19,881,766	fully paid up in cash (note 17.3)		198,817	198,817
	76,820	76,820	fully paid for consideration other than cash		768	768
	2,530,304	2,530,304	fully paid bonus shares		25,303	25,303
	22,488,890	22,488,890			224,888	224,888

- 17.3 As a result of the Scheme referred to in note 5, the authorised share capital of the Company enhanced to Rs. 900 million divided into 90 million ordinary shares of Rs.10 each. Further, pursuant to the effects of amalgamation, the paid-up ordinary share capital of the Company reduced by 151,154 ordinary shares (note 5).
- As more fully explained in note 5, the Company is in the process of completing legal formalities for cancellation of 151,154 shares and for issuance of new shares to the shareholders of HTPL (former Holding Company) in accordance with the Scheme. Post completion of legal formalities, Mr. Asad Alam Khan Niazi, Chief Executive, will hold 12,326,629 [2019: 54.82% (2018: 54.82%) ordinary shares and other directors will held 4,358,000 [2019: 19.38% [2018: 19.38%)] ordinary shares of the company of Rs. 10 each.
- 16.5 As at June 30, 2019 the former Holding Company held 74.19% (June 30, 2018: 74.19%), institutions held 14.37% (June 30, 2018: 14.60%) and individuals and others held the balance of 11.44% (June 30, 2018: 11.21%) Voting rights, board selection, right of first refusal and block voting are in proportion to their shareholding.

		2019	2018
18.	RESERVES	(Rupe	es in '000)
	Capital reserve Reserve on amalgamation	153,458	153,458
	Revenue reserves General reserve Unappropriated profit	90,000 60,252	90,000 53,529
	Actuarial gain / (loss) on remeasurement of retirement and other service benefits	150,252 16,081	143,529 (24,219)
	Revaluation surplus on property, plant and equipment	274,765	274,765
		594,556	547,533



Notes To The Unconsolidated Financial Statements

For the Year Ended June 30, 2019

		Note	2019	2018
19.	LONG-TERM LOAN		(Rupe	es in '000)
	Secured			
	National Bank of Pakistan (NBP)	19.1	254,439	254,439
	Current maturity of long-term loan		(254,439)	(254,439)
			-	_

19.1 As a result of the Scheme referred to in note 5, long-term finance obtained under conventional banking terms by HTPL had been transferred to the Company at the time of amalgamation. The loan was obtained as a demand finance facility under the agreement dated April 08, 2013 from NBP and is repayable in 9 semi-annual installments of Rs. 44.444 million latest by April 01, 2018 with a grace period of six months from the date of the drawdown. The loan carries mark-up at rate of 6 months KIBOR plus 2.5% to 6% per annum. This loan is secured by way of mortgage on leasehold land and charge on the Company's present and future current and fixed assets as well as personal guarantees of Directors of the Company. In previous years, the Company negotiated several different offer letters with NBP. During the year, on May 17, 2019, the Company received a revised proposal for the restructuring of loan from NBP via offer letter No. NBP/ARG/ARW(S)/BLPL/2019, which has been duly accepted by the Company as per the terms specified in the aforementioned letter. As per the letter, the long-term loan and the accrued mark-up on long-term loan are termed as Demand Finance - I and Demand Finance - II. As per the terms in the aforementioned offer letter, in respect of demand finance – I, the Company is required to make a principal down payment of Rs. 89.06 million and the balance of Rs. 165.385 million to be re-paid in 20 quarterly installments starting from July 01, 2021 with a grace period of 2 years from the date of the drawdown. The Demand Finance - I carries mark-up at the rate of 3M KIBOR + 1.5%. Accordingly, in respect of Demand Finance – II, the Company is required to make a down payment of Rs. 14 million and the remaining balance is to be re-paid in 8 quarterly installments from July 01, 2019. The formalities of the restructuring arrangement were in progress as at the reporting date. Accordingly, once the formalities are completed in respect of the restructuring, the classification of long term loan will be changed and accrual of additional mark-up of Rs. 18.016 million will be credited to the unconsolidated statement of profit or loss.

		2019	2018
20.	LIABILITIES UNDER FINANCE LEASE	(Rupe	es in '000)
	Opening balance Additions Principal repayment during the year	3,940 3,301 (3,497)	6,942 - (3,002)
	Present value of minimum lease payments Current maturity of liabilities under finance lease	3,744 (1,567)	3,940 (3,002)
	Closing balance	2,177	938

20.1 Represents finance lease entered into with a leasing company for vehicles. Total lease rentals due under lease agreement aggregated to Rs. 4.635 million (2018: Rs. 4.225 million) and are payable in equal monthly installments latest by September 2023. Taxes, charges, demands and levies, repair and maintenance are to be borne by the Company. Financing rates of 3 months KIBOR plus 3% (2018: 3 months KIBOR plus 3%) per annum have been used as discounting factor. The breakup of liabilities under finance lease is as follows:

	2	2019		2018
	Minimum lease payments	Present value of minimum lease payments (Rupe	Minimum lease payments es in '000)	Present value of minimum lease payments
Not later than 1 year	1,995	1,567	3,263	3,002
After one year but not more than five year	2,640	2,177	962	938
Total minimum lease payments	4,635	3,744	4,225	3,940
Finance charges allocated to future periods	(891)	-	(285)	
Present value of minimum lease payments	3,744	3,744	3,940	3,940
Current maturity	(1,567)	(1,567)	(3,002)	(3,002)
	2,177	2,177	938	938



Notes To The Unconsolidated Financial Statements

For the Year Ended June 30, 2019

		Note	2019	2018
21.	DEFERRED TAXATION - net		(Rupees	in '000)
	Taxable temporary differences			
	Tax depreciation and amortisation		22,973	25,754
	Deductible temporary differences			
	Liabilities under finance lease		(1,086)	(1,143)
	Tax credits		(67,175)	(20,478)
	Provisions		(3,075)	(2,185)
			(72,701)	(23,806)
	Deffered tax asset not recognised	21.1	(49,728)	1,948

Deferred tax asset in excess of deferred tax liability amounting to Rs. 49.728 million (2018: Nil) has not been recognised in these unconsolidated financial statements in accordance with the accounting policy of the Company.

22. **CYLINDER AND REGULATOR DEPOSITS**

 $Represents \ non-interest \ bearing \ deposits \ which \ are \ refundable \ on \ termination \ of \ distributorship \ agreements \ and \ / \ or \ return$ of cylinders and ancillary equipment as per the Company policy. These deposits, kept in the Company's bank accounts, are utilizable for the purpose of the business in terms of section 217 of the Act.

23. **LOAN FROM A SUBSIDIARY COMPANY**

Represents interest free and unsecured loan obtained from Burshane Auto Gas (Private) Limited, a wholly owned subsidiary under an agreement dated March 04, 2016 and November 07, 2016. This loan is payable on demand. The loan was obtained from the subsidiary to meet the Company's working capital requirements.

			Note	2019	2018
24.	TRADI	E AND OTHER PAYABLES		(Rupee	s in '000)
	Credit			62,914	92,174
		ed liabilities ane (LPG) Pakistan Limited:		4,195	14,150
		on Fund	37.1.1	_	33,085
	Worke	rs' Profits Participation Fund	24.1	1,551	5,888
	Worke	ers' Welfare Fund		3,067	1,327
		olding tax payable		2,479	218
		tax payable		-	6,139
	Advan	ces from distributors / customers - unsecured		15,398	13,304
	Others	5		1,738	13,089
				91,342	179,374
	24.1	Workers' Profit Participation Fund			
		Opening balance		5,888	2,718
		Interest charged during the year	33	260	269
		Allocation for the year	32	1,685	2,901
		Amount paid during the year		(6,282)	-
		Closing balance		1,551	5,888



Notes To The Unconsolidated Financial Statements

For the Year Ended June 30, 2019

25. **UNCLAIMED DIVIDENDS**

Includes an amount of Rs. 63.135 million (2018: Rs. 50.508 million) payable to the beneficial owners of HTPL. As explained in note 5, HTPL was merged with the Company on February 20, 2015, however, shares held by HTPL in the Company are in the process of being cancelled and new shares shall be issued by the Company in the name of beneficial owners of HTPL. The beneficial owners of HTPL have requested the Company to hold their dividend till such time that shares held by HTPL are cancelled and new shares are issued by the Company in their name.

CONTINGENCIES AND COMMITMENTS 26.

Contingencies 26.1

- 26.1.1 Claims not acknowledged as debt by the Company as at June 30, 2019 amounted to Rs. 2.06 million (2018: Rs. 2.06 million).
- 26.1.2 In prior year, the Deputy Commissioner Inland Revenue (DCIR) had passed an Order in Original No. DCIR/E&C/Unit-01&2/Z-IV/LTU/2018 of 2018 dated May 25, 2018 for the tax periods from July 2014 to March 2018 and raised sales tax demand of Rs. 65.571 million along with penalty of Rs. 67.538 million and default surcharge (to be calculated at the time of final payment) for recovery of short payment of sales tax and claiming of alleged inadmissible input tax under section 11(3) of the Sales Tax Act, 1990. During the year, the order of Commissioner (Appeal) has been challenged before the Honourable Appellate Tribunal Inland Revenue, Karachi and stay has also been obtained in relation to upheld sales tax demand. As per the tax advisor of the Company. the Company has a strong case to defend before the appellate forum. Therefore, no provision has been made, in this regard, in these unconsolidated financial statements.

During the year, on 28 September 2018, tax authorities issued another Order confronting under section 8B of Sales Tax Act, 1990, raising sales tax demand alongwith the levy of penalty aggregating to Rs. 7.899 million for tax periods from April 2018 to May 2018. Against the Order, Company filed appeal before Commissioner (Appeals-I), Large Taxpayers Unit, Karachi who vide Order dated 31 October 2018 vacated the whole principal amount of sales tax of Rs. 7.669 million. However, the liability on account of default surcharge and penalty was maintained.

The Order of the commissioner (Appeal) has been challenged before the Hon'ble Appellate Tribunal Inland Revenue, Karachi and stay has also been obtained in relation to upheld sales tax demand. As per the tax advisor of the Company, the Company has a strong case to defend before the appellate forum. Therefore, no provision has been made, in this regard, in these unconsolidated financial statements.

The Company was also contesting an appeal before Hon'ble Appellate Tribunal Inland Revenue in relation to sales tax demand of Rs. 13.728 million as modified by the order of Commissioner (Appeals). The aforesaid demand was raised in pursuance to sales tax audit for tax periods from July 2009 to June 2010.

The Hon'ble Appellate Tribunal has remanded back to the Commissioner (Appeal) who has further remanded back to the assessing officer for re-assessment. The Department has not yet re-adjudicated the matter.

During the year the Company received a show cause notice dated 25 March 2019 confronting under section 8B of Sales Tax Act, 1990, raising sales tax demand alongwith the levy of penalty aggregating to Rs. 37.281 million for tax periods from August 2011 to May 2015. The Company responded to such notice vide the tax advisor's letter No. KST-AA-1091 dated 8 April 2019 which remained pending adjudication till 30 June 2019.

Subsequent to the year end, the tax authorities issued Order dated 24 July 2019 and raised the sales tax demand as alleged of Rs. 37.281 million alongwith penalty and default surcharge. Against the Order, the Company has filed appeal alongwith stay application before Commissioner (Appeals-I), Large Taxpayers Unit, Karachi on 22 August 2019. The main appeal before the Commissioner (Appea-I) has been heard and stay order against the impugned demand has been obtained on 23 August 2019. As per the tax advisor of the Company, the Company has a strong case to defend before the appellate forum. Therefore, no provision has been made, in this regard, in these unconsolidated financial statements.



Notes To The Unconsolidated Financial Statements

For the Year Ended June 30, 2019

			Note	2019	2018	
	26.2	Commitments		(Rupees in '000)		
		26.2.1 Post-dated cheques		4,635	1,670	
7.	SALES	5 - net				
	Liquef Sales	ied Petroleum Gas (LPG) tax		3,772,649 (523,936)	3,473,726 (548,793)	
				3,248,713	2,924,933	
	Low P	ressure Regulators (LPR) tax		1,373 (216)	1,351 (208)	
				1,157	1,143	
				3,249,870	2,926,076	

27.1 Revenue recognised from amounts included in advance from customers at the beginning of the year amounted to Rs. 12.71 million (2018: Rs. 17.47 million).

		Note	2019	2018
28.	COST OF SALES		(Rupe	es in '000)
	Opening stock Purchases		92,547 2,890,102	47,081 2,630,321
	Closing stock	12	2,982,649 (73,463)	2,677,402 (92,547)
	Salaries, wages and other employee benefits Cost of Low Pressure Regulators sold	28.1	2,909,186 30,284 835	2,584,855 26,878 880
	Stores and spares consumed Repairs and maintenance	28.2	1,122 2,1 7 5	4,230 1,823
	Travelling, conveyance and vehicle maintenance Rent, rates and electricity		1,901 4,073	1,335 3,070
	Communication Printing and stationery Depreciation	6.1.2	524 348 15,349	338 549 6,104
	Amortisation Security	7.6	65,047 3,321	59,941 3,241
	Sundry expenses		350 3,034,515	2,693,563

28.1 Include Rs. 0.77 (2018: Rs. 0.754 million) in respect of retirement and other service benefits.

28.2 Stores and spares consumed:

Opening balance Purchases	2,606 931	5,800 1,036
Closing balance 11	3,537 (2,415)	6,836 (2,606)
	1,122	4,230



Notes To The Unconsolidated Financial Statements

For the Year Ended June 30, 2019

		Note	2019	2018
9.	ADMINISTRATIVE EXPENSES		(Rupees i	in '000)
	Salaries, wages and other employee benefits	29.1	64,151	64,692
	Repairs and maintenance		1,584	1,865
	Travelling, conveyance and vehicle maintenance		3,022	7,270
	Rent, rates and electricity		7,883	8,715
	Communication		2,965	2,664
	Printing and stationery		1,745	2,108
	Legal and professional charges		8,161	3,712
	Insurance		3,377	2,751
	Advertisement expenses		1.880	644
	Depreciation	6.1.2	6.205	10,342
	Amortisation	7.6	14	_
	Security		1.729	2,040
	Donations	29.2	3,390	1.180
	Sundry expenses		469	707
			106,575	108,690

- 29.1 Include Rs. 5.755 million (2018: Rs. 7.252 million) in respect of retirement and other service benefits.
- 29.2 Includes donation paid to Al-Mustafa trust amounting to rs. 1 million, where Mr. Asad Alam Niazi, Chief Excutive of the company is a trustee.

	Note	2019	2018
0. DISTRIBUTION AND MARKETING EXPENSES		(Rupees	s in '000)
Salaries, wages and other employee benefits Repairs and maintenance Travelling, conveyance and vehicle maintenance Rent, rates and electricity Communication Printing and stationery Hospitality charges Freight and octroi Advertisement expenses Depreciation Security Sundry expenses	30.1	16,356 181 1,557 1,711 798 125 24,876 1,034 38 21,458 532	14,871 129 955 1,213 295 261 30,556 1,455 - 13,773 585 131

Include Rs. 0.379 million (2018: Rs. 0.367 million) in respect of retirement and other service benefits.

31. **OTHER INCOME**

Income from financial assets		
Profit on saving accounts 31.1	6,714	3,285
Income from non-financial assets Rental income from storage tanks Gain on disposal of operating fixed assets Liability for cylinder and regulator deposits written back Recoveries against cylinder replacement Hospitality income Others	1,002 3,688 22,231 1,205 3,710 4,095	1,124 - 21,585 2,193 6,304 1,034
	35,931	32,240
	42,645	35,525



Notes To The Unconsolidated Financial Statements

For the Year Ended June 30, 2019

- 31.1 Represents profit on bank accounts under conventional banking relationship.
- 31.2 During the year, the Company carried out a detailed exercise to identify cylinder and regulator deposits pertaining to cylinders issued for 10 years and above, which relates to inactive distributors / customers who are not in business with the Company.

		Note	2019	2018
OTHE	R EXPENSES		(Rupees	in '000)
Worke Audito Direct Allowa	rs' Welfare Fund rs' remuneration ors' fees ance for expected credit losses	24.1 32.1 32.2	1,685 1,868 2,073 1,325 36 5,792	2,901 1,149 1,710 925 - 4,882 11,567
32.1	Auditors' remuneration:			
	Statutory audit Half yearly review Review of code of corporate governance Other certifications Out of pocket expenses		935 450 150 140 398	850 400 150 - 310
	Worke Worke Audito Direct Allowa Others	Statutory audit Half yearly review Review of code of corporate governance Other certifications	OTHER EXPENSES Workers' Profits Participation Fund 24.1 Workers' Welfare Fund 32.1 Directors' fees Allowance for expected credit losses Others 32.2 32.1 Auditors' remuneration: Statutory audit Half yearly review Review of code of corporate governance Other certifications	OTHER EXPENSES Workers' Profits Participation Fund 24.1 1,685 Workers' Welfare Fund 1,868 Auditors' remuneration 32.1 2,073 Directors' fees 1,325 Allowance for expected credit losses 36 Others 32.2 5,792 32.1 Auditors' remuneration: Statutory audit Half yearly review Review of code of corporate governance Other certifications 140

32.2 This includes expense of Rs. 0.173 million incurred on behalf of the subsidiary company.

33. **FINANCE COSTS**

Mark-up on long-term loan		-	25,086
Finance charges on liabilities under finance lease		594	565
Interest on Workers' Profits Participation Fund	24.1	260	269
Bank charges		4,038	4,056
		4,892	29,976

TAXATION 34.

Current Prior	34.1	41,065 -	36,979 (44)
Deferred		(1,948)	(2,950)
		39,117	33,985

Provision for current taxation has been made on the basis of Minimum Tax under Section 113 and Final Tax Regime under Section 169 of Income Tax Ordinance, 2001. Accordingly, tax expense reconciliation with the accounting profit is not presented.

	Note	2019	2018
35.	EARNINGS PER SHARE – basic and diluted		
	Profit for the year (Rupees in '000)	25,857	19,596
	Weighted average number of ordinary shares in issue (in '000)	22,489	22,489
	Earnings per share - basic and diluted	Rs. 1.15	Rs. 0.87

Notes To The Unconsolidated Financial Statements

For the Year Ended June 30, 2019

36. REMUNERATION OF CHIEF EXECUTIVE, DIRECTORS AND EXECUTIVES

The aggregate amounts charged during the year for remuneration, including all benefits, to the Chief Executive, Directors and Executives of the Company are as follows:

Chief Executive		Executives	Total (Rupe	Chief Executive es in '000)	Director	Executives	Total
27.324			(Rupe	es in '000)			
27.324							
,	15,222	17,868	60,414	25,668	13,952	15,670	55,290
2,277	1,268	1,400	4,945	2,277	1,248	1,400	4,925
1,161	-	669	1,830	1,091	333	582	2,006
-	-	-	-	259	_	382	641
-	-	207	207	_	_	186	186
227	116	74	417	_	135	66	201
-	-	-	-	_	-	222	222
-	30	-	30	_	30	-	30
-	475	489	964	-	382	251	633
30,989	17,111	20,707	40 007	20.205	14 000	18,760	64,134
	1,161 - - 227 - -	1,161 227 116 30 - 475	1,161 - 669 207 227 116 74 - 30 - - 475 489	1,161 - 669 1,830	1,161 - 669 1,830 1,091 - - - 259 - - 207 207 - 227 116 74 417 - - - - - - - 30 - 30 - - 475 489 964 -	1,161 - 669 1,830 1,091 333 - - - - 259 - - - - 207 207 - - 227 116 74 417 - 135 - - - - - - - 30 - 30 - 30 - 475 489 964 - 382	1,161 - 669 1,830 1,091 333 582 - - - - 259 - 382 - - - 207 - - 186 227 116 74 417 - 135 66 - - - - - 222 - 30 - 30 - 30 - - 475 489 964 - 382 251

^{36.1} Fee amounting to Rs. 0.65 million (2018: Rs. 0.65 million) was paid to five (2018: five) non-executive directors for attending Board meetings during the year.

37. RETIREMENT AND OTHER SERVICE BENEFITS

37.1 Pension fund and gratuity fund - valuation results

The latest actuarial valuations of the defined benefit plans were carried out as at June 30, 2019, using the "Projected Unit Credit Method". The details of defined benefit plans are as follows:

		Pension Fund		Gratuity Fund	
	Note	2019	2018	2019	2018
			(Rupees	in '000)	
37.1.1 Statement of financial position reconciliation):				
Fair value of plan assets	37.1.4	(93,399)	(75,828)	(17,431)	(25,236)
Present value of defined benefit obligations	37.1.3	77,031	108,913	13,311	15,800
Net asset / (liability) at end of the year	37.1.2	(16,368)	33,085	(4,120)	(9,436)



^{36.2} In addition, the Chief Executive, the Directors and certain Executives were also provided with free use of the Company's maintained cars.

Notes To The Unconsolidated Financial Statements

For the Year Ended June 30, 2019

			Pension Fund		Gratuity Fu	
		Note	2019	2018	2019	2018
				(Rupees ir	'000)	
37.1.2	Movement in net asset / net liability recogni	sed:				
	Opening balance Charge for the year Amounts paid to the fund Employee contribution to be paid to fund	37.1.5	33,085 3,803 (8,736) 262	6,089 1,747 (7,468) 245	(9,436) 329 - -	3,2 3,7
	Remeasurements recognised in other comprehensive income Paid to Burshane LPG (Pakistan) Limited Employer contribution to the fund	37.1.7	(44,782)	9,968 22,504	4,987 - -	(6,9 (9,0
	Closing balance		(16,368)	33,085	(4,120)	(9,4
37.1.3	Movement in defined benefit obligations:					
	Opening balance Current service cost Interest cost Past service cost (late joiners) Benefits paid Employees contribution Remeasurements of obligations	37.1.7	108,913 1,219 9,409 - (8,735) 261 (34,036)	102,914 1,085 8,857 - (9,014) 245 4,826	15,800 1,178 1,362 - (1,340) - (3,689)	15, 1, 2, (3,
	Closing balance		77,031	108,913	13,311	15,
37.1.4	Movement in fair value of plan assets: Opening balance Expected return on plan assets Benefits paid on behalf of the fund Employees contributions Benefits paid Paid to Burshane LPG (Pakistan) Limited Remeasurements of plan assets	37.1.7	75,828 6,825 8,735 261 (8,735) (261) 10,746	96,825 8,195 7,468 - (9,014) (22,504) (5,142)	25,236 2,211 - (1,340) - (8,676)	12, 9, [3,
	Closing balance		93,399	75,828	17,431	25,
37.1.5	Charge for the year:					
	Current service cost Net Interest cost		1,219 2,584	1,085 662	1,178 (849)	3,
			3,803	1,747	329	3,
37.1.6	Actual return on plan assets		17,571	3,053	(6,465)	7,
37.1.7	Remeasurement recognised in Other Comprehensive Income:					
	Remeasurement of obligation					
	Experience (gain) / loss		(34,036)	4,826	(3,689)	(4
	Remeasurement of plan assets					
	•					



Notes To The Unconsolidated Financial Statements

For the Year Ended June 30, 2019

		Pension Fund		Pension Fund Gratu		y Fund
	Note	2019	2018	2019	2018	
		(Rupees in '000)				
Return on plan assets, excluding amounts included in interest expense / (income)		_		8,676	(6,465)	
(Gain) / loss from change in financial		-	-	0,070	(0,403)	
assumptions		(10,746)	5,142	-	-	
		(10,746)	5,142	8,676	(6,465)	
		(44,782)	9,968	4,987	(6,963)	

37.1.8 Principal actuarial assumptions used in the actuarial valuation:

Financial assumptions Discount rate	14.25%	9.00%	14.25%	9.00%
Expected per annum rate of return on plan assets Expected per annum rate of increase in	14.25%	9.00%	14.25%	9.00%
salaries - long term	12.25%	7.00%	12.25%	7.00%
Demographic assumptions	Adjusted	Adjusted	Adjusted	Adjusted
Expected mortality rate	SLIC 2001-2005	SLIC 2001-2005	SLIC 2001-2005	SLIC 2001-2005
Expected withdrawal rate	Low	Low	Low	Low

As at June 30, 2019 Pension Fund Gratuity Fund ----- (Rupees in '000) ------

37.1.9 Analysis of present value of defined benefit obligation:

Vested benefits	75,776	13,311
Non-vested benefits	1,256	-
	77,032	13,311

37.1.10 Plan assets comprise of the following:

		Pensio	n Fund		Gratuity Fund			
	201	19	201	8	2019)	2018	
	Rupees in '000	%	Rupees in '000	%	Rupees in '000	%	Rupees in '000	%
Equity instruments Debt instruments	5,042	7.36	5,024	6.63%	3,705	15.43	3,455	13.69
Defence Savings Certificates Treasury Bills		-	17,232 36,468	22.73 48.09		-	14,360 6,889	56.90 27.30
Pakistan Investment Bonds Money Market Fund JS Hybrid Fund	20,059 402	- 29.29 0.59	6,238 10,045 -	8.23 13.25 -	- 10,029 602	- 41.78 2.51		-
Certificate of investment Musharka Certificate	10,458 31,500	15.27 46.00		- -	5,229 4,300	21.78 17.91		- -
	62,419	91.14	69,983	92.29	20,160	83.98	21,249	84.20
Cash and cash equivalents	1,024	1.50	821	1.08	140	0.58	532	2.11
	68,485		75,828		24,005		25,236	



Notes To The Unconsolidated Financial Statements

For the Year Ended June 30, 2019

37.1.11 Historical information of staff retirement benefits:

	2019	2018	2017 (Rupees	2016 in '000)	2015	2014
Gratuity Fund Present value of defined benefit obligation Fair value of plan assets	13,311 (17,431)	15,800 (25,236)	15,754 (12,554)	13,396 (12,089)	15,294 (10,028)	16,392 (9,350)
(Deficit) / surplus	(4,120)	(9,436)	3,200	1,307	5,266	7,042
Pension Fund Present value of defined benefit obligation Fair value of plan assets	77,031 (93,399)	108,913 (75,828)	102,914 (96,825)	99,680 (94,229)	97,531 (91,355)	93,748 (84,098)
(Deficit) / surplus	(16,368)	33,085	6,089	5,451	6,176	9,650

37.1.12 The amount of the defined benefit obligation after changes in the weighted principal assumptions is as follows:

	As at June 30, 2019		
	ion Fund	Gratuity Fund	
	(Rupee	es in '000)	
Discount rate + 1%	72,526	12,635	
Discount rate - 1%	83,128	14,057	
Long term salaries increase +1%	78,112	14,089	
Long term salaries increase -1%	76,887	12,596	
Withdrawal rates +10%	77,473	13,332	
Withdrawal rates -10%	77,488	13,289	

37.1.13 The above sensitivity analysis are based on a change in an assumption while holding all other assumptions constant. In practice, this is unlikely to occur and changes in some of the assumptions may be correlated. When calculating the sensitivity of the defined benefit obligation to significant actuarial assumptions the same method (present value of the defined benefit obligation calculated with the projected unit credit method at the end of the reporting period) has been applied when calculating the liability recognised within the unconsolidated statement of financial position.

37.2 **Provident Fund**

The following information is based upon the latest un-audited financial statements of the provident fund as at the reporting date:

	2019 Unaudited	2018 Audited
	(Rupee	es in '000)
Size of the fund - total assets	32,424	32,962
Fair value of investments	32,331	32,917
Cost of investments	30,294	29,992
Percentage of investments	99.71%	99.86%

	2019		201	8
37.2.1 The break-up of fair value of investments is as follows:	Rupees in '000	%	Rupees in '000	%
Bank deposits Government securities Mutual funds Certificate of Investment Musharka Certificates	1,800 - 12,874 4,157 13,500	5.57 - 39.82 12.86 41.76	3,130 23,703 6,084 - -	9.51 72.01 18.48 -
	32,331	100.00	32,917	100.00

37.2.2 The investments out of the Provident Fund have been made in accordance with the provisions of Section 218 of the Act and the rules formulated for the purpose.



Notes To The Unconsolidated Financial Statements

For the Year Ended June 30, 2019

38. TRANSACTIONS WITH RELATED PARTIES

- 38.1 The related parties include the former holding company, subsidiary company, staff retirement benefit / contribution plans, associated companies / other related parties, Directors and other Key Management Personnel. All major transactions with related parties are entered into at agreed terms duly approved by the Board of Directors of the Company.
- 38.2 Details of transactions with related parties during the year, other than those which have been disclosed elsewhere in these unconsolidated financial statements, are as follows:

Transactions with related parties

		2019	2018
Nature of relationship	Nature of relationship Nature of transactions		ees in '000)
Former Holding Company H.A.K.S Trading (Private) Limited	Dividend	12,627	16,836
Subsidiary Burshane Auto Gas (Private) Limited	Expenses incurred on behalf of the company	173	253
Burshane Trading (Private) Limited	Expenses incurred on behalf of the company	-	190
Staff Retirement Benefit / Contribution Plans			
Burshane LPG (Pakistan) Limited: Pension Fund Provident Fund	Benefits paid Company's contribution for the year	8,735 2,771	7,468 2,913
Associated Companies / Other Related Parties			
ALSAA & AAK Commodities (Private) Limited	Advances given for expenses Advances recovered	92 -	326 326
Balances with related parties			
Former Holding Company H.A.K.S. Trading (Private) Limited	Dividend payable	63,135	50,508
Subsidiary Burshane Auto Gas (Private) Limited	Investment in subsidiary Loan payable to subsidiary	50,000 50,000	50,000 50,000
Staff Retirement Benefit / Contribution Plans			
Burshane LPG (Pakistan) Limited: Gratuity Fund Pension Fund Provident Fund	Receivable from Staff Gratuity Fund Receivable / payable to Staff Pension Fund Receivable from Staff Provident Fund	4,120 16,367 315	9,422 33,085 766
Associated Companies / Other Related Parties			
Burshane Petroleum (Private) Limited (Formerly Darian International (Private) Limited)	Receivable against use of name "Burshane" Receivable against expenses	9,000 500	9,000
ALSAA & AAK Commodities (Private) Limited	Receivable against expenses	105	13
Key management personnel			
Managerial remuneration Bonus Retirement benefits Utilities Travelling and conveyance Medical		61,381 4,945 2,078 30 417 1,134	56,364 4,925 2,864 30 201 635
		69,985	65,019



Notes To The Unconsolidated Financial Statements

For the Year Ended June 30, 2019

38.3. Following are the related parties with whom the Company had entered into transactions or has arrangement / agreement in place:

	Name	Basis of relationship	Basis of relationship		% of shareholding in the Company		
	Burshane Auto Gas (Private) Limited	Cubaidiam Campany			Nil		
	Burshane Trading (Private)	Subsidiary Company		ľ	VIL		
	Limited	Subsidiary Company		Nil			
	ALSAA & AAK Commodities (Private) Limited	Common disasterabia			.1:1		
	Norinco International Thatta	Common directorship		ľ	Nil		
	Power (Private) Limited	Common directorship		1	Nil		
	Burshane Petroleum (Private) Limited (Formerly Darian						
	International (Private) Limited)	Common directorship		1	Nil		
	Burshane LPG (Pakistan) Limited:						
	Gratuity Fund Pension Fund	Staff Retirement Benefit Plan Staff Retirement Contribution Plan			Nil Nil		
	Provident Fund	Staff Retirement Benefit Plan			Nil		
				2019	2018		
					es in '000)		
39.	CASH GENERATED FROM OPER	ATIONS					
	Profit before taxation			64,974	53,581		
	Adjustments						
	Depreciation		6.1.2	43,012	30,219		
	Amortisation		7.6	65,061	59,941		
	Provision for retirement and oth	er service benefits		6,903	8,372		
	Finance costs		33	4,892	29,976		
	Gain on disposal of operating as	sets	31	(3,688) (6,714)	(3,285)		
	Profit on saving accounts Liability for cylinder and regulat	or denosits written back	31	(22,231)	(21,235)		
	Others	or deposits written back	01	(4,095)	(21,200)		
	Working capital changes		39.1	(7,790)	(42,743)		
				140,325	114,826		
	39.1 Working capital change	s					
	Decrease / (increase) in	current assets:					
	Stores and spares - net			191	3,194		
	Stock-in-trade			19,919	(44,586)		
	Trade debts			(5,768)	(12,653)		
	Loans and advances			61,099	(45,505)		
	Deposits, prepayments a	and other receivables		(27,051)	5,512		
	(Increase) / decrease in	current liabilities:		48,390	(94,038)		
				(E/ 400)	E4 00E		
	Trade and other payable	25		(56,180)	51,295		
				(7,790)	(42,743)		



Notes To The Unconsolidated Financial Statements

For the Year Ended June 30, 2019

40. FINANCIAL ASSETS AND FINANCIAL LIABILITIES BY CATEGORY

			2019	2018
40.1	Financial assets as at the reporting date - at amortised cost		(Rupee	s in '000)
	Long-term loans	9	894	1,466
	Long-term deposits		122,761	100,839
	Trade debts	13	23,422	17,654
	Loans	14	1,091	1,430
	Deposits and other receivables	15	84,176	43,255
	Cash and bank balances	16	173,732	110,922
			406,076	275,566
40.2	Financial liabilities as at the reporting date - at amortised cost			
	Long-term loan including current maturity of long-term loan	19	254,439	254,439
	Liabilities under finance lease	20	3,744	3,940
	Cylinder and regulator deposits		386,402	374,145
	Trade and other payables	24	91,342	179,374
	Loan from a subsidiary company		50,000	50,000
	Accrued mark-up on long-term loan		60,295	60,295
			846,222	929.212

۷1 **FINANCIAL RISK MANAGEMENT**

41.1 Financial risk factors

The Company's activities expose it to a variety of financial risks: market risk (including currency risk, interest rate risk and other price risk), credit risk and liquidity risk. The Company's overall risk management programme focuses on having cost effective funding as well as to manage financial risk to minimize earnings volatility and provide maximum return to share holders. Risk management is carried out by the Company's finance and treasury department under policies approved by the Board of Directors.

(a) Market risk

(i) **Currency risk**

Currency risk is the risk that the fair value or future cash flows of a financial instrument will fluctuate because of changes in foreign exchange rates. The Company's exposure to the risk of changes in foreign exchange rates relates primarily to the Company's operating activities. It mainly arises when receivables and payables exist due to transactions in foreign currency.

As majority of the Company's financial assets and liabilities are denominated in Pakistani Rupees, therefore, the Company, at present, is not materially exposed to foreign currency risk.

(iii) Interest rate risk

Interest rate risk is the risk that the fair value or future cash flows of a financial instrument will fluctuate because of changes in market interest rates. The Company is primarily exposed to interest rate risk arising from long-term loan from bank and bank deposits. Borrowing at variable rate exposes the Company to cash flow interest rate risk. The Company's manages its interest rate risk by placing its excess funds in saving accounts in banks.

The management of the Company estimates that 1% increase in the market interest rate, with all other factors remaining constant, would decrease the Company's profit before tax by Rs. 2.582 (2018: Rs. 2.584 million) and a 1% decrease would result in increase in the Company's profit before tax by the same amount. However, in practice, the actual result may differ from the sensitivity analysis.



Notes To The Unconsolidated Financial Statements

For the Year Ended June 30, 2019

Other price risk

Other price risk is the risk that the fair value or future cash flows of a financial instrument will fluctuate because of changes in market prices (other than those arising from currency risk or interest rate risk), whether those changes are caused by factors specific to the individual financial instrument or its issuer, or factors affecting all similar financial instruments traded in the market. The Company is not materially exposed to other price risk as at June 30, 2019.

(b) **Credit risk**

Credit risk represents the risk of financial loss being caused if counter party fails to discharge an obligation. The Company attempts to control credit risk by monitoring credit exposures, limiting transactions with specific counter parties and continually assessing the creditworthiness of counter parties.

Credit risk of the Company arises from deposits with banks and financial institutions, trade debts, loans, deposits and other receivables. The credit risk on liquid funds is limited because the counter parties are banks with reasonably high credit ratings. The maximum exposure to credit risk is presented in the below table.

The Company monitors the credit quality of its financial assets with reference to historical performance of such assets and available external credit ratings. All the below financial assets are carried at amortised cost (note 2.5) and the maximum exposure to credit risk at the reporting date is as follows:

	2019	2018
	(Rupe	es in '000)
Long-term loans Long-term deposits Trade debts Deposits and other receivables Cash and bank balances	1,985 122,761 23,422 84,176 173,732	2,896 100,839 17,654 43,255 59,440
	406,076	224,084

For trade debts, the credit risk exposure is net of allowance for expected credit losses as disclosed in note 13.

Long-term loans represent loans given to employees which are secured against the letter of guarantee and promissory notes or their respective provident fund balances as disclosed in note 9 and therefore, management expects no credit losses.

Due to the nature of bank balances and deposits and high credit ratings of banks and counter parties involved, the expected credit losses in relation to these assets are low and are therefore, not recognised.

The credit quality of Company's bank balances can be assessed with reference to external credit ratings as follows:

	Rating agency		Rating		
Name		Shor	t term	Long tern	
		2019	2018	2019	2018
Bank Alfalah Limited	PACRA	A1+	A1+	AA+	ДД+
Habib Bank Limited	JCR-VIS	A1+	A1+	AAA	AAA
MCB Bank Limited	PACRA	A1+	A1+	AAA	AAA
National Bank of Pakistan	PACRA	A1+	A1+	AAA	AAA
Standard Chartered Bank					
(Pakistan) Limited	PACRA	A1+	A1+	AAA	AAA
JS Bank Limited	PACRA	A1+	A1+	AA-	AA
Faysal Bank Limited	PACRA	A1+	A1+	AA	AA
Meezan Bank Limited	JCR-VIS	A1+	A1+	AA+	AA+
United Bank Limited	JCR-VIS	A1+	A1+	AAA	ДДД
Sindh Bank Limited	JCR-VIS	A1+	A1+	Α	ДДД
Summit Bank Limited	JCR-VIS	A1+	A1	A+	Α-



Notes To The Unconsolidated Financial Statements

For the Year Ended June 30, 2019

(c) Liquidity risk

Liquidity risk represents the risk that the Company will encounter difficulties in meeting obligations associated with financial liabilities.

The Company's liquidity risk management implies maintaining sufficient cash and also involves projecting cash flows and considering the level of liquid assets necessary to meet these. As of the reporting date, the Company's current liabilities exceed its current assets by Rs. 86.052 million (2018: Rs. 198.491 million), which is mainly due to classification of the long-term loan to current liabilities (note 19). However, the Company based on its future plans is confident that it will have sufficient cash flows to meet its financial obligations in the foreseeable future.

The table below analyses the Company's financial liabilities into relevant maturity groupings based on the remaining period at the reporting date to the contractual maturity dates.

		2019			2018	
	Maturity upto one year	Maturity after one year	Total (Rupe	Maturity upto one year es in '000)	Maturity after one year	Total
Financial liabilities						
Long-term loan including current						
maturity of long term loan	254,439	-	254,439	254,439	-	254,439
Liabilities under finance lease	1,567	2,177	3,744	3,002	938	3,940
Cylinder and regulator deposits	-	386,402	386,402	-	374,145	374,145
Trade and other payables	91,342	-	91,342	186,393	-	186,393
Accrued mark-up on						
long term loan	60,295	-	60,295	60,295	-	60,295
Loan from a subsidiary company	50,000	-	50,000	50,000	-	50,000
	457,643	388,579	846,222	554,129	375,083	929,212

41.2 Fair value

Fair value is the amount for which an asset could be exchanged, or a liability can be settled, between knowledgeable willing parties in an arm's length transaction. As of the reporting date, Company's all assets and liabilities are carried at amortised cost except for those mentioned below:

The Company's freehold land and leasehold land are stated at revalued amounts, being the fair value at the date of revaluation, less any subsequent impairment losses, if any. The fair value measurement of the Company's free hold land and lease hold land as at June 15, 2015 was carried out by M/s. Consultancy Support and Services and Harvestor Services (Private) Limited, respectively (note 6.1.4).

The valuation techniques and inputs used to develop fair value measurement of aforementioned assets are as follows:

Level 1: Quoted prices in active markets for identical assets or liabilities;

Level 2: Those involving inputs other than quoted prices included in Level 1 that are observable for the asset or liability, either directly (as prices) or indirectly (derived from prices); and

Level 3: Those whose inputs for the asset or liability that are not based on observable market date (unobservable inputs).

There were no transfers between level 1, 2 or 3 of the fair value hierarchy during the year.



Notes To The Unconsolidated Financial Statements

For the Year Ended June 30, 2019

Details of fair value hierarchy and information relating to fair value of the Company's freehold land and leasehold land are as follows:

taria are as rottows.					
	Fair value measurement using				
June 30, 2019: Assets measured at fair value	Total 	Quoted price in active markets (level 1) (Rupee	Significant observable inputs (level 2) es in '000)		
Property, plant and equipment					
Freehold land	15,000	-	15,000	-	
Leasehold land	509,138	-	509,138	-	
	524,138	-	524,138	-	
June 30, 2018:					
Assets measured at fair value					
Property, plant and equipment					
Freehold land	15,000	-	15,000	-	
Leasehold land	509,138	-	509,138	-	
	524,138	-	524,138	_	

41.3 Capital risk management

The Company finances its operations through equity, borrowings and management of working capital with a view of maintaining an appropriate mix between various sources of finance to minimize risk. The primary objective of the Company's capital management is to ensure that it maintains healthy capital ratios in order to support its business, sustain future development of the business and maximize shareholders value. The Company monitors capital using a debt equity ratio as follows:

	Note	2019	2018
		(Rupe	es in '000)
Liabilities under finance lease	20	3,744	3,940
Cylinder and regulator deposits	22	386,402	374,145
Loan from a subsidiary company		50,000	50,000
Current maturity of long-term loan	19	254,439	254,439
Trade and other payables	24	91,342	179,374
Unclaimed dividends	25	66,181	53,676
Accrued mark up on long-term loan		60,295	60,295
Total debt		912,403	975,869
Cash and bank balances	16	(173,732)	(110,922)
Net debt		738,671	864,947
Share capital	17	224,888	224,888
Revenue reserves	18	150,252	143,529
Capital reserves	18	153,458	153,458
Actuarial gain / (loss) on remeasurement of			
retirement and other service benefits	18	16,081	(24,219)
Revaluation surplus on property, plant and equipment	18	274,765	274,765
Total equity		819,444	772,421
Capital		1,558,115	1,637,368
Gearing ratio		47.41%	52.83%



Notes To The Unconsolidated Financial Statements

For the Year Ended June 30, 2019

42. NON-ADJUSTING EVENT AFTER THE REPORTING DATE

- **42.1** Subsequent to the year end, the Board of Directors of the Company in their meeting held on 20 September, 2019 have proposed a final cash dividend of Re. 1.0 per share (2018: Re. 0.75) per share.
- 42.2 Under section 5A of the Income Tax Ordinance, 2001 (the Ordinance), every public company is obliged to pay tax at the rate 5% on its accounting profit before tax if it derives profit for a tax year but, does not distribute atleast 20% of its after tax profits within six months of the end of the tax year, through cash.

Based on the above fact, the Board of Directors of the Company has approved / paid final cash dividend amounting to Rs. 22.488 million for the financial and tax year 2019 which exceeds the prescribed minimum dividend requirement as referred above. Accordingly, no further tax provision has been recorded under section 5A of the Ordinance.

43. CORRESPONDING FIGURES

Certain corresponding figures have been reclassified for better presentation, however, there are no material reclassifications to report.

			2019 (Quantity	2018 in metric ton)
44.	CAPACITY		(Rupe	es in '000)
	Installed annual filling capacity		37,500	37,500
	Actual utilization	44.1	38,385	42,502

44.1 This does not include storage and filling capacity of hospitality locations. The variations are due to change in market demand and high refilling of the storage tanks.

45.	NUMBER OF EMPLOYEES	As at and for the year ended June 30, 2019	As at and for the year ended June 30, 2018
	Total number of employees		
	As at the reporting date	83	55
	Average number of employees during the year	83	52

46. GENERAL

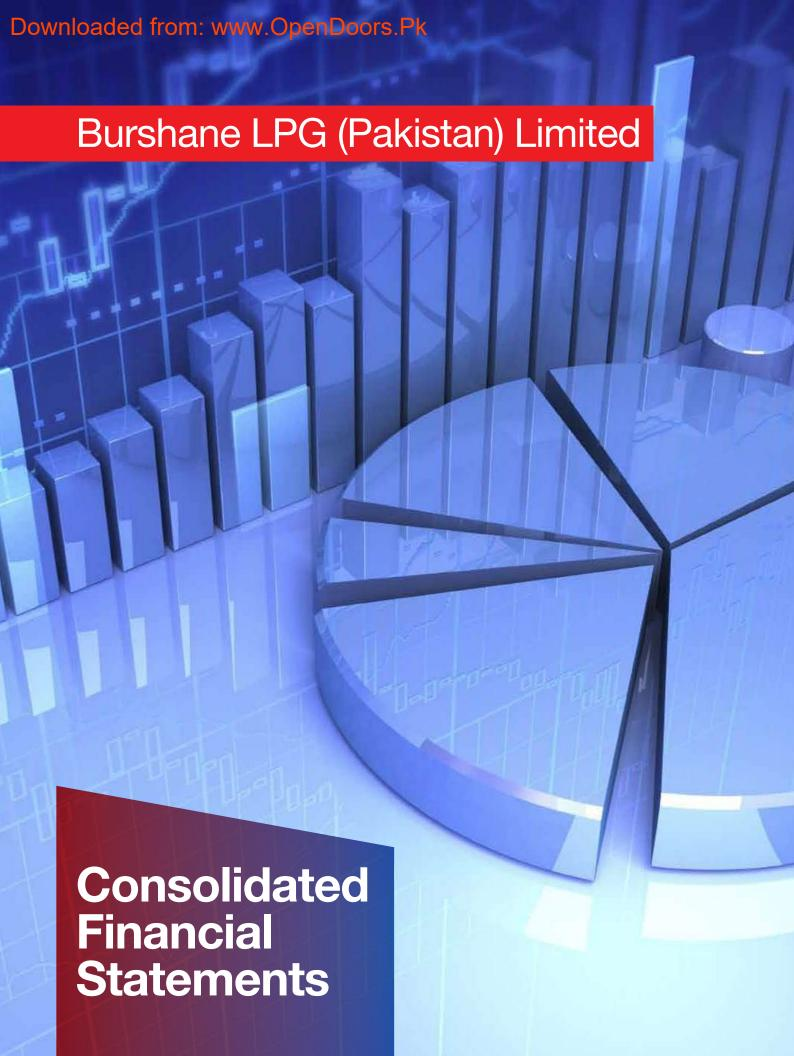
46.1 These unconsolidated financial statements have been rounded to the nearest thousand rupee, unless otherwise stated.

47. DATE OF AUTHORISATION FOR ISSUE

These unconsolidated financial statements were authorised for issue on 20 September, 2019 by the Board of Directors of the Company.

Chief Executive Officer	Chief Financial Officer	Director







EY Ford Rhodes Chartered Accountants Progressive Plaza, Beaumont Road P.O. Box 15541, Karachi 75530 Pakistan UAN: + 9221 111 11 39 37 (EYFR) Tel: +9221 3565 0007-11 Fax: +9221 3568 1965 ey.khi@pk.ey.com ey.com/pk

INDEPENDENT AUDITORS' REPORT

To the members of Burshane LPG (Pakistan) Limited

Opinion

We have audited the annexed consolidated financial statements of Burshane LPG (Pakistan) Limited and its subsidiaries (the Group), which comprise the consolidated statement of financial position as at 30 June 2019, the consolidated statement of profit or loss, the consolidated statement of other comprehensive income, the consolidated statement of cash flows, the consolidated statement of changes in equity for the year then ended, and notes to the consolidated financial statements, including a summary of significant accounting policies and other explanatory information, and we state that we have obtained all the information and explanations which, to the best of our knowledge and belief, were necessary for the purposes of the audit.

In our opinion, consolidated financial statements give a true and fair view of the consolidated financial position of the Group as at 30 June 2019 and of its consolidated financial performance and its consolidated cash flows for the year then ended in accordance with the accounting and reporting standards as applicable in Pakistan.

Basis for Opinion

We conducted our audit in accordance with International Standards on Auditing (ISAs) as applicable in Pakistan. Our responsibilities under those standards are further described in the Auditor's Responsibilities for the Audit of the Consolidated Financial Statements section of our report. We are independent of the Group in accordance with the International Ethics Standards Board for Accountants' Code of Ethics for Professional Accountants as adopted by the Institute of Chartered Accountants of Pakistan (the Code) and we have fulfilled our other ethical responsibilities in accordance with the Code. We believe that the audit evidence we have obtained is sufficient and appropriate to provide a basis for our opinion.

Key Audit Matters

Key audit matters are those matters that, in our professional judgment, were of most significance in our audit of the consolidated financial statements of the current period. These matters were addressed in the context of our audit of the consolidated financial statements as a whole, and in forming our opinion thereon, and we do not provide a separate opinion on these matters.





Following are the key audit matters:

S No.	Key audit matters	How our audit addressed the key audit matter
1.	Revenue	nd I to re-
1.	As disclosed in note 27 to the consolidated financial statements, the Group reported revenue of Rs. 3.25 billion from sale of Liquefied Petroleum Gas (LPG) which reflects an increase of 11% from the previous year. We focused on revenue as a key audit area due to high volume of fransactions and an increase in the revenue from the previous year.	We performed a range of audit procedures in relation to revenue including the following: We considered the appropriateness of the Group's revenue recognition accounting policies; We obtained understanding of the revenue related processes; We performed substantive analytical procedures based on historical sales, seasonal fluctuation and review of prices charged to customers including changes made during the year; We performed test of details on revenue recognised during the year, on a sample basis, including review of order receipt, invoicing and dispatch; We performed cut-off procedures on transactions occurring either immediately before or after the year end to assess the recording of revenue in correct accounting period; and We also assessed the adequacy of the disclosures made in respect of revenue in accordance with the financial reporting standards.
2.	Adoption of IFR5 9 - Financial Instruments	
	As referred to in note 2.5 to the accompanying consolidated financial statements, the Group has adopted IFRS 9 with effect from 1 July 2018. IFRS 9 requires the Group to calculate loss allowances for financial assets using expected credit loss (ECL) model as against the incurred loss model previously applied by the management. Assessment of allowance for ECL against trade debts requires significant judgement, estimates	Our key audit procedures in this area included, amongst others, review of the methodology developed and applied by the management to estimate the allowance for ECL against trade debts. We considered and evaluated the assumptions used in applying the ECL model based on historical information and qualitative factors as relevant for such estimates. Further, we assessed the integrity and quality of the data used for allowance for ECL computation based on the accounting records



S No.	Key audit matters	How our audit addressed the key audit matter
2.110.	and assumptions applied by the management including historical credit loss experience adjusted with forward-looking macro-economic	and information system of the Group as well as the external sources used for this purpose.
	information.	We checked the mathematical accuracy of the ECL model by performing recalculation on test
	Given the significance of the estimates and judgments used by the management related to	basis.
	the calculation of allowance for ECL as well as incremental qualitative and quantitative	We assessed the reasonableness of judgments exercised by the management.
	disclosure, we considered this as a key audit matter.	We further assessed the adequacy of financial statement disclosures in accordance with the applicable financial reporting framework.

Information Other than the Consolidated Financial Statements and Auditor's Report Thereon

Management is responsible for the other information. The other information comprises the information included in the Annual Report, but does not include the financial statements and our auditors' report thereon.

Our opinion on the consolidated financial statements does not cover the other information and we do not express any form of assurance conclusion thereon.

In connection with our audit of the consolidated financial statements, our responsibility is to read the other information and, in doing so, consider whether the other information is materially inconsistent with the financial statements or our knowledge obtained in the audit or otherwise appears to be materially misstated. If, based on the work we have performed, we conclude that there is a material misstatement of this other information, we are required to report that fact. We have nothing to report in this regard,

Responsibilities of Management and Board of Directors for the Consolidated Financial Statements

Management is responsible for the preparation and fair presentation of the consolidated financial statements in accordance with accounting and reporting standards as applicable in Pakistan and Companies Act, 2017 and for such internal control as management determines is necessary to enable the preparation of consolidated financial statements that are free from material misstatement, whether due to fraud or error.

In preparing the consolidated financial statements, management is responsible for assessing the Group's ability to continue as a going concern, disclosing, as applicable, matters related to going concern and using the going concern basis of accounting unless management either intends to liquidate the Group or to cease operations, or has no realistic alternative but to do so.

The Board of Directors is responsible for overseeing the Group's financial reporting process.





Auditors' Responsibilities for the Audit of the Consolidated Financial Statements

Our objectives are to obtain reasonable assurance about whether the consolidated financial statements as a whole are free from material misstatement, whether due to fraud or error, and to issue an auditors' report that includes our opinion. Reasonable assurance is a high level of assurance, but is not a guarantee that an audit conducted in accordance with ISAs as applicable in Pakistan will always detect a material misstatement when it exists. Misstatements can arise from fraud or error and are considered material if, individually or in the aggregate, they could reasonably be expected to influence the economic decisions of users taken on the basis of these consolidated financial statements.

As part of an audit in accordance with ISAs as applicable in Pakistan, we exercise professional judgment and maintain professional skepticism throughout the audit. We also:

- identify and assess the risks of material misstatement of the consolidated financial statements,
 whether due to fraud or error, design and perform audit procedures responsive to those risks, and
 obtain audit evidence that is sufficient and appropriate to provide a basis for our opinion. The risk
 of not detecting a material misstatement resulting from fraud is higher than for one resulting from
 error, as fraud may involve collusion, forgery, intentional omissions, misrepresentations, or the
 override of internal control.
- Obtain an understanding of internal control relevant to the audit in order to design audit
 procedures that are appropriate in the circumstances, but not for the purpose of expressing an
 opinion on the effectiveness of the Group's internal control.
- Evaluate the appropriateness of accounting policies used and the reasonableness of accounting estimates and related disclosures made by management.
- Conclude on the appropriateness of management's use of the going concern basis of accounting and, based on the audit evidence obtained, whether a material uncertainty exists related to events or conditions that may cast significant doubt on the Group's ability to continue as a going concern. If we conclude that a material uncertainty exists, we are required to draw attention in our auditors' report to the related disclosures in the consolidated financial statements or, if such disclosures are inadequate, to modify our opinion. Our conclusions are based on the audit evidence obtained up to the date of our auditors' report. However, future events or conditions may cause the Group to cease to continue as a going concern.
- Evaluate the overall presentation, structure and content of the consolidated financial statements, including the disclosures, and whether the consolidated financial statements represent the underlying transactions and events in a manner that achieves fair presentation.
- Obtain sufficient appropriate audit evidence regarding the financial information of the entities or business activities within the Group to express an opinion on the consolidated financial statements. We are responsible for the direction, supervision and performance of the group audit. We remain solely responsible for our audit opinion.

We communicate with the Board of Directors regarding, among other matters, the planned scope and timing of the audit and significant audit findings, including any significant deficiencies in internal control that we identify during our audit.



We also provide the Board of Directors with a statement that we have complied with relevant ethical requirements regarding independence, and to communicate with them all relationships and other matters that may reasonably be thought to bear on our independence, and where applicable, related sateguards.

From the matters communicated with the Board of Directors, we determine those matters that were of most significance in the audit of the consolidated financial statements of the current period and are therefore the key audit matters. We describe these matters in our auditor's report unless law or regulation precludes public disclosure about the matter or when, in extremely rare circumstances, we determine that a matter should not be communicated in our report because the adverse consequences of doing so would reasonably be expected to outweigh the public interest benefits of such communication.

The engagement partner on the audit resulting in this independent auditors' report is Arif Nazeer,

Chartered Accountants

Place: Karachi

Date: 30 September 2019

Consolidated Statement of Financial Position

As at June 30, 2019

	Note	June 30, 2019	June 30, 2018
		(Rupees	in '000)
ASSETS			
NON-CURRENT ASSETS			
Property, plant and equipment	6	732,090	742,636
Intangible assets	7	388,230 894	453,002
Long-term loans Long-term deposits	8 9	122,761	1,466 100,839
		1,243,975	1,297,943
CURRENT ASSETS	4.0	0.445	0.404
Stores and spares Stock-in-trade	10 11	2,415 75,422	2,606 95,341
Trade debts	12	23,422	17,654
Loans and advances	13	59,615	120,714
Deposits, prepayments and other receivables	14	88,945	45,076
Taxation - net		13,652	9,311
Cash and bank balances	15	175,069	112,179
		438,540	402,881
		1,682,515	1,700,824
EQUITY AND LIABILITIES			
EQUITY			
Share capital	16	224,888	224,888
Capital reserve	17	153,458	153,458
Revenue reserves	17	150,770	143,965
Actuarial gain / (loss) on remeasurement of	4.5	47.004	(0,4,04,0)
retirement and other service benefits	17	16,081	(24,219)
Revaluation surplus on property, plant and equipment	17	274,765	274,765
		595,074 819,962	547,969 772,857
		017,702	//2,00/
NON-CURRENT LIABILITIES	4.0		
Long-term loan Liabilities under finance lease	18 19	2,177	938
Deferred taxation - net	20	2,177	1,948
Cylinder and regulator deposits	21	386,402	374,145
		388,579	377,031
CURRENT LIABILITIES	10	25/ /20	257 /20
Current maturity of long-term loan Current maturity of liabilities under finance lease	18 19	254,439 1,567	254,439 3,002
Trade and other payables	22	91,492	179,524
Jnclaimed dividends	23	66,181	53,676
Accrued mark-up on long-term loan		60,295	60,295
CONTINUE NO COMMITMENTS	2,	473,974	550,936
CONTINGENCIES AND COMMITMENTS	24	4 (00 = 4=	4 500 00 '
		1,682,515	1,700,824

The annexed notes 1 to 45 form an integral part of these consolidated financial statements.

Chief Executive Officer Chief Financial Officer Director



Consolidated Statement of Profit or Loss

For the Year Ended June 30, 2019

	Note	2019	2018	
		(Rupees	es in '000)	
Sales - net	25	3,249,870	2,926,076	
Cost of sales	26	(3,034,515)	(2,693,563)	
Gross profit		215,355	232,513	
Administrative expenses	27	(106,575)	(108,437)	
Distribution and marketing expenses	28	(68,780)	(64,224)	
Other income	29	42,737	35,590	
Other expenses	30	(12,756)	(11,717)	
Operating profit		69,981	83,725	
Finance costs	31	(4,892)	(29,976)	
Profit before taxation		65,089	53,749	
Taxation	32	(39,150)	(34,035)	
Profit for the year		25,939	19,715	
Earnings per share - basic and diluted	33	Rs. 1.15	Rs. 0.88	

The annexed notes 1 to 45 form an integral part of these consolidated financial statements.

Chief Executive Officer Chief Financial Officer Director



Consolidated Statement of Other Comprehensive Income

For the Year Ended June 30, 2019

	2019	2018
	(Rupee	s in '000)
Profit for the year	25,939	19,715
Other comprehensive income for the year		
Items that will not be reclassified subsequently to profit or loss:		
Acturial gain / (loss) on remeasurement of retirement and other service benefits	40,300	(3,005)
Total comprehensive income for the year	66,239	16,710

The annexed notes 1 to 45 form an integral part of these consolidated financial statements.

Chief Executive Officer Chief Financial Officer Director



Consolidated Statement of Cash Flows

For the Year Ended June 30, 2019

	Note	2019	2018
		(Rupees in	n '000)
CASH FLOWS FROM OPERATING ACTIVITIES			
Cash generated from operations	37	140,343	114,479
Retirement and other service benefits		(10,288)	9,123
Finance costs paid		(4,632)	(4,621)
Taxes paid		(45,439)	(41,283)
Long-term loans - net		572	(436)
Long-term deposits - net		(21,922)	(30,853)
Cylinder and regulator deposits - net		34,488	22,131
Net cash generated from operating activities		93,123	68,540
CASH FLOWS FROM INVESTING ACTIVITIES			
Purchases of operating fixed assets	6.1	(32,543)	(14,629)
Purchase of intangible assets	7	(289)	(50,150)
Proceeds from disposal of operating fixed assets		3,765	_
Interest received		6,806	3,350
Net cash used in investing activities		(22,261)	[61,429]
CASH FLOWS FROM FINANCING ACTIVITIES			
Dividends paid		(4,475)	(5,086)
Repayment of liabilities under finance lease	19	(3,497)	(3,002)
Net cash used in financing activities		(7,972)	(8,088)
Net increase / (decrease) in cash and cash equivalents		62,890	(977)
Cash and cash equivalents at beginning of the year		112,179	113,156
Cash and cash equivalents at end of the year	15	175,069	112,179

The annexed notes 1 to 45 form an integral part of these consolidated financial statements.

Chief Executive Officer Chief Financial Officer Director



Consolidated Statement of Changes In Equity For the Year Ended June 30, 2019

					Reserves			
		Capital		Revenue				
	Issued, subscribed & paid-up Capital	Reserve on amalga- mation	General reserve	Unappro- priated profit (Ro	Actuarial (loss) / gain on remeasurement of retirement and other service benefits upees in '000)	Revaluation surplus on property, plant and equipment	Total reserves	Total equity
Balance as at June 30, 2017 - restated	224,888	153,458	90,000	56,739	(21,214)	274,765	553,748	778,636
Profit for the year	-	-	-	19,715	-	-	19,715	19,715
Other comprehensive income for the year	_	_	-	-	(3,005)	-	(3,005)	(3,005)
Total comprehensive income for the year	-	-	-	19,715	(3,005)	-	16,710	16,710
Final dividend @ Rs.1 per share	-	-	-	(22,489)	-	-	[22,489]	[22,489]
Balance as at June 30, 2018	224,888	153,458	90,000	53,965	(24,219)	274,765	547,969	772,857
Impact of initial application of IFRS 9 (note 2.5)	-	_	-	(3,034)	-	-	(3,034)	(3,034
Related deferred tax impact	-	_	-	880	-	-	880	880
	-	-	-	(2,154)	-	-	(2,154)	(2,154)
Balance as at July 01, 2018 - restated	224,888	153,458	90,000	51,811	(24,219)	274,765	545,815	770,703
Profit for the year	-	-	-	25,939	-	-	25,939	25,939
Other comprehensive income for the year	_	-	-	-	40,300	_	40,300	40,300
Total comprehensive income for the year	-	-	-	25,939	40,300	-	66,239	66,239
Final dividend @ Re.0.75 per share	-	-	-	(16,980)	-	-	(16,980)	(16,980
Balance as at June 30, 2019	224.888	153,458	90.000	60,770	16.081	274,765	595.074	819,962

The annexed notes 1 to 45 form an integral part of these consolidated financial statements.

Director

Notes to the Consolidated Financial Statements

For the Year Ended June 30, 2019

1. **LEGAL STATUS AND OPERATIONS OF THE GROUP**

The Group consists of Burshane LPG (Pakistan) Limited (note 1.1) and its subsidiary companies i.e. Burhsane Auto Gas (Private) Limited (note 1.2.1) and Burshane Trading (Private) Limited (note 1.2.2).

1.1 The Holding Company

Burshane LPG (Pakistan) Limited (the Holding Company) is a limited liability company incorporated in Pakistan and is listed on the Pakistan Stock Exchange. The registered office of the Company is situated at Suite 101, 1st Floor, Horizon Vista, Commercial Plot No. 10, Block - 4, Scheme No. 5, Clifton, Karachi.

The principal activity of the Holding Company is storing, trading and marketing of Liquefied Petroleum Gas (LPG) throughout Pakistan and trading of Low Pressure Regulators (LPR).

The Holding Company was a subsidiary of H.A.K.S. Trading (Private) Limited (HTPL). The major shareholder of HTPL was Mr. Asad Alam Niazi, Chief Executive of the holding company with 73.88% of the ordinary shares while various other shareholders held 26.12% shares. However, consequent to the approval of the scheme of arrangement for amalgamation of HTPL and the Company by the High Court of Sindh (the Court), HTPL was amalgamated with the Holding Company on February 20, 2015, as more fully explained in note 5.

1.2 **Subsidiary Companies**

- 1.2.1 Burshane Auto Gas (Private) Limited (the Subsidiary Company) was incorporated on September 26, 2014 under the repealed Companies Ordinance, 1984. The Subsidiary Company will mainly be engaged in opening and managing petrol pumps and Liquefied Petroleum Gas (LPG) outlets. The registered office of the Subsidiary Company is situated at Suit No.101, 1st Floor, Horizon Vista, Commercial - 10, Block 04, Clifton, Karachi. The Company has not commenced its operations and is in the start-up phase. The Holding Company holds 99.99% voting rights and is committed to provide financial support to the Company as and when required.
- 1.2.2 Burshane Trading (Private) Limited (BTPL) was incorporated on October 13, 2014 under the repealed Companies Ordinance, 1984, for setting up trading operations particulary in coal and other energy related products. The registered office of BTPL is situated at Suite 101, 1st Floor, Horizon Vista, Plot No. Commercial Block-4, Scheme No. 5, Clifton, Karachi. No share capital has been issued and no transactions were undertaken by BTPL during the year.
- 1.3 Geographical location and addresses of major business units of the Group are as under:

Karachi:	Purpose:
Plot No. 70, Sector 7-D, Korangi Filling Plant-1, Adjacent to Pakistan Refinery Limited, Korangi Creek	LPG Storage & filling plant
	Purpose:
Faisalabad:	Pui pose:

BASIS OF PREPARATION 2.

2.1 Statement of compliance

These consolidated financial statements have been prepared in accordance with the accounting and reporting standards as applicable in Pakistan for financial reporting. The accounting and reporting standards as applicable in Pakistan comprise of International Financial Reporting Standards (IFRS), issued by International Accounting Standard Board (IASB) and Islamic Financial Accounting Standards (IFAS) issued by the Institute of Chartered Accountants of Pakistan (ICAP), as notified under Companies Act, 2017 (the Act) and, provisions of and directives issued under the Act. Where the provisions of and directives issued under the Act differ from the IFRS standards, the provisions of and directives issued under the Act have been followed.



Notes to the Consolidated Financial Statements

For the Year Ended June 30, 2019

2.2 Basis of measurement

These consolidated financial statements have been prepared under the historical cost convention, unless otherwise specifically stated.

2.3 Basis of consolidation

These consolidated financial statements comprise the financial statements of the Holding Company and the subsidiary company as at the reporting date, here-in-after referred to as 'the Group'.

2.3.1 Subsidiaries

Subsidiaries are those entities over which the Group has control. Control is achieved when the Group is exposed, or has rights, to variable returns from its involvement with the investee and has the ability to affect those returns through its power over the investee. Specifically, the Group controls an investee if, and only if, the Group has:

- power over the investee (i.e., existing rights that give it the current ability to direct the relevant activities of the investee).
- exposure, or rights, to variable returns from its involvement with the investee.
- the ability to use its power over the investee to affect its returns.

The Holding company meets all the above conditions and hence has power over the subsidiary.

Subsidiaries are consolidated from the date on which the Group obtains control, and continue to be consolidated until the date when such control ceases. Assets, liabilities, income and expenses of a subsidiary acquired or disposed off during the year are included in the consolidated profit and loss account from the date the Group gains control until the date the Group ceases to control the subsidiary.

Identifiable assets acquired and liabilities and contingent liabilities assumed in a business combination are measured initially at their fair values at the acquisition date, irrespective of the extent of any non-controlling interest. The excess of the cost of acquisition is recorded as goodwill. If the cost of acquisition is less than fair value of the net assets of the subsidiary acquired, the difference is recognised directly in the consolidated statement of profit or loss.

After initial recognition, goodwill is measured at cost less accumulated impairment losses, if any. For the purposes of impairment testing, goodwill acquired in a business combination is, on the acquisition date, allocated to each of the Group's cash generating units that are expected to benefit from the combination. Goodwill is tested annually or whenever there is an indication of impairment exists. Impairment loss in respect of goodwill is recognised in consolidated statement of profit or loss and is not reversed in future periods.

The assets, liabilities, income and expenses of subsidiary companies are consolidated on a line by line basis and the carrying value of investments held by the Holding Company is eliminated against the subsidiaries' shareholders' equity in the consolidated financial statements.

All intra-group transactions, balances, income, expenses and unrealised gains and losses on transactions between Group companies are eliminated in full.

Burshane Auto Gas (Private) Limited (the Subsidiary Company) has same reporting period as that of the Holding Company. The accounting policies of the Subsidiary are consistent with the accounting policies of the Group.

2.4 Functional and presentation currency

These consolidated financial statements have been presented in Pakistani rupee, which is the Group's functional and presentation currency.



Notes to the Consolidated Financial Statements

For the Year Ended June 30, 2019

2.5 New standards, amendments and improvements effective during the year

The Group has adopted, wherever applicable, the following standards, amendments and improvements of International Financial Reporting Standards (IFRSs) which became effective for the current year:

IFRS 2 - Share based Payments: Classification and Measurement of Share Based Payments Transactions (Amendments)

IFRS 9 - Financial Instruments

IFRS 15 - Revenue from Contracts with Customers

IAS 40 - Investment Property: Transfers of Investment Property (Amendments)

IFRIC 22 - Foreign Currency Transactions and Advance Consideration

IAS 28 - Investments in Associates and Joint Ventures: Clarification that measuring investees at fair value through profit or loss is an investment-by-investment choice

The adoptions of the above standards, amendments and improvements of IFRS do not have any material impact on the consolidated financial statements of the Group except for IFRS 15 and IFRS 9 as described below:

IFRS 9 Financial Instruments

"IFRS 9 Financial Instruments replaces IAS 39 Financial Instruments: Recognition and Measurement bringing together all three aspects of the accounting for financial instruments: classification and measurement; impairment; and hedge accounting.

The Group has applied IFRS 9 using modified retrospective approach with initial application date of 01 July 2018 as notified by the SECP. The Group has not restated the comparative information, which continues to be reported under IAS 39.

The new accounting policy in respect of financial instruments and impairment of financial assets is stated in note 3.16 to these consolidated financial statements."

The effect of adopting IFRS 9 on the classification and carrying amounts of the financial assets at July 01, 2018 is as follows:

Impact on the statement of financial position of the Group:

Financial asset	Original category under IAS 39	New category under IFRS 9	Carrying amount under IAS 39 as at July 01, 2018	Impact of ECL in opening equity as at July 01, 2018	Carrying amount under IFRS 9 as at July 01, 2018
			(Rupees in '000) -	
Long-term loans	Loans and receivables	Amortised cost	1,466	-	1,466
Long-term deposits	Loans and receivables	Amortised cost	100,839	-	100,839
Trade debts	Loans and receivables	Amortised cost	17,654	(3,034)	14,620
Loans	Loans and receivables	Amortised cost	1,091	-	1,091
Deposits and other receivables	Loans and receivables	Amortised cost	84,185	-	84,185
Bank balances	Loans and receivables	Amortised cost	174,893	-	174,893

The nature of the impact is described below:

(a) Classification and measurement

There was no material impact to the consolidated statement of financial position resulting from the Group applying the classification and measurement requirements of IFRS 9 except for the amount as stated above.



Notes to the Consolidated Financial Statements

For the Year Ended June 30, 2019

(b) Impairment

The adoption of IFRS 9 has fundamentally changed the Group's accounting for impairment losses for financial assets by replacing IAS 39's incurred loss approach with a forward-looking expected credit loss (ECL) approach.

Upon adoption of IFRS 9, the Group Company recognised impairment on the Company's trade debts of Rs. 3.034 million, which resulted in a decrease in retained earnings by the same amount as at 01 July 2018. The information about the ECL on the Group's financial assets is disclosed in note 3.16 to these consolidated financial statements.

IFRS 15 Revenue from Contracts with Customers

IFRS 15 supersedes IAS 11 Construction Contracts, IAS 18 Revenue and related Interpretations and it applies, with limited exceptions, to all revenue arising from contracts with customers. IFRS 15 establishes a five-step model to account for revenue arising from contracts with customers and requires that revenue be recognised at an amount that reflects the consideration to which an entity expects to be entitled in exchange for transferring goods or services to a customer.

IFRS 15 requires entities to exercise judgement, taking into consideration all of the relevant facts and circumstances when applying each step of the model to contracts with their customers. The standard also specifies the accounting for the incremental costs of obtaining a contract and the costs directly related to fulfilling a contract.

The Group has applied IFRS 15 using modified retrospective approach with initial application date of July 01, 2018 as notified by the Securities and Exchange Commission of Pakistan (SECP). Based on management's assessment of the contractual arrangements with customers, the adoption of IFRS 15 does not have any impact on the consolidated financial statements of the Group. Hence, no cumulative adjustment amounts have been recognised to adjust the opening retained earnings as at July 01, 2018. Accordingly, the information presented for previous years has not been restated, as previously reported, under IAS 18 and related interpretations.

The new accounting policy in respect of revenue recognition is stated in note 3.17 to these consolidated financial statements.

Standards, amendments and improvements to IFRSs that are not yet effective

The following standards, amendments and improvements with respect to the IFRSs as applicable in Pakistan would be effective from the dates mentioned below against the respective standard or interpretation:

Standard or Interpretation	(annual periods beginning on or after)
IFRS 3 - Definition of a Business (Amendments)	01 January 2020
IFRS 3 - Business Combinations: Previously held interests in a joint operation	01 January 2019
IFRS 9 - Prepayment Features with Negative Compensation (Amendments)	01 January 2019
IFRS 10 / IAS 28 - consolidated Financial Statements and IAS 28 Investment in Associates and Joint Ventures - Sale or Contribution of Assets between an Investor and its Associate or Joint Venture (Amendment)	Not yet finalised
IFRS 11 - Joint Arrangements: Previously held interests in a joint operation	01 January 2019
IFRS 16 - Leases	01 January 2019
IAS 1 / IAS 8 - Definition of Material (Amendments)	01 January 2020
IAS 12 - Income Taxes: Income tax consequences of payments on financial instruments classified as equity	01 January 2019
IAS 19 - Plan Amendment, Curtailment or Settlement (Amendments)	01 January 2019
IAS 23 - Borrowing Costs - Borrowing costs eligible for capitalisation	01 January 2019
IAS 28 - Long-term Interests in Associates and Joint Ventures (Amendments)	01 January 2019
IFRIC 23 - Uncertainty over Income Tax Treatments	01 January 2019



Effective date

Notes to the Consolidated Financial Statements

For the Year Ended June 30, 2019

The above standards and amendments, where applicable, are not expected to have any material impact on the Group's consolidated financial statements in the period of initial application, except for IFRS 16 - 'Leases'. The management of the Group is currently evaluating the impact of this standard on the consolidated financial statements.

In addition to the above standards, amendments and improvements to various IFRSs have also been issued by the IASB in December 2017. Such improvements are generally effective for accounting periods beginning on or after 01 January 2019 respectively. The Group expects that such improvements to the standards will not have any material impact on the Group's consolidated financial statements in the period of initial application.

The IASB has also issued the revised Conceptual Framework for Financial Reporting (the Conceptual Framework) in March 2018 which is effective for annual periods beginning on or after 1 January 2020 for preparers of financial statements who develop accounting policies based on the Conceptual Framework. The revised Conceptual Framework is not a standard, and none of the concepts override those in any standard or any requirements in a standard. The purpose of the Conceptual Framework is to assist IASB in developing standards, to help preparers develop consistent accounting policies if there is no applicable standard in place and to assist all parties to understand and interpret the standards.

Further, following new standards have been issued by IASB which are yet to be notified by the SECP for the purpose of applicability in Pakistan. The management of the Group expects that below new standards will not have any material impact on the consolidated financial statements in the period of initial application.

Standard

IFRS 1 - First time adoption of IFRSs

IFRS 14 - Regulatory Deferral Accounts

IFRS 17 - Insurance Contracts

IASB Effective date (annual periods beginning on or after)

January 01, 2004 January 01, 2016 January 01, 2021

SUMMARY OF SIGNIFICANT ACCOUNTING POLICIES 3

The principal accounting policies applied in the preparation of these consolidated financial statements are set out below. These policies have been consistently applied to all years presented, unless otherwise stated.

3.1 Property, plant and equipment

3.1.1 Operating fixed assets

Owned

These are stated at cost less accumulated depreciation and accumulated impairment losses if any, except for freehold land and leasehold land, which are stated at revalued amount.

Depreciation is charged to consolidated statement of profit or loss using straight-line method whereby the cost of an asset is allocated over its estimated useful life at the rates given in note 6.1. Depreciation on additions is charged from the month in which the asset is available for use, while no depreciation is charged in the month in which the asset is disposed off. The residual values, useful lives and depreciation method are reviewed and adjusted, if appropriate, at each reporting date.

Subsequent costs are included in the assets' carrying amount or recognised as a separate asset, as appropriate, only when it is probable that future economic benefits associated with the item will flow to the Group and the cost of the item can be measured reliably. The carrying amount of the replaced part is derecognised. Maintenance and normal repairs are charged to consolidated statement of profit or loss as and when incurred.

The gain or loss on disposal or retirement of an asset represented by the difference between the sale proceeds and the carrying amount of the asset is recognised as an income or expense in the consolidated statement of profit or loss in the period of disposal.



Notes to the Consolidated Financial Statements

For the Year Ended June 30, 2019

A revaluation surplus is recorded in consolidated statement of other comprehensive income (OCI) and credited to the asset revaluation surplus in equity. However, the increase is recorded in the consolidated statement of profit or loss to the extent it reverses a revaluation deficit of the same asset previously. A decrease as a result of revaluation is recognised in the consolidated statement of profit or loss however, a decrease is recorded in consolidated statement of other comprehensive income to the extent of any credit balance entry in revaluation surplus in respect of same asset.

Leased

Leases of property, plant and equipment, where the Group has substantially all the risks and rewards of ownership, are classified as finance lease. Upon initial recognition, the leased asset is measured at an amount equal to the lower of its fair value and present value of minimum lease payments. Outstanding obligations under the lease less finance cost allocated to future periods are shown as a liability.

Leased assets are depreciated over the shorter of the lease term and their useful lives unless it is reasonably certain that the Group will obtain ownership by the end of the lease term.

Finance cost under lease agreements are allocated to the period of the lease term so as to produce a constant periodic rate of finance cost on the remaining balance of principal liability for each period.

3.1.2 Capital work-in-progress

Capital work-in-progress is stated at cost less accumulated impairment losses, if any. It consists of expenditure incurred in respect of tangible assets in the course of their construction and installation, including financial charges on borrowings, if any, for financing the project until such projects are completed or become operational. Transfers are made to relevant asset category as and when assets are available for use.

3.2 Intangible assets

An intangible asset is recognised if it is probable that the future economic benefits attributable to the asset will flow to the Group and that the cost of such asset can also be measured reliably.

i) Software

Costs that are directly associated with identifiable computer software and have probable economic benefits exceeding one year, are recognised as an intangible asset. Costs include the purchase cost of software, implementation cost and related overhead cost. Intangible assets acquired separately are measured on initial recognition at cost. Following initial recognition, intangible assets are carried at cost less accumulated amortisation and any accumulated impairment losses thereon.

Expenditure which enhances or extends the performance of computer software beyond its original specification and useful life is recognised as a capital improvement and added to the original cost of the software.

ii) Goodwill

This represents excess of cost of acquisition over fair value of the identifiable assets and liabilities of the Group at the time of acquisition by HTPL.

Goodwill on acquisition is not amortised but tested annually for impairment and carried at cost less accumulated impairment losses, if any.

iii) Trademarks

This represents separately acquired trade marks with indefinite useful life. These are stated at cost less accumulated impairment losses, if any. Carrying amounts of trademarks are subject to impairment review at each reporting date.

Intangible assets, where applicable, are amortised from the month when such assets are available for use on straight line method whereby the cost of an intangible asset is allocated over its estimated useful life, at the rates given in note 7.

The useful life of intangible assets are reviewed at each reporting date to determine whether events and circumstances continue to support an indefinite useful life assessment for the asset.



Notes to the Consolidated Financial Statements

For the Year Ended June 30, 2019

3.3 Stores and spares

Stores and spares to be consumed in the ordinary course of business are valued at cost less impairment loss, if any, except for those in transit, if any, which are stated at cost. Cost comprises of invoice value plus other direct costs incurred thereon. Provision is made for slow moving and obsolete items wherever necessary and is recognised in the consolidated statement of profit or loss.

3.4 Stock-in-trade

Stock-in-trade is valued at the lower of cost and net realisable value (NRV). Cost is determined using the weighted average method for both Liquefied Petroleum Gas (LPG) and Low Pressure Regulators (LPR). Items in transit are valued at cost comprising invoice value plus other charges incurred thereon.

Net realisable value signifies the estimated selling price in the ordinary course of business, less estimated costs necessary to make the sale.

3.5 Trade debts and other receivables

Trade debts and other receivables are stated initially at fair value and subsequently measured at amortised cost using the effective interest rate method less provision for expected credit losses, if any. Allowance for expected credit losses is based on lifetime ECLs that result from all possible default events over the expected life of the trade debts and other receivables. Trade debts and other receivables are written-off when considered irrecoverable.

3.6 Cash and cash equivalents

Cash and cash equivalents include cash in hand, cash with banks on current, collection, deposit and saving accounts.

3.7 Retirement and other service benefits

3.7.1 Defined benefit plans

The Group Company operates:

- an approved defined benefit gratuity scheme for all permanent employees and non management employees. The scheme provides for a graduated scale of benefits dependent on the length of service of the employee on terminal date, subject to the completion of minimum qualifying period of service. Gratuity is based on employee's last drawn salary; and
- an approved defined benefit pension scheme for management staff. The scheme provides pension based on the employees' last drawn salary subject to the completion of minimum qualifying period of service. Pensions are payable for life and thereafter to surviving spouses and / or dependent children.

Both the above schemes are funded and contributions to them are made monthly on the basis of actuarial valuation and in line with the provisions of the Income Tax Ordinance, 2001. The gratuity and pension funds are governed under the Trust Act, 1882, Trust Deed and Rules of Fund, repealed Companies Ordinance, 1984, the Income Tax Ordinance, 2001 and the Income Tax Rules, 2002. Responsibility for governance of plan, including investment decisions and contribution schedule lie with the Board of Trustees of the Funds. Further, monthly contributions are made by employees in the defined benefit pension fund at the rate of 1.4% and 1.72% according to their job grades. Actuarial valuations of these schemes are carried out at appropriate regular intervals.

3.7.2 Defined contribution plan

The Group operates a recognised contributory provident fund for all permanent employees. Equal monthly contributions are made, both by the Group and the employees at the rate of 4.25% per annum of the basic salary and 10% per annum of the basic salary for management and non-management employees, respectively.



Notes to the Consolidated Financial Statements

For the Year Ended June 30, 2019

3.8 Loans and borrowings

Loans and borrowings are initially recognised at fair value, net of transaction costs incurred. Loan and borrowings are subsequently stated at amortised cost using the effective interest rate method.

Loans and borrowings are classified as current liabilities, unless the Group has an unconditional right to defer the settlement of the liability for at least twelve months after the reporting date.

3.9 Trade and other payables

These are stated initially at fair value and subsequently measured at amortised cost using the effective interest rate method. Exchange gains and losses arising in respect of liabilities in foreign currency are added to the carrying amount of the respective liability.

3.10 Provisions

Provisions are recognised when the Group has a present legal or constructive obligation as a result of a past event and it is probable that an outflow of resources will be required to settle the obligation and a reliable estimate can be made of the amount of the obligation. Provisions are reviewed at each reporting date and adjusted to reflect current best estimate.

3.11 Taxation

3.11.1 Current

Provision for current taxation is based on taxable income at the current rates of taxation after taking into account tax credits and rebates available, if any, or Minimum Tax on Turnover or Alternate Corporate Tax, whichever is higher in accordance with the provisions of Income Tax Ordinance, 2001.

3.11.2 Deferred

Deferred tax is recognized using the balance sheet approach, on all temporary differences arising at the reporting date between the tax base of asset and liabilities and their carrying amounts for financial reporting purposes.

Deferred tax liabilities are recognised for all taxable temporary differences. Deferred tax asset are recognized for all deductible temporary differences to the extent that it is probable that the future taxable profits will be available against which the asset may be utilised. Deferred tax asset are reduced to the extent that it is no longer probable that the related tax benefit will be realised.

The carrying amount of deferred tax asset is reviewed at each reporting date and reduced to the extent that it is no longer probable that sufficient taxable profits will be available to allow all or part of the deferred tax asset to be recognised. Unrecognised deferred tax assets are reassessed at each reporting date and are recognised to the extent that it has become probable that future taxable profit will allow deferred tax asset to be recovered.

Deferred tax assets and liabilities are measured at the tax rates that are expected to apply to the period when the asset is realised or the liability is settled, based on the tax rates (and tax laws) that have been enacted or substantively enacted at the reporting date.

3.12 Foreign currencies

Transactions in foreign currencies are translated into functional currency (Pakistani Rupees) using exchange rates approximating those ruling at the dates of the transactions. Monetary assets and liabilities in foreign currencies are translated into Pakistani Rupees at the rates of exchange prevailing at the reporting date. Exchange gains and losses resulting from the settlement of foreign currency transactions and translation of monetary assets and liabilities at the rates prevailing at the reporting date are included in the consolidated statement of profit or loss. Non-monetary items that are measured in terms of a historical cost in foreign currency are not re-translated.



Notes to the Consolidated Financial Statements

For the Year Ended June 30, 2019

3.13 **Borrowing costs**

Borrowing costs are recognised as an expense in the period in which these are incurred except where such costs are directly attributable to the acquisition, construction or production of a qualifying asset, in which case such costs are capitalised as part of the cost of that asset.

3.14 Dividend and appropriation to reserves

Dividend and appropriation to reserves are recognised in the financial statements in the period in which these are approved.

3.15 Earnings per share

The Group presents basic and diluted earnings per share (EPS) data for its ordinary shares. Basic EPS is calculated by dividing the profit or loss attributable to ordinary shareholders of the Group by the weighted average number of ordinary shares outstanding during the year. Diluted EPS is determined by adjusting the profit or loss attributable to ordinary shareholders and the weighted average number of ordinary shares outstanding for the effects of all dilutive potential ordinary shares, if any.

3.16 Financial instruments

A financial instrument is any contract that gives rise to a financial asset of one entity and a financial liability or equity instrument of another entity.

i) Financial assets

Initial recognition and measurement

Under IFRS 9, on initial recognition, a financial asset is classified as measured at: amortised cost; Fair Value through Other Comprehensive Income (FVOCI) or Fair Value through Profit or Loss (FVTPL).

The classification of financial assets under IFRS 9 is generally based on the business model in which a financial asset is managed and its contractual cash flow characteristics."

A financial asset is measured at amortised cost if it meets both of the following conditions and is not designated as at FVTPL:

- it is held within a business model whose objective is to hold assets to collect contractual cash flows; and
- its contractual terms give rise on specified dates to cash flows that are solely payments of principal and interest on the principal amount outstanding.

A debt instrument is measured at FVOCI if it meets both of the following conditions and is not designated as at FVTPL:

- it is held within a business model whose objective is achieved by both collecting contractual cash flows and selling financial assets; and
- its contractual terms give rise on specified dates to cash flows that are solely payments of principal and interest on the principal amount outstanding.

On initial recognition of a debt instrument that is not held for trading, the Group may irrevocably elect to present subsequent changes in the investment's fair value in OCI. This election is made on an investment-by-investment basis.

All financial assets not classified as measured at amortised cost or FVOCI as described above are measured at FVTPL. This includes all derivative financial assets. On initial recognition, the Group may irrevocably designate a financial asset that otherwise meets the requirements to be measured at amortised cost or at FVOCI as at FVTPL if doing so eliminates or significantly reduces an accounting mismatch that would otherwise arise.



Notes to the Consolidated Financial Statements

For the Year Ended June 30, 2019

A financial asset (unless it is a trade receivable without a significant financing component that is initially measured at the transaction price, determined under IFRS 15) is initially measured at fair value plus, for an item not at FVTPL, transaction costs that are directly attributable to its acquisition.

Subsequent measurement

For purposes of subsequent measurement, financial assets are classified in four categories:

- Financial assets at FVTPL The Group has not designated any financial asset as fair value through profit or loss;
- Financial assets at amortised cost The Group subsequently measures financial assets at amortised cost using Effective Interest Rate (EIR) method and are subject to impairment. Gains and losses are recognised in the consolidated statement of profit or loss when the asset is derecognised, modified or impaired;
- Debt instruments at FVOCI The Group has not designated any financial asset at fair value through OCI with / without recycling of cumulative gains and losses; and upon derecognition.

Derecognition

A financial asset (or, where applicable, a part of a financial asset or part of a Group of similar financial assets) is primarily derecognised (i.e., removed from the Group's consolidated statement of financial position) when:

- The rights to receive cash flows from the asset have expired; or
- The Group has transferred its rights to receive cash flows from the asset or has assumed an obligation to pay the received cash flows in full without material delay to a third party under a 'pass-through' arrangement; and either (a) the Group has transferred substantially all the risks and rewards of the asset, or (b) the Group has neither transferred nor retained substantially all the risks and rewards of the asset, but has transferred control of the asset.

When the Group has transferred its rights to receive cash flows from an asset or has entered into a pass-through arrangement, it evaluates if, and to what extent, it has retained the risks and rewards of ownership. When it has neither transferred nor retained substantially all of the risks and rewards of the asset, nor transferred control of the asset, the Group continues to recognise the transferred asset to the extent of its continuing involvement. In that case, the Group also recognises an associated liability. The transferred asset and the associated liability are measured on a basis that reflects the rights and obligations that the Group has retained.

Continuing involvement that takes the form of a guarantee over the transferred asset is measured at the lower of the original carrying amount of the asset and the maximum amount of consideration that the Group could be required to repay.

Impairment / expected credit losses on financial assets

The Group recognises an allowance for expected credit losses ("ECL") for all debt instruments not held at fair value through profit or loss. ECLs are based on the difference between the contractual cash flows due in accordance with the contract and all the cash flows that the Group expects to receive. The shortfall is then discounted at an approximation to the asset's original effective interest rate.

The Group considers a financial asset in default when contractual payments are 180 days past due. However, in certain cases, the Group may also consider a financial asset to be in default when internal or external information indicates that the Group is unlikely to receive the outstanding contractual amounts in full before taking into account any credit enhancements held by the Group. A financial asset is written off when there is no reasonable expectation of recovering the contractual cash flows.

The Group uses the standard's simplified approach and calculates ECL based on life-time ECL on its financial assets. The Group has established a provision matrix that is based on the Group's historical credit loss experience, adjusted for forward-looking factors specific to the financial assets and the economic environment. The assessment of the correlation between historical observed default rates, forecast economic conditions and ECL is a significant estimate. The amount of ECL is sensitive to changes in circumstances and of forecast economic conditions. The Group's historical credit loss experience and forecast of economic conditions may also not be representative of customer's actual default in the future. The expected credit losses are recognised in the consolidated statement of profit or loss.



Notes to the Consolidated Financial Statements

For the Year Ended June 30, 2019

ii) Financial liabilities

Financial liabilities are classified, at initial recognition, as financial liabilities at fair value through profit or loss, loans and borrowings, payables, or as derivatives designated as hedging instruments in an effective hedge, as appropriate.

All financial liabilities are recognised initially at fair value and, in the case of loans and borrowings and payables, net of directly attributable transaction costs.

The Group financial liabilities include long-term loan, accrued mark-up on long-term loan, liabilities under finance lease, cylinder and regulator deposits, trade and other payables and loan from subsidiary company."

Financial liabilities at fair value through profit or loss

Financial liabilities at fair value through profit or loss include financial liabilities held for trading and financial liabilities designated upon initial recognition as at fair value through profit or loss. Gains or losses on liabilities held for trading are recognised in the consolidated statement of profit or loss. Financial liabilities designated upon initial recognition at fair value through profit or loss are designated at the initial date of recognition, and only if the criteria in IFRS 9 are satisfied. The Group has not designated any financial liability as fair value through profit or loss.

Loans and borrowings

This is the category most relevant to the Group. After initial recognition, interest-bearing loans and borrowings are subsequently measured at amortised cost using the EIR method. Gains and losses are recognised in profit or loss when the liabilities are derecognised as well as through the EIR amortisation process.

Amortised cost is calculated by taking into account any discount or premium on acquisition and fees or costs that are an integral part of the EIR. The EIR amortisation is included as finance costs in the consolidated statement of profit or loss. This category generally applies to interest-bearing loans and borrowings and trade and other payables.

Derecognition

A financial liability is derecognised when the obligation under the liability is discharged or cancelled or expires. When an existing financial liability is replaced by another from the same lender on substantially different terms, or the terms of an existing liability are substantially modified, such an exchange or modification is treated as the derecognition of the original liability and the recognition of a new liability. The difference in the respective carrying amounts is recognised in the consolidated statement of profit or loss.

iii) Offsetting of financial instruments

Financial assets and financial liabilities are offset and the net amount is reported in the consolidated statement of financial position if there is a currently enforceable legal right to offset the recognised amounts and there is an intention to settle on a net basis, to realise the assets and settle the liabilities simultaneously.

3.17 Revenue from contracts with customers

The Holding Company is in the business of storing, marketing and trading of Liquefied Petroleum Gas (LPG) throughout Pakistan and trading of Low Pressure Regulators (LPR). Revenue from contracts with customers is recognised when control of the goods is transferred to the customer at an amount that reflects the consideration to which the Group expects to be entitled in exchange for those goods. The Group has generally concluded that it is the principal in its revenue arrangements because it typically controls the goods or services before transferring them to the customer.

The Holding Company considers whether there are other promises in the contract that are separate performance obligations to which a portion of the transaction price needs to be allocated. In determining the transaction price for the sale of goods, the Holding Company considers the effects of variable consideration, the existence of significant financing components, non-cash consideration, and consideration payable to the customer (if any).



Notes to the Consolidated Financial Statements

For the Year Ended June 30, 2019

Performance obligations

Information about the Holding Company performance obligations are summarised below:

Sale of LPG and LPR

The performance obligation is satisfied upon delivery of LPG and LPR at LPG pump stations. Payment is generally due at the time of delivery. The revenue from sale of these products is recognised at the point in time when control of the asset is transferred to the customer i.e. on delivery of products.

Others

- Return on saving account is recorded using effective interest rate method.
- Other revenues including recovery of storage and handling charges and rental income from storage tank are accounted for on accrual basis.
- Income from dividend, if any, is recognised when right to receive dividend is established.

The Group recognises an account receivable when the performance obligations have been met, recognising the corresponding revenue. Moreover, the consideration received before satisfying the performance obligations are recognised as advances from customer.

Following accounting policies were effective for the period ended on or before June 30, 2018

3.18 Financial instruments

3.18.1 Financial assets

The Group classifies its financial assets at initial recognition in the following categories depending on the nature and purpose for which the financial assets were acquired:

(a) At fair value through profit or loss

Financial assets at fair value through profit or loss are financial assets held for trading and financial assets designated upon initial recognition as at fair value through profit or loss. A financial asset is classified as held for trading if acquired principally for the purpose of selling in the short term. Assets in this category are classified as current assets.

(b) Loans and receivables

Loans and receivables are non-derivative financial assets with fixed or determinable payments that are not quoted in an active market. They are included in current assets, except those having maturities greater than twelve months after the reporting date, which are classified as non-current assets. Loans and receivables comprise trade debts, loans, advances, deposits, interest accrued, other receivables and cash and bank balances.

(c) Available-for-sale

Available-for-sale financial assets are non-derivatives that are either designated investments in this category or not classified in any of the other categories. They are included in non-current assets unless these mature or the management intends to dispose off the investments within twelve months from the reporting date.



Notes to the Consolidated Financial Statements

For the Year Ended June 30, 2019

(d) Held-to-maturity

Financial assets with fixed or determinable payments and fixed maturity, where management has positive intention and ability to hold till maturity are classified as held-to-maturity.

All financial assets are recognised at the time when the Group becomes a party to the contractual provisions of the instrument. Regular way purchases and sales of investments are recognised and derecognised on trade date (the date on which the Group commits to purchase or sell the asset). Financial assets are initially recognised at fair value plus transaction costs except for financial assets at fair value through profit or loss. Financial assets carried at fair value through profit or loss are initially recognised at fair value and transaction costs are expensed in the consolidated statement of profit or loss. Financial assets are derecognised when the rights to receive cash flows from the assets have expired or have been transferred and the Group has transferred substantially all the risks and rewards of ownership. Available-for-sale financial assets and financial assets at fair value through profit or loss are subsequently carried at fair value. Loans and receivables are carried at amortised cost using the effective interest rate method.

The Group assesses at each reporting date whether there is objective evidence that any investment is impaired. If any such evidence exists for available-for-sale financial assets, the cumulative loss that had been recognised in other comprehensive income shall be reclassified from equity to consolidated statement of profit or loss as a reclassification adjustment. Impairment losses recognised in the consolidated statement of profit or loss account on equity instruments classified as available-for-sale are not reversed through consolidated statement of profit or loss account.

3.18.2 Financial liabilities

All financial liabilities are recognised at the time when the Group becomes a party to the contractual provisions of the instrument. Financial liabilities are recognised initially at fair value less any directly attributable transaction cost. Subsequent to initial recognition, these are measured at amortised cost using the effective interest rate

A financial liability is derecognised when the obligation under the liability is discharged or cancelled or expired. Where an existing financial liability is replaced by another from the same lender on substantially different terms, or the terms of an existing liability are substantially modified, such an exchange or modification is treated as a derecognition of the original liability and the recognition of a new liability, and the difference in respective carrying amounts is recognised in the consolidated statement of profit or loss.

3.18.3 Offsetting of financial assets and financial liabilities

A financial asset and a financial liability are offset and the net amount is reported in the reporting date if the Group has a legally enforceable right to set-off the recognised amounts and intends either to settle on a net basis or to realise the asset and settle the liability simultaneously.

3.19 Revenue recognition

Revenue is recognised to the extent it is probable that the economic benefits will flow to the Group and the revenue can be measured reliably. Revenue is measured at the fair value of the consideration received or receivable and is recognised on the following basis:

- Sales are recorded at the time of delivery to the distributors and direct customers.
- Return on saving account is recorded using effective interest rate method.
- Income from dividend, if any, is recognised when right to receive dividend is established.
- Other revenues including recovery of storage and handling charges and rental income from storage tank are accounted for on accrual basis.



Notes to the Consolidated Financial Statements

For the Year Ended June 30, 2019

4. SIGNIFICANT ACCOUNTING ESTIMATES AND JUDGEMENTS

The preparation of financial statements in conformity with approved accounting standards requires the use of certain critical accounting estimates. It also requires management to exercise its judgment in the process of applying the Group's accounting policies. Estimates and judgments are continually evaluated and are based on historical experience and other factors, including expectations of future events that are believed to be reasonable under the circumstances. Revisions to accounting estimates are recognised in the period in which the estimate is revised and in any future periods affected. In the process of applying the Group's accounting policies, management has made the following estimates and judgments which are significant to the consolidated financial statements:

4.1 Property, plant and equipment

The Group reviews appropriateness of the rates of depreciation, useful lives and residual values used in the calculation of depreciation. Further where applicable, an estimate of recoverable amount of assets is made for possible impairment on an annual basis.

4.2 Intangible assets

The Group reviews appropriateness of the rate of amortisation and useful life used in the calculation for amortisation. Further where applicable, an estimate of recoverable amount of assets is made for possible impairment on an annual basis.

4.3 Taxation

In making the estimates for current income taxes payable by the Group, the management considers the applicable laws and the decisions / judgements of appellate authorities on certain issues in the past. Accordingly, the recognition of deferred tax is also made, taking into account these judgements and the best estimates of future results of operations of the Group.

4.4 Provision for retirement and other service benefits

The present value of these obligations depends on a number of factors that are determined on actuarial basis using a number of assumptions. Any changes in these assumptions will impact the carrying amount of these obligations. The present values of these obligations and the underlying assumptions are disclosed in note 35.



Notes to the Consolidated Financial Statements

For the Year Ended June 30. 2019

AMALGAMATION WITH HOLDING COMPANY

Effective February 20, 2015, the Holding Company went through the scheme of amalgamation (the Scheme) with HTPL consequent to the approval of the Scheme by the High Court of Sindh.

According to the Scheme, 0.31 ordinary shares of the Holding Company, with a face value of Rs. 10 each, were offered to the shareholders of HTPL for every one share held of HTPL, with a face value of Rs. 10 each. As per the Scheme, the Holding Company is required to allot new shares to the shareholders of HTPL. Upon allotment of new shares, old shares of the Holding Company, held by HTPL, shall stand cancelled and simultaneously HTPL shall stand dissolved without being wound up. Further, the cancellation of old shares and issuance of new shares, as per the swap ratio, will result in reduction of 151,154 shares of the Holding Company. The Holding Company is in the process of completing the legal formalities for issuance of new shares.

As a result of the Scheme, the assets and liabilities of HTPL were amalgamated with the assets and liabilities of the Holding Company based on the fair values as of February 19, 2015. The summary of assets and liabilities of HTPL amalgamated as above, is as under:

	Operating fixed assets	6.1	732,090	742,636
6.	PROPERTY, PLANT AND EQUIPMENT			
			(Rupees	in '000)
		Note	2019	2018
_				347,407
	Reserve on amalgamation			151,946 347,407
	Revaluation surplus on property, plant and equipment			269,138
	Represented by: Unappropriated loss			(73,677)
_	Net assets			347,407
				465,264
	Accrued mark-up on long-term loan			17,508
	Trade and other payables Short-term loans			2,247 30,646
	Deferred taxation			14,863
	Liabilities Long-term loan - secured			400,000
				812,671
	Cash and bank balances			51
	Property, plant and equipment			559,529
	Assets Goodwill			253,091
			(R	upees in '000)
			i cbi c	ial y 17, 2015



Fair value as of February 19, 2015

Notes to the Consolidated Financial Statements

For the Year Ended June 30, 2019

6.1 Operating fixed assets

1		20		0.1	
Ju	ne	Jι	J. Z	U	ľ

					Julie 30	J, ZU17				
		Cost / Revalue	ed Amount*		Accumulated Depreciation				Net Boo	k value
	As at July 01, 2018	Additions	Disposals	As at June 30, 2019	As at July 01, 2018 (Rupees in	Charge for the year (note 6.1.2)	Disposals	As at June 30, 2019	As at June 30, 2019	Rate of depreciation
Owned										
Freehold land*	15,000	-	-	15,000	_	_	-	-	15,000	Nil
Leasehold land*	509,138	-	-	509,138	-	-	-	-	509,138	Nil
Buildings on leasehold land	83,294	-	-	83,294	55,859	2,304	-	58,163	25,131	5%
Plant and machinery	64,350	1,754	-	66,104	51,943	1,402	-	53,345	12,759	5%
Furniture, fittings, electrical										
and other equipment	80,424	525	(99)	80,850	72,010	1,707	(74)	73,643	7,207	10%-15%
Vehicles	58,655	553	(1,639)	57,569	58,195	935	(1,639)	57,491	78	20%-25%
Tanks, pipelines and fittings	96,021	-	(2,593)	93,428	65,325	9,602	-	74,927	18,501	10%
Fire fighting equipment	21,069	108	-	21,177	17,581	999	-	18,580	2,597	15%
Cylinders and regulators										
(note 6.1.3)	591,751	24,381	-	616,132	461,173	21,402	(2,593)	479,982	136,150	10%
Office equipment	4,715	19	-	4,734	4,245	87	-	4,332	402	15%
Computers and related										
accessories	17,503	390	(428)	17,465	16,816	524	(376)	16,964	501	33.33%
Leased										
Vehicles	23,738	4,813	-	28,551	19,875	4,050	-	23,925	4,626	25%
	1,565,658	32,543	(4,759)	1,593,442	823,022	43,012	(4,682)	861,352	732,090	

June	311	201	0
Julic	JU,	4U I	U

					54110 01	,				
		Cost / Revalue	ed Amount*		Accumulated Depreciation				Net Book value	
	As at July 01, 2017	Additions	Disposals	As at June 30, 2018	As at July 01, 2017 (Rupees in	Charge for the year (note 6.1.2) '000)	Disposals	As at June 30, 2018	As at June 30, 2018	Rate of depreciatio
Owned										
Freehold land*	15,000	-	-	15,000	-	-	-	-	15,000	Nil
Leasehold land*	509,138	-	-	509,138	-	-	-	-	509,138	Nil
Buildings on leasehold land	83,294	-	-	83,294	53,548	2,311	-	55,859	27,435	5%
Plant and machinery	63,776	574	-	64,350	50,630	1,313	-	51,943	12,407	5%
Furniture, fittings, electrical										
and other equipment	80,232	192	-	80,424	70,240	1,770	-	72,010	8,414	10%-15%
Vehicles	58,561	94	-	58,655	57,749	446	-	58,195	460	20%-25%
Tanks, pipelines and fittings	96,021	-	-	96,021	61,896	3,429	-	65,325	30,696	10%
Fire fighting equipment	20,970	99	-	21,069	16,592	989	-	17,581	3,488	15%
Cylinders and regulators										
(note 6.1.3)	578,423	13,328	-	591,751	447,511	13,662	-	461,173	130,578	10%
Office equipment	4,715	-	-	4,715	4,160	85	-	4,245	470	15%
Computers and related										
accessories	17,161	342	-	17,503	16,537	279	-	16,816	687	33.33%
Leased										
Vehicles	23,738	-	-	23,738	13,940	5,935	-	19,875	3,863	25%
	1.551.029	14.629	-	1.565.658	792.803	30.219	-	823.022	742.636	



Notes to the Consolidated Financial Statements

For the Year Ended June 30, 2019

- 6.1.1 As at June 30, 2019, property, plant and equipment having cost of Rs. 574.662 million (2018: Rs. 552.535 million) are fully depreciated.
- **6.1.2** The depreciation charge for the year has been allocated as follows:

	Note	2019	2018
		(Rupees	s in '000)
Cost of sales Administrative expenses Distribution and marketing expenses	26 27 28	15,349 6,205 21,458	6,104 10,342 13,773
		43,012	30,219

- **6.1.3** These are in custody of distributors / customers owing to the nature of business of the Holding Company. The particulars of these assets have not been disclosed due to several number of customers.
- 6.1.4 The Holding Company's freehold land and leasehold land was revalued on June 15, 2015 by M/s. Consultancy Support and Services and Harvestor Services (Private) Limited, respectively. Had the revaluation not been carried out, the carrying value of freehold land and leasehold land would have been lower by Rs. 5.627 million (2018: Rs. 5.627 million) and Rs. 266.097 million (2018: Rs. 266.097 million), respectively.
- **6.1.5** The forced sales value as per the revaluation report as of June 15, 2015 is as follows:

Class of asset	Rupees in '000
Freehold land	13,500
Leasehold land	462,000

6.1.6 Particulars of immovable assets of the Company are as follows:

Particulars	Usage of property	Address	Covered Area (Sq. ft.)
Freehold land	For future business expansion	Chak No. 245, Near Railway Station, Abbaspur, Faisalabad	104,544
Leasehold land	For future business expansion	Commercial - cum- Residential Land Deh Okewari, Shahrah - e - Faisal Survey # 47	107,811
Leasehold land	For future business expansion	Commercial - cum- Residential Land Deh Okewari, Shahrah - e - Faisal Survey # 74	40,293
Building on leasehold land	Plant site	Plot No. 70, Sector 7-D,Korangi Filling Plant-1, Adjacent to Pakistan Refinery Limited, Korangi Creek, Karachi	9,710
Building on leasehold land	Plant site	LPG Storage & Filling Plant, Near Railway Station, Abbaspur, Faisalabad	6,380

6.1.7 In the current and previous year, there were no disposal of fixed assets with an aggregate book value exceeding amount of Rs. 5 million, hence no disposal to report.



Notes to the Consolidated Financial Statements

For the Year Ended June 30, 2019

7. INTANGIBLE ASSETS

		Cost		Accı	umulated Amortisa	tion	Net Boo	k Value
	As at July 01, 2018	Additions	A at June 30, 2019	As at July 01, 2018 (Rupe	Charge for the year (note 7.6) ees in '000)	As at June 30, 2019	at June 30, 2019	Rate of amortisation
Goodwill (note 7.1)	253,091	-	253,091	-	-	-	253,091	Nil
Computer software	4,569	289	4,858	4,569	14	4,583	275	20%
Rights under supply contracts (notes 7.2, 7.3 & 7.4)	394,856	-	394,856	203,545	65,047	268,592	126,264	7.14%-33%
Trademarks (note 7.1 & 7.5)	8,600	-	8,600	-	-	-	8,600	Nil
2019	661,116	289	661,405	208,114	65,061	273,175	388,230	

		Cost		Accı	ımulated Amortisa	tion	Net Book Value	
	As at July 01, 2017	Additions	A at June 30, 2018	As at July 01, 2017 (Rupe	Charge for the year (note 7.6) es in '000)	As at June 30, 2018	at June 30, 2018	Rate of amortisation
Goodwill (note 7.1)	253,091	-	253,091	-	-	-	253,091	Nil
Computer software	4,569	-	4,569	4,569	-	4,569	-	20%
Rights under supply contracts (notes 7.2, 7.3 & 7.4)	344,706	50,150	394,856	143,604	59,941	203,545	191,311	7.14%-33%
Trademarks (note 7.1 & 7.5)	8,600	-	8,600	-	-	-	8,600	Nil
2018	610,966	50,150	661,116	148,173	59,941	208,114	453,002	

7.1 This represents excess of cost of acquisition over fair value of the identifiable assets and liabilities of the Company at the time of acquisition by HTPL (note 5).

7.1.1 Impairment testing of goodwill and trademarks:

The carrying value of goodwill has been allocated to Burshane LPG (Pakistan) Limited, the cash generating unit (CGU), which is also the operating and reportable segment for impairment testing.

	2019	2018
	(Rup	ees in '000)
Carrying amount of goodwill	253,091	253,091
Carrying amount of trademarks	8,600	8,600

The Holding Company performed its annual impairment test in June 2019 and June 2018. The Holding Company considers the relationship between its recoverable amount and its book value, among other factors, when reviewing for indicators of impairment. As at June 30, 2019, the recoverable amount of the Holding Company was above the book value of its equity, indicating no potential impairment of goodwill and impairment of the assets of the operating segment.

The recoverable amount of CGU amounting to Rs.1,091 million as at June 30, 2019 has been determined based on a Value in Use calculation using cash flow projections from financial budgets approved by senior management covering a five-year period. The TAB was appropriately calculated over a 10 year amortization period, using the statutory tax rates. The projected cash flows have been updated to reflect increase in demand for LPG, and consequent imports. The pre-tax discount rate applied to cash flow projections is 27.9% and cash flows beyond the five-year period are extrapolated using a 5% growth rate. It was concluded that the carrying value did not exceed the value in use. As a result of this analysis, no impairment has been identified by the Holding Company against goodwill with a carrying amount of Rs. 253.091 million as at June 30, 2019.



Notes to the Consolidated Financial Statements

For the Year Ended June 30, 2019

The Holding Company tested its trademark "Burshane" as at June 30, 2019 and June 30, 2018 for impairment. Value in Use of Rs. 317.728 million as at June 30, 2019 of the trademarks has been calculated using Relief from Royalty Method. This method considers the royalties saved by owning the intellectual property rather than licensing it. It is commonly used in the valuation of similar assets and, from a valuation perspective, appears reasonable in this case.

Key assumptions used in value in use calculations:

The calculation of value in use for both CGU and trademarks, is most sensitive to the following assumptions:

Sales volume growth Discount rates Market share during the forecast period Royalty rate used for the forecast period Growth rate used to extrapolate cash flows beyond the forecast period

Sales volume growth

Value in use is sensitive to sales volume growth. Sales volume growth has been assumed to increase in line with management's expectations of market share.

Discount rates

Discount rates represent the current market assessment of the risks specific to each CGU, taking into consideration the time value of money and individual risks of the underlying assets that have not been incorporated in the cash flow estimates. The discount rate calculation is based on the specific circumstances of the Holding Company and its operating segments and is derived from its weighted average cost of capital (WACC). The WACC takes into account both debt and equity. The cost of equity is derived from the expected return on investment by the Holding Company's investors. The cost of debt is based on the interest-bearing borrowings the Holding Company is obliged to service.

Market share during the forecast period

When using industry data for growth rates (as noted below), these assumptions are important because management assesses how the unit's position, relative to its competitors, might change over the forecast period. Management expects the Holding Company's market share in the LPG industry to be stable over the forecast period.

Royalty rate used for the forecast period

The cash flows have been estimated using a royalty rate of 1.5% and have been discounted at the WACC. The royalty rate is based on that used by similar businesses. The TAB was appropriately calculated over a 10 year amortization period, using the statutory tax rates. Cash flows beyond the five-year period are extrapolated using a 5% growth rate. It was concluded that the carrying value did not exceed the value in use. As a result of this analysis, no impairment has been identified by the Holding Company against the trademarks with a carrying amount of Rs. 8.600 million as at June 30, 2019.

Discount rates

Rates are based on published industry research. For the reasons explained above, the long-term rate used to extrapolate the budget for the CGUs includes an adjustment for long term growth of the LPG industry.

The implications of the key assumptions for the recoverable amount are discussed below:

Sales volume growth

Value in use is sensitive to price and cost per ton of local and imported LPG and cost pass-through. The value in use was tested at various sales volume growth levels. A decline of more than 10.5% sales volume growth would result in impairment of the CGU.

Discount rate assumptions

A rise in pre-tax discount rate to 33.9% would result in the impairment of the CGU.



Notes to the Consolidated Financial Statements

For the Year Ended June 30, 2019

Market share during the forecast period assumptions

Management expects the Holding Company to maintain its market share based on the expected demand of the product and the ready supply base it has to service the demand.

Royalty rate assumptions

The cash flows have been estimated using a royalty rate of 1.5%, and have been discounted at the WACC. The royalty rate is based on that used by similar businesses. The TAB (Tax Amortization Benefit) was appropriately calculated over a 10 year amortization period, using the statutory tax rates. Cash flows beyond the five-year period are extrapolated using a 5% growth rate in line with that used by the management. It was concluded that the carrying value did not exceed the value in use. As a result of this analysis, no impairment has been identified by the Holding Company against goodwill with a carrying amount of Rs. 253.091 million as at 30 June 2019.

Growth rate assumptions

Cashflow beyond the forecast period have been extrapolated using 5% growth based on that used by the management and long term real GDP growth forecast from Oxford Economics.

- 7.2 This includes Rs. 64.206 million representing consideration for beneficial rights of continuous supply of LPG under the supply contract between Sui Northern Gas Pipelines Limited (SNGPL) and Pak-Arab Refinery Limited (PARCO) which was transferred to the Holding Company as part of its acquisition of the LPG business of SNGPL in October 2001. The asset was recorded at its cost, which was bifurcated from the total cost of acquisition of Rs. 142 million, on the basis of a valuation carried out by an independent valuer. This cost has been amortised over a period of fourteen years, being the remaining period of the supply contract with PARCO at the acquisition date, ended in prior year. Further, on completion of term of the existing contract during the prior year, the Holding Company entered into an agreement with PARCO for purchase of LPG. The agreement provides right to supply of LPG for a period of five years for which the Holding Company paid the signature bonus of Rs. 248 million.
- 7.3 During 2014, the Holding Company participated in a tender offer by Government Holdings (Private) Limited (GHPL) in respect of purchase of LPG from Makori Gas Field, TAL Block. On successful submission of the highest bid of Rs. 22.5 million, the Holding Company had been allotted one lot of LPG of five metric tons per day for five years from the Makori Gas Field, TAL Block. However, pending the final decision of the Lahore High Court in writ petition No. 6569/2014, to which the Holding Company is not a party, the LPG purchase agreement between the Holding Company and GHPL has not yet been executed. The supply of LPG from Makori Gas Field is in accordance with the terms and conditions contained in the tender document and is for a temporary period of five years. Accordingly, Rs. 22.5 million, paid as signature bonus, being right to continuous supply of LPG, has been recognised as an intangible asset with a useful life of five years.
- 7.4 During the year, the Holding Company participated in a tender offer by Oil & Gas Development Holding Company Limited (OGDCL) in respect of purchase of LPG from Kunnar Pasaki Deep Tando Allahyar Gas Field District Hyderabad. On successful submission of the highest signature bonus bid of Rs. 50.150 million, the Holding Company has been allotted one lot of LPG of five metric tons per day for five years from the Kunnar Pasaki Deep Tando Allahyar.
- 7.5 This represents consideration paid to OPI Gas (Private) Limited in 2011 for acquisition of rights and title to "Burshane" trademarks. These trade marks are considered to have an indefinite useful life, and therefore have not been amortised. Further, no impairment has been identified in this regard (note 7.1).
- **7.6** The amortisation for the year has been allocated as follows:

	Note	2019	2018
		(Rupe	es in '000)
Cost of sales Administrative expenses	26 27	65,047 14	59,941 -
		65,061	59,941



Notes to the Consolidated Financial Statements

For the Year Ended June 30, 2019

		Note	2019	2018
8.	LONG-TERM LOANS		(Rupees	in '000)
	Secured, considered good			
	Directors	8.2	273	236
	Executives	8.3 & 8.5	1,371	2,104
	Other employees	8.3	341	556
			1,985	2,896
	Current maturity of long-term loans:			
	Directors		(274)	(236)
	Executives		(587)	(851)
	Other employees		(230)	(343)
			(1,091)	(1,430)
			894	1,466

8.1 Reconciliation of carrying amount of loans:

	2019				2018
	Directors (note 9.2)	Executives (note 9.3 & 9.5)	Other Employees (note 9.3)	Total	Total
		(Rupees in '000)		
Opening balance	236	2,104	556	2,896	12,560
Disbursements Repayments /	400	430	275	1,105	4,412
adjustments	(363)	(1,163)	(490)	(2,016)	(14,076)
Closing balance	273	1,371	341	1,985	2,896

- 8.2 Represents interest free loan granted to Chief Financial Officer of the Holding Company, amounting to Rs. 0.40 million, given as per Holding Company policy. As of the reporting date, the loan from Chief Financial Officer has been recovered in full as per the agreement.
- 8.3 These loans are granted to employees under the Holding Company's policies. Car and motor cycle loans are repayable over a maximum period of five years and two and a half years, respectively. Housing loans are repayable in maximum 50 equal monthly installments and salary loans are repayable over a maximum period of three years. Housing loans carry interest at the rate of 1% per annum. Housing loans granted to employees are secured against the letter of quarantee and promissory notes and other loans are secured against their provident fund balances.
- The maximum aggregate amount of loans due from Executives at the end of any month during the year was Rs. 0.922 8.4 million (2018: Rs. 2.14 million).
- 8.5 The carrying value of these financial assets is neither past due nor impaired. Further, interest free loans are not discounted to present value, since the impact is considered to be immaterial in the overall context of these financial statements.

LONG-TERM DEPOSITS 9.

Represent deposits placed with supplier of LPG and fuel as per the terms of the supply agreement.

		Note	2019	2018
10.	STORES AND SPARES		(Rupees in '000)	
	Stores Spare parts		3,175 560	3,322 604
	Provision for obsolete items		3,735 (1,320)	3,926 (1,320)
			2,415	2,606



Notes to the Consolidated Financial Statements

For the Year Ended June 30, 2019

		Note	2019	2018
11.	STOCK-IN-TRADE		(Rupe	es in '000)
	Liquefied Petroleum Gas (LPG) Low Pressure Regulators (LPR)	11.1	73,463 1,959	92,547 2,794
			75,422	95,341

11.1 Includes stock amounting to Rs. 14.721 million (2018: Rs. 14.016 million) held with the following parties under hospitality arrangements:

Note	2019	2018
	(Rupe	ees in '000)
Pakistan Oil Fields Limited	-	1,344
Ravi Sahiwal	137	903
Sadiq Gas Company	3,325	4,024
Sindh Gas (Private) Limited	2,365	342
Blessing Gas (Private) Limited	702	3,741
Tez Gas (Private) Limited	253	_
Petroleum Gas (Private) Limited	-	709
Bashir Gas	7,810	2,953
Faiq Gas	129	-
	14,721	14,016

11.2 As at June 30, 2019, stock of LPG held on behalf of third parties amounted to Rs. 0.253 million (2018: Rs. 2.414 million).

12. TRADE DEBTS

		2019	2018
		(Rupe	ees in '000)
Unsec	ured, considered good Allowance for expected credit losses 12.1	26,492 (3,070)	17,65
	Attowartee for expected credit tosses 12.1	23,422	17,65
12.1	Below is the movement of allowance for expected credit losses of trade debts:		
	Balance as at 1 July Impact of initial application of IFRS 9 (note 2.5)	- 3,034	
	Balance as at 01 July - restated Allowance for expected credit losses	3,034	
	Balance as at 30 June	3,070	

12.2 Includes trade debts aggregating to Rs. 26.066 million (2018: Rs. 12.253 million) which were past due but not impaired. Ageing analysis of these trade debts as at the reporting date is as follows:

Note	2019	2018
	(Rupe	es in '000)
Up to 1 month	16,770	8,489
1 to 6 months	9,185	8,489 1,095
More than 6 months	111	2,669
	26,066	12,253



Notes to the Consolidated Financial Statements

For the Year Ended June 30, 2019

		Note	2019	2018
13.	LOANS AND ADVANCES	Note		es in '000)
	Loans - secured, considered good Current maturity of long-term loans	8	1,091	1,430
	Advances - unsecured, considered good Executives Contractors and suppliers	13.1	3,260 55,264	1,296 117,988
			58,524 59,615	119,284 120,714

13.1 The maximum aggregate amount due from executives at the end of any month was Rs. 3.26 million (2018: Rs. 1.546

			Note	2019	2018
14.	DEPO:	SITS, PREPAYMENTS AND OTHER RECEIVABLES		(Rupe	es in '000)
		sits yments receivables	14.1	785 4,760 83,400 88,945	9,785 1,816 33,475 45,076
	14.1	Other receivables:		00,743	40,070
		OPI Gas (Private) Limited Burshane LPG (Pakistan) Limited - Provident Fund Burshane LPG (Pakistan) Limited - Gratuity Fund Burshane LPG (Pakistan) Limited - Pension Fund Burshane Petroleum (Private) Limited Accrued Interest Sales tax receivable Others	14.1.1 35.1.1 35.1.1 14.1.2	3,642 315 4,120 16,367 9,000 8 41,772 14,391	3,642 766 9,436 - 9,000 5 - 16,841
		Allowance for expected credit losses		89,615 (6,215) 83,400	36,690 (6,215) 33,475

- 14.1.1 Represents receivable against reimbursement of expenses incurred for debranding activities, which has not been acknowledged by the counter party, thus fully provided.
- 14.1.2 Represents amount receivable from Burshane Petroleum (Private) Limited (formerly Darian International (Private) Limited), a related party, as consideration against use of the Holding Company's name under an arrangement entered in prior years. This is considered neither due nor impaired.
- 14.1.3 Includes receivable against hospitality arrangements of Rs. 5.04 million (2018: Rs. 5.04 million) and receivable against cylinder and regulator deposits of Rs. 8.10 million (2018: Rs. 2.41 million).
- 14.1.4 The maximum aggregate amount outstanding from related parties at any time of the year by reference to month end balances is as follows:

Note	2019	2018
	(Rupe	es in '000)
Burshane LPG (Pakistan) Limited - Provident Fund Burshane LPG (Pakistan) Limited - Gratuity Fund Burshane LPG (Pakistan) Limited - Pension Fund Burshane Petroleum (Private) Limited 14.1.5	315 4,120 16,367 9,000	7,369 9,436 - 9,000
	29,802	25,805



Notes to the Consolidated Financial Statements

For the Year Ended June 30, 2019

			Note	2019	2018
	14.1.5 The	ageing analysis of	receivable balances due from related parties is as follows:	(Rupees	s in '000)
	Un t	o 1 month		-	
		6 months		-	-
		e than 6 months		-	-
	More	e than 12 months		9,000	9,00
				9,000	9,00
5.	CASH AND E	BANK BALANCES			
	Cash in hand	d		176	16
	Cash at banl	ke.			
	saving acco		15.1	117,738	59,44
	current acc				
	- convention			56,849	52,26
	- islamic bar	nking	l	306	30
				57,155	52,5
			se saving accounts range from 3.75% to 10% per annum (20° ld in accounts maintained under conventional banking.	175,069 18: 3.75% to 4.2	
			ld in accounts maintained under conventional banking.	18: 3.75% to 4.2	5% per annu 2018
6.		se balances are he	ld in accounts maintained under conventional banking.	18: 3.75% to 4.2	5% per annu 2018
5.	SHARE CAP	se balances are he	ld in accounts maintained under conventional banking.	18: 3.75% to 4.2	5% per annu 2018
6.	SHARE CAP	se balances are he	ld in accounts maintained under conventional banking.	18: 3.75% to 4.2	2018
6.	SHARE CAP 16.1 Auth 2019	ITAL	ld in accounts maintained under conventional banking.	18: 3.75% to 4.2 2019 (Rupees	5% per annu 2018 s in '000)
5.	SHARE CAP 16.1 Auth 2019	ITAL norised capital 2018 er of shares)	ld in accounts maintained under conventional banking.	2019(Rupees	2018 s in '000) 2018 in '000)
6.	SHARE CAP 16.1 Auth 2019 (Number 90,000,000	ITAL norised capital 2018 er of shares)	Ordinary shares of Rs.10 each	2019 (Rupees 2019 (Rupees	2018 s in '000) 2018 in '000)
5.	SHARE CAP 16.1 Auth 2019 (Number 90,000,000	ITAL norised capital 2018 er of shares)	Ordinary shares of Rs.10 each	2019 (Rupees 2019 (Rupees	2018 s in '000) 2018 in '000)
6.	SHARE CAP 16.1 Auth 2019 (Number 90,000,000 16.2 Issu 2019	ITAL norised capital 2018 er of shares) 90,000,000	Ordinary shares of Rs.10 each	2019 (Rupees 2019 (Rupees	2018 s in '000) 2018 in '000)

fully paid up in cash (note 16.3)

fully paid bonus shares

fully paid for consideration other than cash



198,817

768

25,303

224,888

198,817

25,303

224,888

768

19,881,766

2,530,304

22,488,890

76,820

19,881,766

76,820

2,530,304

22,488,890

^{16.3 &#}x27;As a result of the Scheme referred to in note 5, the authorised share capital of the Holding Company enhanced to Rs. 900 million divided into 90 million ordinary shares of Rs.10 each. Further, pursuant to the effects of amalgamation, the paid-up ordinary share capital of the Holding Company reduced by 151,154 ordinary shares (note 5).

Notes to the Consolidated Financial Statements

For the Year Ended June 30, 2019

- 16.4 As more fully explained in note 5, the Holding Company is in the process of completing legal formalities for cancellation of 151,154 shares and for issuance of new shares to the shareholders of HTPL (former Holding Holding Company) in accordance with the Scheme. Post completion of legal formalities, Mr. Asad Alam Khan Niazi, Chief Executive, will hold 12,326,629 [2019: 54.82% (2018: 54.82%) ordinary shares and other directors will hold 4,358,000 [2019: 19.38% [2018: 19.38%]] ordinary shares of the holding company of Rs. 10 each.
- 16.5 As at June 30, 2019 the former Holding held 74.19% (June 30, 2018: 74.19%), institution held 14.37% (June 30, 2018: 14.60%) and individuals and others held the balance of 11.44% (June 30, 2018: 11.21%) Voting rights, board selection, right of first refusal and block voting are in proportion to their shareholding.

		Note	2019	2018
17.	RESERVES		(Rupe	es in '000)
	Capital reserve			
	Reserve on amalgamation		153,458	153,458
	Revenue reserves			
	General reserve		90,000	90,000
	Unappropriated profit		60,770	53,965
			150,770	143,965
	Actuarial gain / (loss) on remeasurement of			
	retirement and other service benefits		16,081	(24,219)
	Revaluation surplus on property, plant and			
	equipment		274,765	274,765
			595,074	547,969
18.	LONG-TERM LOAN			
	Secured			
	National Bank of Pakistan (NBP)	18.1	254,439	254,439
	Current maturity of long-term loan		(254,439)	(254,439)
			-	_

18.1 As a result of the Scheme referred to in note 5, long-term finance obtained under conventional banking terms by HTPL had been transferred to the Holding Company at the time of amalgamation. The loan was obtained as a demand finance facility under the agreement dated April 08, 2013 from NBP and is repayable in 9 semi-annual installments of Rs. 44.444 million latest by April 01, 2018 with a grace period of six months from the date of the drawdown. The loan carries mark-up at rate of 6 months KIBOR plus 2.5% to 6% per annum. This loan is secured by way of mortgage on leasehold land and charge on the Holding Company's present and future current and fixed assets as well as personal guarantees of Directors of the Holding Company. In previous years, the Holding Company negotiated several different offer letters with NBP. During the year, on May 17, 2019, the Holding Company received a revised proposal for the restructuring of loan from NBP via offer letter No. NBP/ARG/ARW(S)/BLPL/2019, which has been duly accepted by the Holding Company as per the terms specified in the aforementioned letter. As per the letter, the long-term loan and the accrued mark-up on long-term loan are termed as Demand Finance - I and Demand Finance - II. As per the terms in the aforementioned offer letter, in respect of Demand Finance – I, the Holding Company is required to make a principal down payment of Rs. 89.06 million and the balance of Rs. 165.385 million to be re-paid in 20 quarterly installments starting from July 01, 2021 with a grace period of 2 years from the date of the drawdown. The Demand Finance – I carries mark-up at the rate of 3M KIBOR + 1.5%. Accordingly, in respect of Demand Finance – II, the Holding Company is required to make a down payment of Rs. 14 million and the remaining balance is to be re-paid in 8 quarterly installments from July 01, 2019. The formalities of the restructuring arrangement were in progress as at the reporting date. Accordingly, once the formalities are completed in respect of the restructuring, the classification of long-term loan will be changed and accrual of additional mark-up of Rs. 18.016 million will be credited to the consolidated statement of profit or loss.



Notes to the Consolidated Financial Statements

For the Year Ended June 30, 2019

		2019	2018
19.	LIABILITIES UNDER FINANCE LEASE	(Rupe	es in '000)
	Opening balance Additions Principal repayment during the year	3,940 3,301 (3,497)	6,942 - (3,002)
	Present value of minimum lease payments Current maturity of liabilities under finance lease	3,744 (1,567)	3,940 (3,002)
	Closing balance	2,177	938

19.1 Represents finance lease entered into with a leasing Holding Company for vehicles. Total lease rentals due under lease agreement aggregated to Rs. 4.635 million (2018: Rs. 4.225 million) and are payable in equal monthly installments latest by September 2023. Taxes, charges, demands and levies, repair and maintenance are to be borne by the Holding Company. Financing rates of 3 months KIBOR plus 3% (2018: 3 months KIBOR plus 3%) per annum have been used as discounting factor. The breakup of liabilities under finance lease is as follows:

		2	019		2018
		Minimum lease payments	Present value of minimum lease payments (Rupees	Minimum lease payments	Present value of minimum lease payments
			(Kupees	111 000)	
	Not later than 1 year	1,995	1,567	3,263	3,002
	After one year but not more than five year	2,640	2,177	962	938
	Total minimum lease payments	4,635	3,744	4,225	3,940
	Finance charges allocated to future periods	(891)	-	(285)	-
	Present value of minimum lease payments	3,744	3,744	3,940	3,940
	Current maturity	(1,567)	(1,567)	(3,002)	(3,002)
		2,177	2,177	938	938
			Note	2019	2018
20.	DEFERRED TAXATION - net			(Rupe	es in '000)
.0.	DEFERRED TAXAFION - Het				
	Taxable temporary differences				
	Tax depreciation and amortisation			22.973	25 754

Tax depreciation and amortisation		22,973	25,754
Deductible temporary differences			
Liabilities under finance lease		(1,086)	(1,143)
Tax credits		(68,540)	(20,478)
Provisions		(3,075)	(2,185)
		(72,701)	(23,806)
Defered tax asset not recognised	20.1	(49,728)	1,948

20.1 Deferred tax asset in excess of deferred tax liability amounting to Rs. 49,728 million (2018: Nil) has not been recognised in these consolidated financial statements in accordance with the accounting policy of the Holding Company.

21. CYLINDER AND REGULATOR DEPOSITS

Represents non-interest bearing deposits which are refundable on termination of distributorship agreements and / or return of cylinders and ancillary equipment as per the Holding Company policy. These deposits, kept in the Holding Company's bank accounts, are utilizable for the purpose of the business in terms of section 217 of the Act.



Notes to the Consolidated Financial Statements

For the Year Ended June 30, 2019

			Note	2019	2018
22.	TRAD	E AND OTHER PAYABLES		(Rupees	in '000)
	Credit			62,914	92,174
		ed liabilities ane (LPG) Pakistan Limited: Pension Fund	35.1.1	4,345	14,300 33,085
		ers' Profits Participation Fund	22.1	- 1,551	5,888
		ers' Welfare Fund	22.1	3,067	1,327
	Withh	olding tax payable		2,479	218
	Sales	tax payable		-	6,139
		ces from distributors / customers - unsecured		15,398	13,304
	Others	5		1,738	13,089
				91,492	179,524
	22.1	Workers' Profit Participation Fund			
		Opening balance		5,888	2.718
		Interest charged during the year	31	260	269
		Allocation for the year	30	1,685	2,901
		Amount paid during the year		(6,282)	-
		Closing balance		1,551	5,888

23. **UNCLAIMED DIVIDENDS**

Includes an amount of Rs. 63.135 million (2018: Rs. 50.508 million) payable to the beneficial owners of HTPL. As explained in note 5, HTPL was merged with the Holding Company on February 20, 2015, however, shares held by HTPL in the Holding Company are in the process of being cancelled and new shares shall be issued by the Holding Company in the name of beneficial owners of HTPL. The beneficial owners of HTPL have requested the Holding Company to hold their dividend till such time that shares held by HTPL are cancelled and new shares are issued by the Holding Company in their name.

24. **CONTINGENCIES AND COMMITMENTS**

24.1 **Contingencies**

- 24.1.1 Claims not acknowledged as debt by the Holding Company as at June 30, 2019 amounted to Rs. 2.06 million (2018: Rs. 2.06 million).
- 24.1.2 In prior year, the Deputy Commissioner Inland Revenue (DClR) had passed an Order in Original No. DCIR/E&C/Unit-01&2/Z-IV/LTU/2018 of 2018 dated May 25, 2018 for the tax periods from July 2014 to March 2018 and raised sales tax demand of Rs. 65.571 million along with penalty of Rs. 67.538 million and default surcharge (to be calculated at the time of final payment) for recovery of short payment of sales tax and claiming of alleged inadmissible input tax under section 11(3) of the Sales Tax Act, 1990. During the year, the order of Commissioner (Appeal) has been challenged before the Honourable Appellate Tribunal Inland Revenue, Karachi and stay has also been obtained in relation to upheld sales tax demand. As per the tax advisor of the Holding Company, the Holding Company has a strong case to defend before the appellate forum. Therefore, no provision has been made, in this regard, in these consolidated financial statements.

During the year, on 28 September 2018, tax authorities issued another Order confronting under section 8B of Sales Tax Act, 1990, raising sales tax demand alongwith the levy of penalty aggregating to Rs. 7.899 million for tax periods from April 2018 to May 2018. Against the Order, Holding Company filed appeal before Commissioner (Appeals-I), Large Taxpayers Unit, Karachi who vide Order dated 31 October 2018 vacated the whole principal amount of sales tax of Rs. 7.669 million. However, the liability on account of default surcharge and penalty was maintained.



Notes to the Consolidated Financial Statements

For the Year Ended June 30, 2019

The Order of the commissioner (Appeal) has been challenged before the Hon'ble Appellate Tribunal Inland Revenue, Karachi and stay has also been obtained in relation to upheld sales tax demand. As per the tax advisor of the Holding Company, the Holding Company has a strong case to defend before the appellate forum. Therefore, no provision has been made, in this regard, in these consolidated financial statements.

The Holding Company was also contesting an appeal before Hon'ble Appellate Tribunal Inland Revenue in relation to sales tax demand of Rs. 13.728 million as modified by the order of Commissioner (Appeals). The aforesaid demand was raised in pursuance to sales tax audit for tax periods from July 2009 to June 2010.

The Hon'ble Appellate Tribunal has remanded back to the Commissioner (Appeal) who has further remanded back to the assessing officer for re-assessment. The Department has not yet re-adjudicated the matter.

During the year the Holding Company received a show cause notice dated 25 March 2019 confronting under section 8B of Sales Tax Act, 1990, raising sales tax demand alongwith the levy of penalty aggregating to Rs. 37.281 million for tax periods from August 2011 to May 2015. The Holding Company responded to such notice vide the tax advisor's letter No. KST-AA-1091 dated 8 April 2019 which remained pending adjudication till 30 June 2019.

Subsequent to the year end, the tax authorities issued Order dated 24 July 2019 and raised the sales tax demand as alleged of Rs. 37.281 million alongwith penalty and default surcharge. Against the Order, the Holding Company has filed appeal alongwith stay application before Commissioner (Appeals-I), Large Taxpayers Unit, Karachi on 22 August 2019. The main appeal before the Commissioner (Appea-I) has been heard and stay order against the impugned demand has been obtained on 23 August 2019. As per the tax advisor of the Holding Company, the Holding Company has a strong case to defend before the appellate forum. Therefore, no provision has been made, in this regard, in these consolidated financial statements.

			2010	2010
			2019	2018
	24.2	Commitments	(Rupee	es in '000)
		24.2.1 Post-dated cheques	4,635	1,670
25.	SALES	- net		
	Liquef Sales	ied Petroleum Gas (LPG) ax	3,772,649 (523,936)	3,473,726 (548,793)
			3,248,713	2,924,933
	Low P	ressure Regulators (LPR) ax	1,373 (216)	1,351 (208)
			1,157	1,143
			3,249,870	2,926,076

25.1 Revenue recognised from amounts included in advance from customers at the beginning of the year amounted to Rs. 12.71 million (2018: Rs. 17.47 million).



Notes to the Consolidated Financial Statements

For the Year Ended June 30, 2019

		Note	2019	2018
26.	COST OF SALES		(Rupees in '000)	
	Opening stock		92,547	47,081
	Purchases		2,890,102	2,630,321
			2,982,649	2,677,402
	Closing stock	11	(73,463)	(92,547)
			2,909,186	2,584,855
	Salaries, wages and other employee benefits	26.1	30,284	26,878
	Cost of Low Pressure Regulators sold		835	880
	Stores and spares consumed	26.2	1,122	4,230
	Repairs and maintenance		2,175	1,823
	Travelling, conveyance and vehicle maintenance		1,901	1,335
	Rent, rates and electricity		4,073	3,070
	Communication		524	338
	Printing and stationery		348	549
	Depreciation	6.1.2	15,349	6,104
	Amortisation	7.6	65,047	59,941
	Security		3,321	3,241
	Sundry expenses		350	319
			3,034,515	2,693,563

26.1 Include Rs. 0.77 (2018: Rs. 0.754 million) in respect of retirement and other service benefits.

26.2 Stores and spares consumed:

Opening balance Purchases		2,606 931	5,800 1,036
Closing balance	10	3,537 (2,415)	6,836 (2,606)
		1,122	4,230

27. **ADMINISTRATIVE EXPENSES**

Colonias was and other ampleyes handite	27.1	// 151	// /02
Salaries, wages and other employee benefits	۷,1	64,151	64,692
Repairs and maintenance		1,584	1,865
Travelling, conveyance and vehicle maintenance		3,022	7,270
Rent, rates and electricity		7,883	8,715
Communication		2,965	2,664
Printing and stationery		1,745	2,108
Legal and professional charges		8,161	3,459
Insurance		3,377	2,751
Advertisement expenses		1,880	644
Depreciation	6.1.2	6,205	10,342
Amortisation	7.6	14	-
Security		1,729	2,040
Donations	27.2	3,390	1,180
Sundry expenses		469	707
		106,575	108,937

- 27.1 Include Rs. 5.755 million (2018: Rs. 7.252 million) in respect of retirement and other service benefits.
- Includes donation paid to Al-Mustafa Trust amounting to Rs.1 million, where Mr. Asad Alam Niazi Chief Executive of the Holding Company, is a trustee..



Notes to the Consolidated Financial Statements

For the Year Ended June 30, 2019

		Note	2019	2018
28.	DISTRIBUTION AND MARKETING EXPENSES		(Rupees in '000)	
	Salaries, wages and other employee benefits	28.1	16,356	14,871
	Repairs and maintenance		181	129
	Travelling, conveyance and vehicle maintenance		1,557	955
	Rent, rates and electricity		1,711	1,213
	Communication		798	295
	Printing and stationery		125	261
	Hospitality charges		24,876	30,556
	Freight and octroi		1,034	1,455
	Advertisement expenses		38	-
	Depreciation	6.1.2	21,458	13,773
	Security		532	585
	Sundry expenses		114	131
			68,780	64,224

28.1 Include Rs. 0.379 million (2018: Rs. 0.367 million) in respect of retirement and other service benefits.

		Note	2019	2018
29.	OTHER INCOME		(Rupees in '000)	
	Income from financial assets Profit on saving accounts	29.1	6,806	3,350
	Income from non-financial assets Rental income from storage tanks Gain on disposal of operating fixed assets Liability for cylinder and regulator deposits written back Recoveries against cylinder replacement Hospitality income Others	29.2	1,002 3,688 22,231 1,205 3,710 4,095	1,124 - 21,585 2,193 6,304 1,034
			35,931 42.737	32,240 35.590

- **29.1** Represents profit on bank accounts under conventional banking relationship.
- **29.2** During the year, the Holding Company carried out a detailed exercise to identify cylinder and regulator deposits pertaining to cylinders issued for 10 years and above, which relates to inactive distributors / customers who are not in business with the Holding Company.

		Note	2019	2018
			(Rupees in '000)	
30.	OTHER EXPENSES			
	Workers' Profits Participation Fund	22.1	1,685	2,901
	Workers' Welfare Fund		1,868	1,149
	Auditors' remuneration	30.1	2,223	1,860
	Directors' fees		1,325	925
	Allowance for expected credit losses		36	-
	Others		5,619	4,882
			12,756	11,717



Notes to the Consolidated Financial Statements

For the Year Ended June 30, 2019

		Note	2019	2018	
	30.1	Auditors' remuneration:	(Rupees	ees in '000)	
		Statutory audit	1,085	1,000	
		Half yearly review	450	400	
		Review of code of corporate governance	150	150	
		Other certifications	140	-	
		Out of pocket expenses	398	310	
			2,223	1,860	
1.	FINAN	ICE COSTS			
	Mark-	up on long-term loan	_	25,086	
		ce charges on liabilities under finance lease	594	565	
		st on Workers' Profits Participation Fund 22.1	260	269	
	Bank	charges	4,038	4,056	
			4,892	29,976	
	Curre	nt 32.1	41,098	36,029	
	Prior	32.1	-	[44	
	Defer	red	(1,948)	(2,950	
			39,150	34,035	
	32.1	Provision for current taxation has been made on the basis of Minimum Tax under Sunder Section 169 of Income Tax Ordinance, 2001. Accordingly, tax expense reconcisions not presented.			
			2019	2018	
3.	EARN	INGS PER SHARE – basic and diluted			
	Profit	for the year (Rupees in '000)	25,939	19,715	
	Weigh	ted average number of ordinary shares in issue (in '000)	22,489	22,489	
	Earnir	ngs per share - basic and diluted	Rs. 1.15	Rs. 0.88	



Notes to the Consolidated Financial Statements

For the Year Ended June 30, 2019

34. REMUNERATION OF CHIEF EXECUTIVE, DIRECTORS AND EXECUTIVES

The aggregate amounts charged during the year for remuneration, including all benefits, to the Chief Executive, Directors and Executives of the Group are as follows:

		119			20	18	
Chief				Chief			
Executive	Directors	Executives	Total	Executive	Director	Executives	Total
			(Rupe	es in '000)			
27,324	15,222	17,868	60,414	25,668	13,952	15,670	55,290
2,277	1,268	1,400	4,945	2,277	1,248	1,400	4,925
1,161	-	669	1,830	1,091	333	582	2,006
-	-	-	-	259	_	382	641
-	-	207	207	_	_	186	186
227	116	74	417	_	135	66	201
-	-	-	-	_	_	222	222
-	30	-	30	_	30	_	30
-	475	489	964	-	382	251	633
30,989	17,111	20,707	68,807	29,295	16,080	18,759	64,134
	27,324 2,277 1,161 - - 227 - -	27,324 15,222 2,277 1,268 1,161 - 227 116 30 - 475	27,324 15,222 17,868 2,277 1,268 1,400 1,161 - 669 - 207 227 116 74 - 30 - - 475 489				

^{34.1} Fee amounting to Rs. 0.65 million (2018: Rs. 0.65 million) was paid to five (2018: five) non-executive directors for attending Board meetings during the year.

35. RETIREMENT AND OTHER SERVICE BENEFITS

35.1 Pension fund and gratuity fund - valuation results

The latest actuarial valuations of the defined benefit plans were carried out as at June 30, 2019, using the "Projected Unit Credit Method". The details of defined benefit plans are as follows:

		Pension Fund		Gratuity	/ Fund
	Note	2019	2018	2019	2018
		(Rupees in '000)			
35.1.1 Statement of financial position reconciliation):				
Fair value of plan assets	35.1.4	(93,399)	(75,828)	(17,431)	(25,236
Present value of defined benefit obligations	35.1.3	77,031	108,913	13,311	15,800
Net asset / (liability) at end of the year	35.1.2	(16,368)	33,085	(4,120)	(9,436



^{34.2} In addition, the Chief Executive, the Directors and certain Executives were also provided with free use of the Company's maintained cars.

Notes to the Consolidated Financial Statements

For the Year Ended June 30, 2019

			Pension Fund		Gratuity	-	
		Note	2019	2018	2019	2018	
				(Rupees i	n '000)		
35.1.2 Moveme	ent in net asset / net liability recogn	ised:					
Opening	balance		33,085	6,089	(9,436)	3,2	
	for the year	37.1.5	3,803	1,747	329	3,7	
	s paid to the fund		(8,736)	(7,468)	_		
	ee contribution to be paid to fund urements recognised in other		262	245	-		
	ehensive income	35.1.7	(44,782)	9,968	4,987	(6,9	
	Burshane LPG (Pakistan) Limited		-	22,504	-		
	er contribution to the fund		-	-	-	(9,3	
Closing	balance		(16,368)	33,085	(4,120)	(9,4	
35.1.3 Moveme	ent in defined benefit obligations:						
Opening	balance		108,913	102,914	15,800	15,7	
	service cost		1,219	1,085	1,178	Ę	
Interest			9,409	8,857	1,362	1,2	
Benefits	vice cost (late joiners)		(8,735)	(9,014)	(1,340)	2,5 (3,8	
	ees contribution		261	245	=	(0,0	
	urements of obligations	35.1.7	(34,036)	4,826	(3,689)	(2	
Closing	balance		77,031	108,913	13,311	15,8	
35.1.4 Moveme	ent in fair value of plan assets:						
Opening	balance		75,828	96,825	25,236	12,5	
Expecte	d return on plan assets		6,825	8,195	2,211	(
	paid on behalf of the fund		8,735	7,468	-		
	es contributions		261	(0.01/)	(1,340)	9,3	
Benefits Paid to I	paid Burshane LPG (Pakistan) Limited		(8,735) (261)	(9,014) (22,504)	(1,340)	(3,8	
	urements of plan assets	35.1.7	10,746	(5,142)	(8,676)	6,4	
Closing	<u> </u>		93,399	75,828	17,431	25,2	
35.1.5 Charge	for the year:						
Current	service cost		1,219	1,085	1,178	3,	
	rest cost		2,584	662	(849)		
			3,803	1,747	329	3,	
35.1.6 Actual r	eturn on plan assets		17,571	3,053	(6,465)	7,	
35.1.7 Remeas	eturn on plan assets urement recognised in Other rehensive Income:		17,571	3,053	(6,465)	7,′	
35.1.7 Remeas	urement recognised in Other		17,571	3,053	(6,465)	7,1	
35.1.7 Remeas Compi	urement recognised in Other rehensive Income:		17,571	3,053 4,826	(3,689)	7,1	



Notes to the Consolidated Financial Statements

For the Year Ended June 30, 2019

	Pension Fund			Gratuity Fund	
	Note	2019	2018	2019	2018
			(Rupees	in '000)	
Return on plan assets, excluding amounts					1
included in interest expense / (income)		-	-	8,676	(6,465)
(Gain) / loss from change in financial					
assumptions		(10,746)	5,142	-	-
		(10,746)	5,142	8,676	(6,465)
		(44,781)	9,968	4,987	(6,963)

35.1.8 Principal actuarial assumptions used in the actuarial valuation:

Financial assumptions				
Discount rate	14.25%	9.00%	14.25%	9.00%
Expected per annum rate of return on plan assets	14.25%	9.00%	14.25%	9.00%
Expected per annum rate of increase in salaries - long term	12.25%	7.00%	12.25%	7.00%
Demographic assumptions				
	Adjusted	Adjusted	Adjusted	Adjusted
	SLIC	SLIC	SLIC	SLIC
Expected mortality rate	2001-2005	2001-2005	2001-2005	2001-2005
Expected withdrawal rate	Low	Low	Low	Low

As at June 30, 2019
Pension Fund Gratuity Fund
------ (Rupees in '000) ------

35.1.9 Analysis of present value of defined benefit obligation:

Vested benefits Non-vested benefits	75,776 1,256	13,311 -
	77,032	13,311

35.1.10 Plan assets comprise of the following:

		Pensio	n Fund			Gratuit	ty Fund	
	201	19	2018		2019)	2018	
	Rupees in '000	%	Rupees in '000	%	Rupees in '000	%	Rupees in '000	%
Equity instruments Debt instruments Defence Savings	5,042	7.36	5,024	6.63%	3,705	15.43	3,455	13.69
Certificates	_	_	17,232	22.73	_	_	14,360	56.90
Treasury Bills Pakistan Investment	-	-	36,468	48.09	-	-	6,889	27.30
Bonds	_	-	6,238	8.23	-	-	_	-
Money Market Fund JS Hybrid Fund Certificate of	20,059 402	29.29 0.59	10,045	13.25	10,029 602	41.78 2.51		
investment	10,458	15.27	_	_	5,229	21.78	_	_
Musharka Certificate	31,500	46.00	-	-	4,300	17.91	-	-
	62,419	91.14	69,983	92.29	20,160	83.98	21,249	84.20
Cash and cash								
equivalents	1,024	1.50	821	1.08	140	0.58	532	2.11
	68,485		75,828		24,005		25,236	



Notes to the Consolidated Financial Statements

For the Year Ended June 30, 2019

35.1.11 Historical information of staff retirement benefits:

	2019	2018	2017 (Rupees	2016 in '000)	2015	2014
Gratuity Fund Present value of defined benefit obligation Fair value of plan assets	13,311 (17,431)	15,800 (25,236)	15,754 (12,554)	13,396 (12,089)	15,294 (10,028)	16,392 (9,350)
(Deficit) / surplus	(4,120)	(9,436)	3,200	1,307	5,266	7,042
Pension Fund Present value of defined benefit obligation Fair value of plan assets	77,031 (93,399)	108,913 (75,828)	102,914 (96,825)	99,680 (94,229)	97,531 (91,355)	93,748 (84,098)
(Deficit) / surplus	(16,368)	33,085	6,089	5,451	6,176	9,650

35.1.12 The amount of the defined benefit obligation after changes in the weighted principal assumptions is as follows:

	As at Ju	As at June 30, 2019		
	ion Fund	Gratuity Fund		
	(Rupe	es in '000)		
Discount rate + 1%	72,526	12,635		
Discount rate - 1%	83,128	14,057		
Long term salaries increase +1%	78,112	14,089		
Long term salaries increase -1%	76,887	12,596		
Withdrawal rates +10%	77,473	13,332		
Withdrawal rates -10%	77,488	13,289		

35.1.13 The above sensitivity analysis are based on a change in an assumption while holding all other assumptions constant. In practice, this is unlikely to occur and changes in some of the assumptions may be correlated. When calculating the sensitivity of the defined benefit obligation to significant actuarial assumptions the same method (present value of the defined benefit obligation calculated with the projected unit credit method at the end of the reporting period) has been applied when calculating the liability recognised within the statement of the consolidated financial position.

35.2 **Provident Fund**

The following information is based upon the latest un-audited financial statements of the provident fund as at the reporting date:

	2019 Unaudited	2018 Audited
	(Rupee	es in '000)
Size of the fund - total assets	32,424	32,962
Fair value of investments	32,331	32,917
Cost of investments	30,294	29,992
Percentage of investments	99.71%	99.86%

			2019	201	8
35.2.1	The break-up of fair value of investments is as follows:	Rupees in '000	%	Rupees in '000	%
	Bank deposits Government securities Mutual funds Certificate of Investment Musharka Certificates	1,800 - 12,874 4,157 13,500	5.57 - 39.82 12.86 41.76	3,130 23,703 6,084 -	9.51 72.01 18.48 -
		32,331	100.00	32,917	100.00

35.2.2 The investments out of the Provident Fund have been made in accordance with the provisions of Section 218 of the Act and the rules formulated for the purpose.



Notes to the Consolidated Financial Statements

For the Year Ended June 30, 2019

36. TRANSACTIONS WITH RELATED PARTIES

- 36.1 The related parties include the staff retirement benefit / contribution plans, associated companies / other related parties, Directors and other Key Management Personnel. All major transactions with related parties are entered into at agreed terms duly approved by the Board of Directors of the Group.
- **36.2** Details of transactions with related parties during the year, other than those which have been disclosed elsewhere in these consolidated financial statements, are as follows:

Transactions with related parties

		2019	2018
Nature of relationship	Nature of transactions	(Rupe	es in '000)
Former Holding Company H.A.K.S Trading (Private) Limited	Dividend	12,627	16,836
Staff Retirement Benefit / Contribution Plans			
Burshane LPG (Pakistan) Limited: Pension Fund Provident Fund	Benefits paid Company's contribution for the year	8,735 2,771	7,468 2,913
Associated Companies / Other Related Parties			
ALSAA & AAK Commodities (Private) Limited	Advances given for expenses Advances recovered	92 -	326 326
Balances with related parties			
Former Holding Company H.A.K.S. Trading (Private) Limited	Dividend payable	63,135	50,508
Staff Retirement Benefit / Contribution Plans			
Burshane LPG (Pakistan) Limited: Gratuity Fund Pension Fund	Receivable from Staff Gratuity Fund Receivable / payable to Staff Pension Fund	4,120 16,367	9,422 33,085
Provident Fund	Receivable from Staff Provident Fund	315	766
Associated Companies / Other Related Parties			
Burshane Petroleum (Private) Limited (Formerly Darian International (Private) Limited)	Receivable against use of name "Burshane" Receivable against expenses	9,000 500	9,000 -
ALSAA & AAK Commodities (Private) Limited	Receivable against expenses	105	13
Key management personnel			
Managerial remuneration Bonus Retirement benefits Utilities Travelling and conveyance Medical		61,381 4,945 2,078 30 417 1,134	56,364 4,925 2,864 30 201 635
		69,985	65,019



Notes to the Consolidated Financial Statements

For the Year Ended June 30, 2019

36.3. Following are the related parties with whom the Group had entered into transactions or has arrangement / agreement in place:

	Name		Basis of relationship		% of shareholding	in the Company
	ALSAA	& AAK Commodities				
	•	te) Limited	Common directorship		Nil	
		o International Thatta				
		Power (Private) Limited Common directorship			Nil	
		ne Petroleum (Private)				
		ed (Formerly Darian national (Private) Limited)	Common directorship		Nil	
		ne LPG (Pakistan) Limited:	Common directorship		INIL	
		ity Fund	Staff Retirement Benefit Plan		Nil	
		on Fund	Staff Retirement Contribution Plan		Nil	
		dent Fund	Staff Retirement Benefit Plan		Nil	
				Note	2019	2018
			-		(Rupees	in '000)
37.	CASH	GENERATED FROM OPERATION	15			
	Profit I	before taxation			65,089	53,749
	Adjust	ments				
	Depre	ciation		6.1.2	43,012	30,219
	Amort	isation		7.6	65,061	59,941
	Provisi	ion for retirement and other ser	vice benefits		6,903	8,372
		ce costs		31	4,892	29,976
		n disposal of operating assets			(3,688)	- ()
		on saving accounts		29	(6,806)	(3,350)
		ty for cylinder and regulator dep	oosits written back	29	(22,231)	(21,585)
	Others	ng capital changes		37.1	(4,095) (7,794)	(42,843)
	VVOI KII	ig capital changes		37.1	140,325	114,479
	37.1	Working capital changes			140,020	114,477
		Decrease / (increase) in curre	nt accate.			
		Decrease / (merease) in earre	11 433013.			
		Stores and spares - net			191	3,194
		Stock-in-trade			19,919	(44,586)
		Trade debts			(5,768)	(12,653)
		Loans and advances			61,099	(45,505)
		Deposits, prepayments and ot	her receivables		(27,054)	5,512
		(Increase) / decrease in curre	nt liabilities:		48,387	(94,038)
		Trade and other payables			(56,181)	51,195
					(7,794)	(42,843)



Notes to the Consolidated Financial Statements

For the Year Ended June 30, 2019

38. FINANCIAL ASSETS AND FINANCIAL LIABILITIES BY CATEGORY

			2019	2018
38.1	Financial assets as at the reporting date - at amortised cost		(Rupees	s in '000)
	Long-term loans	8	1,985	2,89
	Long-term deposits		122,761	100,83
	Trade debts	12	23,422	17,6
	Deposits and other receivables	14	84,185	43,2
	Cash and bank balances	15	175,069	112,1
			407,422	276,8
38.2	Financial liabilities as at the reporting date - at amortised cost			
	Long-term loan including current maturity of long-term loan	18	254,439	254,4
	Liabilities under finance lease including current maturity of finance lease	19	3,744	3,9
	Cylinder and regulator deposits		386,402	374,1
	Trade and other payables	20	91,492	1526
	Loan from a subsidiary company		66,181	53,6
	Loan nom a substituary company			
	Accrued mark-up on long-term loan		60,295	60,2

39. FINANCIAL RISK MANAGEMENT

39.1 Financial risk factors

The Group's activities expose it to a variety of financial risks: market risk (including currency risk, interest rate risk and other price risk), credit risk and liquidity risk. The Group's overall risk management programme focuses on having cost effective funding as well as to manage financial risk to minimize earnings volatility and provide maximum return to share holders. Risk management is carried out by the Group's finance and treasury department under policies approved by the Board of Directors.

(a) Market risk

(i) Currency risk

Currency risk is the risk that the fair value or future cash flows of a financial instrument will fluctuate because of changes in foreign exchange rates. The Group's exposure to the risk of changes in foreign exchange rates relates primarily to the Group's operating activities. It mainly arises when receivables and payables exist due to transactions in foreign currency.

As majority of the Group's financial assets and liabilities are denominated in Pakistani Rupees, therefore, the Group, at present, is not materially exposed to foreign currency risk.

(ii) Interest rate risk

Interest rate risk is the risk that the fair value or future cash flows of a financial instrument will fluctuate because of changes in market interest rates. The Group is primarily exposed to interest rate risk arising from long-term loan from bank and bank deposits. Borrowing at variable rate exposes the Group to cash flow interest rate risk. The Group's manages its interest rate risk by placing its excess funds in saving accounts in banks.

The management of the Company estimates that 1% increase in the market interest rate, with all other factors remaining constant, would decrease the Group's profit before tax by Rs. 2.582 (2018: Rs. 2.584 million) and a 1% decrease would result in increase in the Group's profit before tax by the same amount. However, in practice, the actual result may differ from the sensitivity analysis.



Notes to the Consolidated Financial Statements

For the Year Ended June 30, 2019

Other price risk

Other price risk is the risk that the fair value or future cash flows of a financial instrument will fluctuate because of changes in market prices (other than those arising from currency risk or interest rate risk), whether those changes are caused by factors specific to the individual financial instrument or its issuer, or factors affecting all similar financial instruments traded in the market. The Group is not materially exposed to other price risk as at June 30, 2019.

(b) **Credit risk**

Credit risk represents the risk of financial loss being caused if counter party fails to discharge an obligation. The Group attempts to control credit risk by monitoring credit exposures, limiting transactions with specific counter parties and continually assessing the creditworthiness of counter parties.

Credit risk of the Group arises from deposits with banks and financial institutions, trade debts, loans, deposits and other receivables. The credit risk on liquid funds is limited because the counter parties are banks with reasonably high credit ratings. The maximum exposure to credit risk is presented in the below table.

The Group monitors the credit quality of its financial assets with reference to historical performance of such assets and available external credit ratings. All the below financial assets are carried at amortised cost (note 2.4) and the maximum exposure to credit risk at the reporting date is as follows:

	2019	2018
	(Rupe	es in '000)
Long-term loans Long-term deposits Trade debts Deposits and other receivables Bank balances	1,985 122,761 23,422 84,185 174,893	2,896 100,839 17,654 43,260 112,010
	407.246	276.659

For trade debts, the credit risk exposure is net of allowance for expected credit losses as disclosed in note 12.

Long-term loans represent loans given to employees which are secured against the letter of guarantee and promissory notes or their respective provident fund balances as disclosed in note 9 and therefore, management expects no credit losses.

Due to the nature of bank balances and deposits and high credit ratings of banks and counter parties involved, the expected credit losses in relation to these assets are low and are therefore, not recognised.

The credit quality of Group's bank balances can be assessed with reference to external credit ratings as follows:

	Rating agency		Rating			
Name		Shor	Short term		Long term	
		2019	2018	2019	2018	
Bank Alfalah Limited	PACRA	A1+	A1+	AA+	ДД+	
Habib Bank Limited	JCR-VIS	A1+	A1+	AAA	AAA	
MCB Bank Limited	PACRA	A1+	A1+	AAA	AAA	
National Bank of Pakistan	PACRA	A1+	A1+	AAA	ААА	
Standard Chartered Bank						
(Pakistan) Limited	PACRA	A1+	A1+	AAA	AAA	
JS Bank Limited	PACRA	A1+	A1+	AA-	AA	
Faysal Bank Limited	PACRA	A1+	A1+	AA	AA	
Meezan Bank Limited	JCR-VIS	A1+	A1+	AA+	AA+	
United Bank Limited	JCR-VIS	A1+	A1+	AAA	ДДД	
Sindh Bank Limited	JCR-VIS	A1+	A1+	Α	ДДД	
Summit Bank Limited	JCR-VIS	A1+	A1	A+	Α-	



Notes to the Consolidated Financial Statements

For the Year Ended June 30, 2019

(c) Liquidity risk

Liquidity risk represents the risk that the Group will encounter difficulties in meeting obligations associated with financial liabilities.

The Group's liquidity risk management implies maintaining sufficient cash and also involves projecting cash flows and considering the level of liquid assets necessary to meet these. As of the reporting date, the Group's current liabilities exceed its current assets by Rs. 35.534 million (2018: Rs. 148.055 million), which is mainly due to classification of the long-term loan to current liabilities (note 19). However, the Group based on its future plans is confident that it will have sufficient cash flows to meet its financial obligations in the foreseeable future.

The table below analyses the Group's financial liabilities into relevant maturity groupings based on the remaining period at the reporting date to the contractual maturity dates.

		2019			2018	
	Maturity upto one year	Maturity after one year	Total (Rupee	Maturity upto one year es in '000)	Maturity after one year	Total
Financial liabilities						
Long-term loan including current						
maturity of long term loan	254,439	-	254,439	254,439	-	254,439
Liabilities under finance lease	1,567	2,177	3,744	3,002	938	3,940
Cylinder and regulator deposits	-	386,402	386,402	-	374,145	374,145
Trade and other payables	91,492	-	91,492	152,648	-	152,648
Unclaimed dividend	66,181	-	66,181	53,676	-	53,676
Accrued mark-up on						
long term loan	60,295	-	60,295	60,295	-	60,295
	473,974	388,579	862,553	524,060	375,083	899,143

39.2 Fair value

Fair value is the amount for which an asset could be exchanged, or a liability can be settled, between knowledgeable willing parties in an arm's length transaction. As of the reporting date, Group's all assets and liabilities are carried at amortised cost except for those mentioned below:

The Group's freehold land and leasehold land are stated at revalued amounts, being the fair value at the date of revaluation, less any subsequent impairment losses, if any. The fair value measurement of the Group's free hold land and lease hold land as at June 15, 2015 was carried out by M/s. Consultancy Support and Services and Harvestor Services (Private) Limited, respectively (note 6.1.4).

The valuation techniques and inputs used to develop fair value measurement of aforementioned assets are as follows:

Level 1: Quoted prices in active markets for identical assets or liabilities;

Level 2: Those involving inputs other than quoted prices included in Level 1 that are observable for the asset or liability, either directly (as prices) or indirectly (derived from prices); and

Level 3: Those whose inputs for the asset or liability that are not based on observable market date (unobservable inputs).

There were no transfers between level 1, 2 or 3 of the fair value hierarchy during the year.



Notes to the Consolidated Financial Statements

For the Year Ended June 30, 2019

Details of fair value hierarchy and information relating to fair value of the Group's freehold land and leasehold land are as follows:

		Fair v	alue measuremen	t using
June 30, 2019: Assets measured at fair value	Total 	Quoted price in active markets (level 1)	Significant observable inputs (level 2) s in '000)	
Property, plant and equipment				
Freehold land	15,000	-	15,000	-
Leasehold land	509,138	-	509,138	-
	524,138	-	524,138	-
June 30, 2018:				
Assets measured at fair value				
Property, plant and equipment				
Freehold land	15,000	-	15,000	-
Leasehold land	509,138	-	509,138	-
	524,138	-	524,138	-

39.3 Capital risk management

The Group finances its operations through equity, borrowings and management of working capital with a view of maintaining an appropriate mix between various sources of finance to minimize risk. The primary objective of the Group's capital management is to ensure that it maintains healthy capital ratios in order to support its business, sustain future development of the business and maximize shareholders value. The Group monitors capital using a debt equity ratio as follows:

	Note	2019	2018
		(Rupe	es in '000)
Liabilities under finance lease Cylinder and regulator deposits Current maturity of long-term loan Trade and other payables Unclaimed dividends Accrued mark up on long-term loan	19 21 18 22 23	3,744 386,402 254,439 91,492 66,181 60,295	3,940 374,145 254,439 179,524 53,676 60,295
Total debt Cash and bank balances	15	862,553 (175,069)	926,019 (112,179)
Net debt		687,484	813,840
Share capital Revenue reserves Capital reserves Actuarial gain / (loss) on remeasurement of retirement and other service benefits Revenuation surplus on property, plant and equipment	16 17 17 17	224,888 150,770 153,458 16,081 274,765	224,888 143,965 153,458 (24,219) 274,765
Total equity		819,962	772,857
Capital		1,507,446	1,586,697
Gearing ratio		45.61%	51.29%



Notes to the Consolidated Financial Statements

For the Year Ended June 30, 2019

40. NON-ADJUSTING EVENT AFTER THE REPORTING DATE

- Subsequent to the year end, the Board of Directors of the Holding Company in their meeting held on 20 September, 2019 have proposed a final cash dividend of Re. 1 per share (2018: Re. 0.75) per share.
- 40.2 Under section 5A of the Income Tax Ordinance, 2001 (the Ordinance), every public company is obliged to pay tax at the rate 5% on its accounting profit before tax if it derives profit for a tax year but, does not distribute atleast 20% of its after tax profits within six months of the end of the tax year, through cash.

Based on the above fact, the Board of Directors of the Holding Company has approved / paid final cash dividend amounting to Rs. 22.488 million for the financial and tax year 2019 which exceeds the prescribed minimum dividend requirement as referred above. Accordingly, no further tax provision has been recorded under section 5A of the

CORRESPONDING FIGURES 41.

Certain corresponding figures have been reclassified for better presentation, however, there are no material reclassifications to report.

			2019 (Quantity	2018 in metric ton)
42.	CAPACITY		(Rupe	es in '000)
	Installed annual filling capacity		37,500	37,500
	Actual utilization	42.1	38,385	42,502

42.1 This does not include storage and filling capacity of hospitality locations. The variations are due to change in market demand and high refilling of the storage tanks.

43.	NUMBER OF EMPLOYEES	As at and for the year ended June 30, 2019	As at and for the year ended June 30, 2018
	Total number of employees		
	As at the reporting date	83	55
	Average number of employees during the year	83	52

44. **GENERAL**

These consolidated financial statements have been rounded to the nearest thousand rupee, unless otherwise stated. 44.1

DATE OF AUTHORISATION FOR ISSUE 45.

These consolidated financial statements were authorised for issue on 20 September, 2019 by the Board of Directors of the Company.

Chief Executive Officer	Chief Financial Officer	Director



Attendance at Board & Committees Meetings For the year ended June 30, 2019

Board		Board Audit Committee		Human Resource and Remuneration Committee				
Member	Meeting	Attendence	Member	Meeting	Attendence	Member	Meeting	Attendence
•	6	5				•	1	1
*	6	4	*	4	4			
*	6	5	*	4	4	•	1	1
*	6	6	*	4	4	*	1	1
*	6	6						
*	6	-						
•	6	5						
•	6	3						
•	5	-						
	Member	Member Meeting ♦ 6 ♦ 6 ♦ 6 ♦ 6 ♦ 6 ♦ 6 ♦ 6 ♦ 6	Member Meeting Attendence ♦ 6 5 ♦ 6 4 ♦ 6 5 ♦ 6 6 ♦ 6 - ♦ 6 5 ♦ 6 3	Member Meeting Attendence Member ♦ 6 5 ♦ 6 4 ♦ ♦ 6 5 ♦ ♦ 6 6 ♦ ♦ 6 - ♦ ♦ 6 5 ♦ ♦ 6 3 ♦	Member Meeting Attendence Member Meeting ♦ 6 5 ♦ 4 ♦ 6 4 ♦ 4 ♦ 6 5 ♦ 4 ♦ 6 6 ♦ 4 ♦ 6 6 ♦ 4 ♦ 6 5 ♦ ♦ ♦ 6 5 ♦ ♦ ♦ 6 3 ♦ ♦	Member Meeting Attendence Member Meeting Attendence ♦ 6 5 4 4 4 ♦ 6 5 ♦ 4 4 ♦ 6 6 ♦ 4 4 ♦ 6 6 ♦ 4 4 ♦ 6 - ♦ 6 5 ♦ 6 3 ♦ ♦ ♦	Member Meeting Attendence Member Meeting Attendence Member ♦ 6 5 ♦ 4 4 ♦ ♦ 6 5 ♦ 4 4 ♦ ♦ 6 6 ♦ 4 4 ♦ ♦ 6 6 ♦ 4 4 ♦ ♦ 6 - ♦ 6 5 ♦	Member Meeting Attendence Member Meeting Attendence Member Meeting ♦ 6 5 ♦ 1 ♦ 6 4 ♦ 4 4 ♦ 1 ♦ 6 5 ♦ 4 4 ♦ 1 ♦ 6 6 ♦ 4 4 ♦ 1 ♦ 6 6 - - - - - ♦ 6 5 -

Pattern of Shareholding For the year ended June 30, 2019

No. Shareholders	Having Sh	Having Shares		Percentage
	From	То		
589	1	100	11975	0.0529
289	101	500	109135	0.4820
177	501	1000	164945	0.7286
252	1001	5000	653307	2.8856
46	5001	10000	351381	1.5520
18	10001	15000	232000	1.0247
3	15001	20000	52822	0.2333
3	20001	25000	61552	0.2719
3	25001	30000	84236	0.3721
1	30001	35000	33500	0.1480
1	45001	50000	48702	0.2151
1	50001	55000	52000	0.2297
1	60001	65000	61000	0.2694
1	65001	70000	70000	0.3092
2	70001	75000	146058	0.6451
1	140001	145000	140248	0.6195
1	380001	385000	380569	1.6810
1	1335001	1340000	1336033	5.9012
1	1815001	1820000	1816238	8.0222
1	16830001	16835000	16683189	74.19t
1392	Company	Total	22488890	100.0000

Pattern of Shareholding penDoors.Pk For the year ended June 30, 2019

Categories of Shareholders	Number of Folio	Balance Share	Percentag
ASSOCIATED COMPANIES			
. H.A.K.S. TRADING (PVT.) LIMITED	2	16,684,629	74.19%
NIT & ICP			
. NATIONAL BANK OF PAKISTAN, TRUSTEE DEPARTMENT	1	9,489	0.04
BANKS, DFI & NBFI			
. NATIONAL BANK OF PAKISTAN	2	1,817,099	8.03
. THE BANK OF PUNJAB, TREASURY DIVISION.	1	70,000	0.31
MODARABAS & MUTUAL FUNDS			
. CDC - TRUSTEE NATIONAL INVESTMENT (UNIT) TRUST	1	1,336,033	5.90
GENERAL PUBLIC			
. LOCAL	1346	2,281,696	10.08
. FORGEIN	29	46,536	0.21
OTHERS	10	243,408	1.08
Company Total	1392	22,488,890	100.00
Shareholders holding five percent or more voting rights			
HAIZO TRADINIO (DVT.) I IMITER	2	1/ /0/ /00	7/ 10
H.A.K.S. TRADING (PVT.) LIMITED	2	16,684,629	74.19
NATIONAL BANK OF PAKISTAN	3	1,826,588	8.12
CDC - TRUSTEE NATIONAL INVESTMENT (UNIT) TRUST	1	1,336,033	5.94

Founidaded Mandate W. Open Doors. Pk

10:		Date:
Subject:	Bank account details for payment of Dividend through elec	tronic mode
Dear Sir,		
being a/t	ssrs., the shareholder(s) of Burshane LPG (Pakistan) Limited [the s declared by it, in my bank account as detailed below:	"Company"], hereby, authorize the Company, to directly credit cash
(i) Sh	areholder's details:	
Name	of the Shareholder	
CDC Pa	articipant ID & Sub-Account No. /CDC IAS	
CNIC/N	NICOP/Passport/NTN No. (please attach copy)	
Contac	t Number (Landline & Cell Nos.)	
Shareh	older's Address	
(ii) Sh	nareholder's Bank account details:	
Title of	Bank Account	
IBAN (See Note 1 below)	
Bank's	Name	
Branch	n Name & Code No	
Branch	n Address	
	rs in future.	shall keep the Company, informed in case of any changes in the said
-	e of Shareholder Iffix company stamp in case of corporate entity)	

Notes:

- 1. Please provide complete IBAN, after checking with your concerned branch to enable electronic credit directly into your bank account.
- 2. This letter must be sent to shareholder's participant/CDC Investor Account Services which maintains his/her CDC account for incorporation of bank account details for direct credit of cash dividend declared by the Company from time to time.

Form of Proxy

The Company Secretary

Burshane LPG (Pakistan) Limited Suite No. 101, First Floor Horizon Vista Plot# Commercial -10, Block -04, Scheme # 05 Clifton, Karachi. 75600 I / We ______ of _____ being a member of Burshane LPG (Pakistan) Limited and holder of ordinary shares as per Share Register Folio No.______ and / or CDC Participant I.D. No ______ and Sub Account hereby appoint Mr./Mrs./Miss _____of_____of______or falling him ______of as my proxy to attend and act for me, and on my behalf, at the **Annual General Meeting** of the Company to be held on Saturday, October 26, 2019, at 11:00 a.m. at Marvi Hall, Hotel Mehran, Main Shahrah-e-Faisal Karachi and any adjournment thereof. Dated this ______ day of ______, 2019. (Specimen Signature of Proxy) Revenue Stamp Folio No. ___ Rs. 5/-Participant I.D. No. Sub Account No. ____ C.N.I.C./ Passport Number. (Signature of Share Holder) Participant I.D. No. _____ Sub Account No. _____ C.N.I.C./ Passport Number. _____ (Signature of Witness 1) (Signature of Witness 2) C.N.I.C./ Passport Number. _____ C.N.I.C./ Passport Number. ____ Address. ___ Address. ___



براکسی فارم کپنی سیکریژی، برشین ایل پی جی (پاکستان) لمییٹڈ کمرہ نمبر کرمشل 10، ہورین وسٹا، پلاٹ نمبر کمرشل 10، بلاک 14سکیم 5 کلفٹن، کراچی 75600

	اور /یاسی ڈی سی یار کی	اور /یاسی ڈی سی پارٹی سپنٹ آئی ڈی نمبراور سب ا کاؤ	
رعمومی شیئرز	عمومی شیئر زکی تحویل رکھتا ہوں۔		
		ً میں ہونے والے سالا نہا جلاس میں اپنی/ہماری غیرموجود	دگی میں شرکت اور ووٹ دینے کے
ییا پنا/ہمارا پراکسی مقرر کرتا/ کرتی ہوں۔	-0		
رخ،2019	2010		
2019()/	2019		
(110.4 . 0.45		(پراکسی کے دستخط کانمونہ)	
5روپے والا ريو نيوا شامپ		فوليونمبر	
		يار ٹی سپینٹ آئی ڈی نمبر	
		سب ا کاؤنٹ نمبر	
		سی این آئی سی / پاسپورٹ نمبر	
بر ہولڈر کے و شخط			
ر المواقع المساورية			
ر ٹی سیپنٹ آئی ڈی نمبر			
باكاۇنٹ نمبر			
) این آئی سی/ پاسپدورٹ نمبر			
واہ نمبر 1 کے دستخط		گواہ نمبر 2 کے دستخط	
·/		نام:	
این آئیسی/پاسپورٹ نمبر		سی این آئی سی / پاسپورٹ نمبر	
ا این آئی سی / پاسپورٹ نمبر		سى اين آئى سى/پاسپورٹ نمبر	

www.jamapunji.pk





Be aware, Be alert, Be safe

Learn about investing at www.jamapunji.pk

Key features:

- Licensed Entities Verification
- a Scam meter*
- Jamapunji games*
- Tax credit calculator*
- Company Verification
- Insurance & Investment Checklist
- 77? FAQs Answered

- Stock trading simulator (based on live feed from KSE)
- Knowledge center
- Risk profiler*
- Financial calculator
- Subscription to Alerts (event notifications, corporate and regulatory actions)
- Jamapunji application for mobile device
- Online Quizzes



@jamapunji_pk



*Mobile apps are also available for download for android and ios devices



Suite 101, 1st Floor, Horizon Vista, Plot No. Commercial - 10, Block-4 Scheme No. 5, Clifton, Karachi - 75600 Tel: + 92 21 35878356, 35309870 & 73 UAN: +92 21 111 111 BPL (275) Fax: +92 21 3587 8353

www.burshane.com